State of Vermont Million Dollar Technology Project Report

JANUARY 20, 2016



Vermont Enterprise Project Management Office DEPARTMENT OF INFORMATION AND INNOVATION

Table of Contents

About this Report Million Dollar Project Summary Metrics Abbreviated Million Dollar Project Report Key Agency of Administration Reports AOA Worker's Comp & Liability System Abbreviated Report DFM ERF Expansion Detailed Report DII VolP Implementation DII VolP Implementation DII VolP Implementation Detailed Report DII VolP Implementation Detailed Report DII VolP Implementation Detailed Report Abbreviated Report Abbreviated Report Agency of Education Reports AOE VADR (Longitudinal Data System (SLDS)) AOE VADR (Longitudinal Data System (SLDS)) AOE VADR (Longitudinal Data System Modernization Project Agency of Human Services Reports ABS HIE - Blueprint Clinical Registry Abbreviated Report ABS HIE - WITL Development Abbreviated Report AHS HIE - WITL Development Abbreviated Report ABS Integrated Eligibility (IE) Detailed Report Abbreviated Report Abbreviated Report Abbreviated Report DII DUR/ DBVI Case Management System Abbreviated Report DCF Fuel Payment Re-Structuring DOC Inmate Healthcare Services Project Abbreviated Report DVHA MMIS - Care Management Detailed Report DOC Inmate Healthcare Services Project Abbreviated Report DVHA MMIS - Care Management Detailed Report DVHA MMIS - Care Management Detailed Report DVHA MMIS - Care Management Detailed Report Abbreviated Report DVHA More Infant Children (WIC) System Abbreviated Report Abbreviated Report Abbreviated Report DVH Starlims Lab Info System (PMNS) Abbreviated Report Abbreviated Report DVH Vordentialing Issuing Services Replacement Abbreviated Report Abbrev			Page
Abbreviated Million Dollar Project Report Key Agency of Administration Reports ADA Worker's Comp & Liability System Detailed Report DIV OIP Implementation Dit VolP Implementation LiB Vermont Automated Library System Abbreviated Report Abbreviated Report LiB Vermont Automated Library System Abbreviated Report Acgency of Education Reports AOE VADR (Longitudinal Data System (SLDS)) AOE Vermont Child Nutrition System Modernization Project Agency of Human Services Reports ABS HIE - Blueprint Clinical Registry Abbreviated Report ABS HIE - VITL Development Abbreviated Report ABS HIE - VITL Development Abbreviated Report ABDreviated Report BOLL DVR/ DBVI Case Management System ABDreviated Report DOE Fuel Payment Re-Structuring ABDreviated Report DOE Immate Healthcare Services Project ABDREVIATED A	About this Report		3
Agency of Administration Reports A OA Worker's Comp & Liability System Detailed Report Dill VolP Implementation LiB Vermont Automated Library System Abbreviated Report LiB Vermont Automated Library System Abbreviated Report TAX ITS Solution Detailed Report Agency of Education Reports AOE VADR (Longitudinal Data System (SLDS)) AOE VADR (Longitudinal Data System Modernization Project AGE Vermont Child Nutrition System Modernization Project AGE Vermont Child Registry ABbreviated Report ABS HIE - Blueprint Clinical Registry ABS HIE - Blueprint Clinical Registry ABS HIE - VITL Development ABS Integrated Eligibility (IE) Detailed Report ABD Vermont Health Connect (VHC) Abbreviated Report ABD Vermont Health Connect (VHC) ABDreviated Report ABD DOE Imate Healthcare Services Project DOE ABD Vermont State Hospital Electronic Health Record (EHR) DOE Immate Healthcare Services Project ABDreviated Report DOE ABDROW MMIS - Care Management DOE Limited Report DOE ABDROW MMIS - Care Management DOE ABDROW AND SHAPP OF MANAGEM ABDROW ABDROW ALL ABDROW ALL ABDROW ABDROW ALL ABDROW ABDROW ALL ABDROW ALL ABDROW ALL ABDROW ABDROW ALL ABDROW AL			4
 AOA Worker's Comp & Liability System DFM ERP Expansion Detailed Report 10 DII VolP Implementation LIB Vermont Automated Library System Abbreviated Report TAX ITS Solution Detailed Report Agency of Education Reports AOE VADR (Longitudinal Data System (SLDS)) Detailed Report AOE Vermont Child Nutrition System Modernization Project Agency of Human Services Reports AAIS HIE - Blueprint Clinical Registry Abbreviated Report AHS HIE - VITL Development Abbreviated Report AHS Integrated Eligibility (IE) Detailed Report AB Syrmont Health Connect (VHC) Abbreviated Report DAIL DVR/ DBVI Case Management System Abbreviated Report DCF Fuel Payment Re-Structuring DOE Inmate Healthcare Services Project DVHA MMIS - Care Management Detailed Report DOE Inmate Healthcare Services Project DVHA MMIS - Core Management DOTHA MMIS - Core Management Detailed Report DVHA MMIS - Core Management Detailed Report DVHA Starlims Lab Info System (Deployment and Automation) DVHA Starlims Lab Info System (Deployment and Automation) VDH Women Infant Children (WIC) System Replacement/EBT Implementation Agency of Natural Resources Report AND Petailed Report Abbreviated Report Abbreviated Report Abbreviated Report Abbreviated Report Abbreviated Report ADVIA Starlims Lab Info System (Deployment and Automation) ADVIA Starlims Lab Info System (New York Starling Automation) ADVIA Starlims Lab Info System (New York Starling Automation)			
 ■ DFM ERP Expansion ■ DII VolP Implementation ■ Dil VolP Implementation ■ LIB Vermont Automated Library System ■ Abbreviated Report ■ TAX ITS Solution ■ AGE VADR (Longitudinal Data System (SLDS)) ■ AOE VADR (Longitudinal Data System Modernization Project ■ AOE Vermont Child Nutrition System Modernization Project ■ AGE VADR (Longitudinal Registry ■ ABHE - Blueprint Clinical Registry ■ ABHS HIE - Blueprint Clinical Registry ■ ABHS HIE - VITL Development ■ ABHS Integrated Eligibility (IE) ■ AHS Integrated Eligibility (IE) ■ AHS Vermont Health Connect (VHC) ■ ABHS Vermont Health Connect (VHC) ■ ADIL DVR/ DBVI Case Management System ■ DOE Inmate Healthcare Services Project ■ DOE Inmate Healthcare Services Project ■ DOE Inmate Healthcare Services Project ■ DVHA MMIS - Core Management ■ DVHA MMIS - Core Management ■ DVHA MMIS - Core Management ■ Detailed Report ■ DVHA MMIS - Core Management ■ Detailed Report ■ DVHA MMIS - Core Management ■ Detailed Report ■ DVHA MMIS - Apps Mills Changes ICD10 ■ Abbreviated Report ■ DVHA Starlims Lab Info System (Deployment and Automation) ■ VDH Starlims Lab Info System (Deployment and Automation) ■ VDH Starlims Lab Info System (Deployment and Automation) ■ VDH Women Infant Children (WIC) System Replacement/EBT Implementation ■ AND EC Enterprise Content Management System ■ AND EC Enterprise Content Management System ■ AND EC Enterprise Content Management System (Detailed Report Approximation Report Approximation Approximation Report Approximation Approximation Approximation Approximation Approximati			
■ DII VoIP Implementation		-	
■ LIB Vermont Automated Library System	•	-	
■ TAX ITS Solution	•	_	
Agency of Education Reports AOE VADR (Longitudinal Data System (SLDS)) AOE Vermont Child Nutrition System Modernization Project Agency of Human Services Reports ABH HIE - Blueprint Clinical Registry Abbreviated Report ABS HIE - VITL Development Abstreviated Report AHS HIE - VITL Development Abbreviated Report AHS Integrated Eligibility (IE) Detailed Report ABS Usermont Health Connect (VHC) Abbreviated Report DAIL DVR/ DBVI Case Management System Abbreviated Report DOE Fuel Payment Re-Structuring DOE Inmate Healthcare Services Project DOUG Inmate Healthcare Services Project DOYHA MMIS - Care Management DOYHA MMIS - Core Management DOYHA MMIS - Core Management DOYHA MMIS - Core Management DOYHA MMIS - DBM DOYHA Ops MMIS Changes ICD10 VDH Starlims Lab Info System (Deployment and Automation) VDH Starlims Lab Info System (Deployment and Automation) Agency of Natural Resources Report ADD Replacement/EBT Implementation Agency of Natural Resources Report ADT Advanced Transportation Mgmt. System (NH, VT & Abbreviated Report ADT Advanced Transportation Mgmt. System (NH, VT & Abbreviated Report AOT Advanced Transportation Mgmt. System (BPMS) AOT Business Process Management System (BPMS) ADD DMV Credentialing Issuing Services Replacement Abbreviated Report DOMV Credentialing Issuing Services Replacement Abbreviated Report DOMV Credentialing Issuing Services Replacement Abbreviated Report Abbreviated Report DOMY Credentialing Issuing Services Replacement Abbreviated Report Abbreviated Report Abbreviated Report DOMY Credentialing Issuing Services Replacement Abbreviated Report Abbreviated Report Abbreviated Report DOMY Credentialing Issuing Services Replacement Abbreviated Report Abbreviated Report DOMY Credentialing Issuing Services Replacement Abbreviated Report Abbreviated Report Abbreviated Report DOMY Credentialing Issuing Services Replacement Abbreviated Report Abbreviated Report Abbreviated Report DOMY Credentialing Issuing Services Replacement Abbreviated Re		•	_
■ AOE VADR (Longitudinal Data System (SLDS)) ■ AOE Vermont Child Nutrition System Modernization Project Agency of Human Services Reports ■ AHS HIE - Blueprint Clinical Registry ■ AHS HIE - VITL Development ■ AHS HIE - VITL Development ■ AHS Integrated Eligibility (IE) ■ AHS Vermont Health Connect (VHC) ■ AHS Vermont Health Connect (VHC) ■ ABS Vermont Health Connect (VHC) ■ DAIL DVR/ DBVI Case Management System ■ DOEF Fuel Payment Re-Structuring ■ DOEF Fuel Payment Re-Structuring ■ DOE Inmate Healthcare Services Project ■ DVHA MMIS - Care Management ■ DVHA MMIS - Care Management ■ DVHA MMIS - Core Management ■ DVHA MMIS - Core Management ■ DVHA MMIS - PBM ■ DVHA Ops MMIS changes ICD10 ■ DVHA Ops MMIS changes ICD10 ■ VDH Starlims Lab Info System (Deployment and Automation) ■ VDH Women Infant Children (WIC) System Replacement/EBT Implementation Agency of Natural Resources Report ■ ANR DEC Enterprise Content Management System A ADT Advanced Transportation Report ■ AOT Advanced Transportation Mgmt. System (NH, VT & ME) / 511 Phone System/CARS ■ AOT Business Process Management System (BPMS) ■ ADT VITANS Crash Reporting Tool ■ DMIV Cashiering System Replacement ■ DMIV Cashiering System Replacement Abbreviated Report 105 ■ DMIV Credentialing Issuing Services Replacement Abbreviated Report 106		Detailed Report	
■ AOE Vermont Child Nutrition System Modernization Project Agency of Human Services Reports ■ AHS HIE - Blueprint Clinical Registry ■ AHS HIE - VITL Development ■ AHS Integrated Eligibility (IE) ■ AHS Integrated Eligibility (IE) ■ AHS Integrated Eligibility (IE) ■ Detailed Report ■ AHS Integrated Eligibility (IE) ■ Datailed Report ■ DAIL DVR/ DBVI Case Management System ■ DOEF Fuel Payment Re-Structuring ■ DOE Inmate Health Connect (VHC) ■ DOC Inmate Healthcare Services Project ■ DVHA MMIS - Care Management ■ DVHA MMIS - Care Management ■ DVHA MMIS - Core Management ■ DVHA MMIS - Core Management ■ DVHA MMIS - Core Management ■ DVHA Ops MMIS changes ICD10 ■ DVHA Ops MMIS changes ICD10 ■ VDH Starlims Lab Info System (Deployment and Automation) ■ VDH Women Infant Children (WIC) System Replacement/EBT Implementation Agency of Natural Resources Report ■ ANR DEC Enterprise Content Management System Agency of Transportation Report ■ AOT Advanced Transportation Migmt. System (IPMS) ■ AOT Advanced Transportation System (IPMS) ■ AOT Business Process Management System (BPMS) ■ AOT Wordentialing Issuing Services Replacement ■ DMIV Cashiering System Replacement ■ DMIV Cashiering System Replacement ■ DMIV Credentialing Issuing Services Replacement ■ Abbreviated Report ■ DMIV Credentialing Issuing Services Replacement ■ Abbreviated Report ■ DMIV Credentialing Issuing Services Replacement ■ Abbreviated Report ■ DMIV Credentialing Issuing Services Replacement ■ Abbreviated Report ■ Abbreviated Report ■ Abbreviated Report ■ Abbreviat	<u> </u>		33
Project Agency of Human Services Reports Als HIE - Blueprint Clinical Registry Abbreviated Report Als HIE - VITL Development Abbreviated Report Abstract Eligibility (IE) AHS Integrated Eligibility (IE) Detailed Report Abbreviated Report Abbreviated Report Abbreviated Report Abbreviated Report Abbreviated Report Detailed Report Abbreviated Report Detailed Report Detailed Report Abbreviated Report Detailed Report Detailed Report Abbreviated Report Detailed Report Abbreviated Report Detailed Report Abbreviated Report Detailed Report Deta	 AOE VADR (Longitudinal Data System (SLDS)) 	Detailed Report	34
 AHS HIE - Blueprint Clinical Registry Abbreviated Report 45 AHS HIE - VITL Development Abbreviated Report 46 AHS Integrated Eligibility (IE) Detailed Report 46 AHS Vermont Health Connect (VHC) Abbreviated Report DAIL DVR/ DBVI Case Management System Abbreviated Report DCF Fuel Payment Re-Structuring Abbreviated Report DMH Vermont State Hospital Electronic Health Record (EHR) DOC Inmate Healthcare Services Project Abbreviated Report DVHA MMIS - Care Management Detailed Report DVHA MMIS - Core Management Detailed Report DVHA Ops MMIS changes ICD10 Abbreviated Report VDH Starlims Lab Info System (Deployment and Automation) VDH Women Infant Children (WIC) System Replacement/EBT Implementation Agency of Natural Resources Report ANR DEC Enterprise Content Management System APROE Enterprise Content Management System (NH, VT & Abbreviated Report AOT Advanced Transportation Mgmt. System (NH, VT & Abbreviated Report AOT Business Process Management System (BPMS) Abbreviated Report DMV Cashiering System Replacement Abbreviated Report DMV Credentialing Issuing Services Replacement Abbreviated Report Abbreviated Report DMV Credentialing Issuing Services Replacement Abbreviated Report DMV Credentialing Issuing Services Replacement Abbreviated Report DMV Credentialing Issuing Services Replacement 	-	Abbreviated Report	42
 AHS HIE - VITL Development Abbreviated Report A6 AHS Integrated Eligibility (IE) Detailed Report A6 AHS Vermont Health Connect (VHC) Abbreviated Report DAIL DVR/ DBVI Case Management System DCF Fuel Payment Re-Structuring Abbreviated Report DMH Vermont State Hospital Electronic Health Record (EHR) DOC Inmate Healthcare Services Project DVHA MMIS - Care Management DVHA MMIS - Core Management DVHA MMIS - Core Management DVHA MMIS - PBM DVHA Ops MMIS changes ICD10 Abbreviated Report VDH Starlims Lab Info System (Deployment and Automation) VDH Women Infant Children (WIC) System Replacement/EBT Implementation Agency of Natural Resources Report ANR DEC Enterprise Content Management System ANR DEC Enterprise Content Management System (NH, VT & Abbreviated Report AOT Advanced Transportation Mgmt. System (NH, VT & Abbreviated Report AOT Business Process Management System (BPMS) ADT VTrans Crash Reporting Tool Abbreviated Report DMV Cashiering System Replacement Abbreviated Report DMV Credentialing Issuing Services Replacement Abbreviated Report Abbreviated Report DMV Credentialing Issuing Services Replacement Abbreviated Report DMV Credentialing Issuing Services Replacement Abbreviated Report Abbreviated Report Abbreviated Report Abbreviated Report Abbreviated Report Abbreviated Report	Agency of Human Services Reports		43
 AHS Integrated Eligibility (IE) AHS Vermont Health Connect (VHC) Abbreviated Report DAIL DVR/ DBVI Case Management System DCF Fuel Payment Re-Structuring Abbreviated Report DMH Vermont State Hospital Electronic Health Record (EHR) DOC Inmate Healthcare Services Project DVHA MMIS - Care Management Detailed Report DVHA MMIS - Core Management Detailed Report DVHA MMIS - DBM DVHA Ops MMIS changes ICD10 VDH Starlims Lab Info System (Deployment and Automation) VDH Women Infant Children (WIC) System Replacement/EBT Implementation Agency of Natural Resources Report ANR DEC Enterprise Content Management System (NH, VT & Mes)/511 Phone System/CARS AOT Advanced Transportation Mgmt. System (BPMS) Abbreviated Report DMV Credentialing Issuing Services Replacement Abbreviated Report DMV Cred	AHS HIE - Blueprint Clinical Registry	Abbreviated Report	44
■ AHS Vermont Health Connect (VHC) Abbreviated Report 53 ■ DAIL DVR/ DBVI Case Management System Abbreviated Report 54 ■ DCF Fuel Payment Re-Structuring Abbreviated Report 55 ■ DMH Vermont State Hospital Electronic Health Record (EHR) 56 ■ DOC Inmate Healthcare Services Project Abbreviated Report 62 ■ DVHA MMIS - Care Management Detailed Report 63 ■ DVHA MMIS - Core Management Detailed Report 73 ■ DVHA MMIS - PBM Detailed Report 81 ■ DVHA Ops MMIS changes ICD10 Abbreviated Report 91 ■ VDH Starlims Lab Info System (Deployment and Abbreviated Report 92 Automation) Abbreviated Report 93 ■ VDH Women Infant Children (WIC) System Abbreviated Report 94 ■ ANR DEC Enterprise Content Management System Detailed Report 95 Agency of Transportation Report 101 ■ AOT Advanced Transportation Mgmt. System (NH, VT & Abbreviated Report 102 ME)/ 511 Phone System/CARS ■ AOT Business Process Management System (BPMS) Abbreviated Report 103 ■ AOT VTrans Crash Reporting Tool Abbreviated Report 105 ■ DMV Credentialing Issuing Services Replacement Abbreviated Report 105 ■ DMV Credentialing Issuing Services Replacement Abbreviated Report 106	AHS HIE - VITL Development	Abbreviated Report	45
■ DAIL DVR/ DBVI Case Management System DCF Fuel Payment Re-Structuring Abbreviated Report DMH Vermont State Hospital Electronic Health Record (EHR) DOC Inmate Healthcare Services Project Abbreviated Report DOC Inmate Healthcare Services Project DOC Inmate Healthcare Services Report DOC Inmate Healthcare Services Project Abbreviated Report DOC Inmate Healthcare Services Project Abbreviated Report DOC Inmate Healthcare Services Management System DOC Inmate Health Record DOC Inmate Healthcare Services Project DOC Inmate Healthcare Service Project DOC Inmate Healthcare Services Project DOC Inmate Healthcare Services Project Doc Inmate Healthcare Services Replacement Doc Inmate Healthcare Services Project Doc Inmate Health Report Doc Inmate Healthcare Service Project Doc Inmate Health Report Doc Inm	AHS Integrated Eligibility (IE)	Detailed Report	46
■ DCF Fuel Payment Re-Structuring ■ Abbreviated Report ■ DMH Vermont State Hospital Electronic Health Record (EHR) ■ DOC Inmate Healthcare Services Project ■ DVHA MMIS - Care Management ■ Detailed Report ■ DVHA MMIS - Core Management ■ Detailed Report ■ DVHA MMIS - Core Management ■ Detailed Report ■ DVHA MMIS - PBM ■ Detailed Report ■ DVHA Ops MMIS changes ICD10 ■ VDH Starlims Lab Info System (Deployment and Automation) ■ VDH Women Infant Children (WIC) System Replacement/EBT Implementation ■ ARR DEC Enterprise Content Management System ■ ANR DEC Enterprise Content Management System ■ AOT Advanced Transportation Mgmt. System (NH, VT & Abbreviated Report ■ AOT Business Process Management System (BPMS) ■ AOT VTrans Crash Reporting Tool ■ DMV Cashiering System Replacement ■ DMV Credentialing Issuing Services Replacement ■ Abbreviated Report 105 ■ DMV Credentialing Issuing Services Replacement Abbreviated Report 106	AHS Vermont Health Connect (VHC)	Abbreviated Report	53
■ DMH Vermont State Hospital Electronic Health Record (EHR) Detailed Report 56 ■ DOC Inmate Healthcare Services Project Abbreviated Report 62 ■ DVHA MMIS - Care Management Detailed Report 63 ■ DVHA MMIS - Core Management Detailed Report 73 ■ DVHA MMIS - PBM Detailed Report 81 ■ DVHA Ops MMIS changes ICD10 Abbreviated Report 91 ■ VDH Starlims Lab Info System (Deployment and Automation) Abbreviated Report 92 ■ VDH Women Infant Children (WIC) System Replacement/EBT Implementation Abbreviated Report 93 Agency of Natural Resources Report 94 94 ■ ANR DEC Enterprise Content Management System Detailed Report 95 Agency of Transportation Report 101 ADT Advanced Transportation Mgmt. System (NH, VT & Abbreviated Report 102 ■ AOT Business Process Management System (BPMS) Abbreviated Report 103 ■ AOT VTrans Crash Reporting Tool Abbreviated Report 104 ■ DMV Cashiering System Replacement Abbreviated Report 105 ■ DMV Credentialing Issuing Services Replacement Abbreviated Report 106	DAIL DVR/ DBVI Case Management System	Abbreviated Report	54
EHR DOC Inmate Healthcare Services Project	DCF Fuel Payment Re-Structuring	Abbreviated Report	55
 DVHA MMIS - Care Management DVHA MMIS - Core Management DVHA MMIS - PBM DVHA MMIS - PBM DVHA Ops MMIS changes ICD10 VDH Starlims Lab Info System (Deployment and Automation) VDH Women Infant Children (WIC) System Replacement/EBT Implementation Agency of Natural Resources Report ANR DEC Enterprise Content Management System AOT Advanced Transportation Mgmt. System (NH, VT & Abbreviated Report AOT Business Process Management System (BPMS) AOT VTrans Crash Reporting Tool DMV Cashiering System Replacement DMV Credentialing Issuing Services Replacement Abbreviated Report DMV Credentialing Issuing Services Replacement Abbreviated Report 	·	Detailed Report	56
 DVHA MMIS - Core Management DVHA MMIS - PBM DVHA Ops MMIS changes ICD10 VDH Starlims Lab Info System (Deployment and Automation) VDH Women Infant Children (WIC) System Replacement/EBT Implementation ANR DEC Enterprise Content Management System AOT Advanced Transportation Mgmt. System (NH, VT & Abbreviated Report ME)/511 Phone System/CARS AOT Business Process Management System (BPMS) ADT VTrans Crash Reporting Tool DMV Cashiering System Replacement DMV Credentialing Issuing Services Replacement Abbreviated Report 105 Abbreviated Report 105 Abbreviated Report 106 Abbreviated Report 107 Abbreviated Report 108 Abbreviated Report 109 	DOC Inmate Healthcare Services Project	Abbreviated Report	62
 DVHA MMIS – PBM DVHA Ops MMIS changes ICD10 VDH Starlims Lab Info System (Deployment and Automation) VDH Women Infant Children (WIC) System Replacement/EBT Implementation Agency of Natural Resources Report ANR DEC Enterprise Content Management System Agency of Transportation Report AOT Advanced Transportation Mgmt. System (NH, VT & Abbreviated Report AOT Business Process Management System (BPMS) AOT VTrans Crash Reporting Tool DMV Cashiering System Replacement DMV Credentialing Issuing Services Replacement Abbreviated Report 	DVHA MMIS - Care Management	Detailed Report	63
 DVHA Ops MMIS changes ICD10 VDH Starlims Lab Info System (Deployment and Automation) VDH Women Infant Children (WIC) System Replacement/EBT Implementation Agency of Natural Resources Report ANR DEC Enterprise Content Management System Agency of Transportation Report AOT Advanced Transportation Mgmt. System (NH, VT & Abbreviated Report ME)/ 511 Phone System/CARS AOT Business Process Management System (BPMS) ADT VTrans Crash Reporting Tool DMV Cashiering System Replacement DMV Credentialing Issuing Services Replacement Abbreviated Report 	DVHA MMIS - Core Management	Detailed Report	73
 VDH Starlims Lab Info System (Deployment and Automation) VDH Women Infant Children (WIC) System Replacement/EBT Implementation Agency of Natural Resources Report ANR DEC Enterprise Content Management System Agency of Transportation Report AOT Advanced Transportation Mgmt. System (NH, VT & Abbreviated Report ME)/ 511 Phone System/CARS AOT Business Process Management System (BPMS) AOT VTrans Crash Reporting Tool DMV Cashiering System Replacement DMV Credentialing Issuing Services Replacement Abbreviated Report DMV Credentialing Issuing Services Replacement Abbreviated Report Abbreviated Report Abbreviated Report 	■ DVHA MMIS – PBM	Detailed Report	81
Automation) VDH Women Infant Children (WIC) System Replacement/EBT Implementation Agency of Natural Resources Report ANR DEC Enterprise Content Management System Detailed Report Agency of Transportation Report AOT Advanced Transportation Mgmt. System (NH, VT & Abbreviated Report ME)/ 511 Phone System/CARS AOT Business Process Management System (BPMS) ADT VTrans Crash Reporting Tool ADT VTrans Crash Reporting Tool DMV Cashiering System Replacement Abbreviated Report DMV Credentialing Issuing Services Replacement Abbreviated Report 106	DVHA Ops MMIS changes ICD10	Abbreviated Report	91
Replacement/EBT Implementation Agency of Natural Resources Report ANR DEC Enterprise Content Management System Detailed Report System Detailed Report Agency of Transportation Report AOT Advanced Transportation Mgmt. System (NH, VT & Abbreviated Report 102 ME)/ 511 Phone System/CARS AOT Business Process Management System (BPMS) ADT VTrans Crash Reporting Tool ADD Abbreviated Report 104 DMV Cashiering System Replacement Abbreviated Report 105 DMV Credentialing Issuing Services Replacement Abbreviated Report 106		Abbreviated Report	92
 ANR DEC Enterprise Content Management System Agency of Transportation Report AOT Advanced Transportation Mgmt. System (NH, VT & Abbreviated Report ME)/ 511 Phone System/CARS AOT Business Process Management System (BPMS) AOT VTrans Crash Reporting Tool DMV Cashiering System Replacement DMV Credentialing Issuing Services Replacement Abbreviated Report DMV Credentialing Issuing Services Replacement Abbreviated Report DMV Credentialing Issuing Services Replacement 	` ' '	Abbreviated Report	93
Agency of Transportation Report AOT Advanced Transportation Mgmt. System (NH, VT & Abbreviated Report ME)/ 511 Phone System/CARS AOT Business Process Management System (BPMS) AOT VTrans Crash Reporting Tool DMV Cashiering System Replacement Abbreviated Report 105 DMV Credentialing Issuing Services Replacement Abbreviated Report 106	Agency of Natural Resources Report		94
 AOT Advanced Transportation Mgmt. System (NH, VT & Abbreviated Report ME)/ 511 Phone System/CARS AOT Business Process Management System (BPMS) Abbreviated Report 103 AOT VTrans Crash Reporting Tool Abbreviated Report 104 DMV Cashiering System Replacement Abbreviated Report 105 DMV Credentialing Issuing Services Replacement Abbreviated Report 106 	ANR DEC Enterprise Content Management System	Detailed Report	95
ME)/ 511 Phone System/CARS AOT Business Process Management System (BPMS) Abbreviated Report 103 AOT VTrans Crash Reporting Tool Abbreviated Report 104 DMV Cashiering System Replacement Abbreviated Report 105 DMV Credentialing Issuing Services Replacement Abbreviated Report 106	Agency of Transportation Report		101
 AOT Business Process Management System (BPMS) ADT VTrans Crash Reporting Tool DMV Cashiering System Replacement DMV Credentialing Issuing Services Replacement Abbreviated Report DMV Credentialing Issuing Services Replacement Abbreviated Report 106 		Abbreviated Report	102
 AOT VTrans Crash Reporting Tool DMV Cashiering System Replacement DMV Credentialing Issuing Services Replacement Abbreviated Report Abbreviated Report 106 		Abbreviated Report	103
■ DMV Cashiering System Replacement Abbreviated Report 105 ■ DMV Credentialing Issuing Services Replacement Abbreviated Report 106		·	
■ DMV Credentialing Issuing Services Replacement Abbreviated Report 106	·	•	
		· ·	
		Abbreviated Report	107

Table of Contents continued...

		Page
Secretary of State's Office		108
SOS Elections Administration	Abbreviated Report	109
SOS Next Generation Licensing Platform	Abbreviated Report	110
Executive Branch – Other		111
 DLC Retail and POS Project - Phase 2 (Implementation) 	Abbreviated Report	112
DOL Worker Compensation Modernization	Abbreviated Report	113
DOL Unemployment Insurance Modernization Consortium	Abbreviated Report	114
DPS e-Ticket project	Abbreviated Report	115
e911 Replacement	Abbreviated Report	116
PSB Case Management (Sustain)	Abbreviated Report	117
The End		118

About This Report

This report was produced by the Enterprise Project Management Office (EPMO) which is part of the Agency of Administration's Department of Information and Innovation. The report was designed to meet the statutory requirements for reporting on Information Technology (IT) projects with lifecycle costs of \$1,000,000 or more. It was compiled in collaboration with the State entities who have a project represented in this report.

The report utilizes the information that was made available to the EPMO in time for this publication. It includes estimates for what is expected to occur in the future. Changes, particularly in future costs and schedules are not only possible but very probable. Subsequent annual Million Dollar Technology Project Reports will keep you updated on changes in predictions and cost estimates, as well as provide the actuals as they become available.

The EPMO identified thirty-six (36) technology projects that meet the dollar threshold for reporting. These projects are organized within this report by State Agency/Entity and are in one of two formats:

1. Detailed Million Dollar Project Reports: Ten (10) projects were selected to be highlighted with detailed reports. The selection was made in collaboration with Stephen Klein and Catherine Benham of the Joint Fiscal Office and Richard Boes, the State's Chief Information Officer. The primary factors for selection were cost, project complexity, and resulting project impact. Below is a list of the selected projects:

Agency	Department	Project Name
Human Resources	Department of Mental Health	Electronic Health Records for the Vermont Psychiatric Hospital
Natural Resources	Department of Environmental Conservation	Enterprise Content Management System
Administration	Department of Finance and Management	ERP Expansion
Human Services	Department of VHA	Integrated Eligibility
Administration	Department of Taxes	Integrated Tax System
Human Services	Department of VHA	MMIS Care Management
Human Services	Prvices Department of VHA MMIS Core Management	
Human Services	Services Department of VHA MMIS Pharmacy Benefits	
Education		Vermont Automated Data Reporting
Administration	Department of Information and Innovation	Voice Over Internet Protocol (VOIP)

2. Abbreviated Million Dollar Reports: One page summary reports were created for the remaining twenty-six (26) projects that met the criteria of having estimated lifecycle costs of \$1,000,000 or more. See page 6 for a "Key" that provides explanations for the data provided in these abbreviated reports.

Million Dollar Project Summary Metrics

The following provides some metrics on the projects included in this report.

How are the Projects represented in this report currently performing?

Project performance is measured based on adherence to scope, schedule and budget. Color indicators are used to show performance trends:

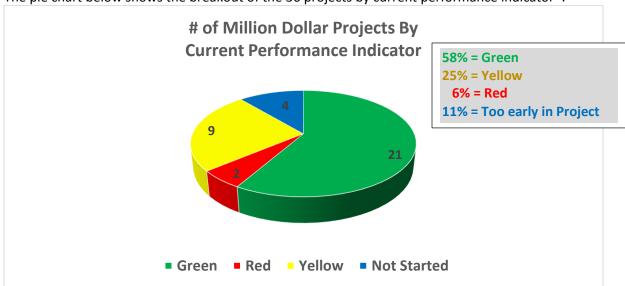
Green = The project is on-target for scope, schedule and budget.

Yellow = The project has a significant issue or issues with scope, schedule and/or budget, but has an actionable plan to resolve them.

Red = There are significant issues with scope, schedule and/or budget and there is no actionable plan to resolve them or there is an established plan but it has not been successful to date.

Blue = The projects that haven't yet started or have been in progress for less than a month and therefore don't have a current performance indicator.

The pie chart below shows the breakout of the 36 projects by current performance indicator*.

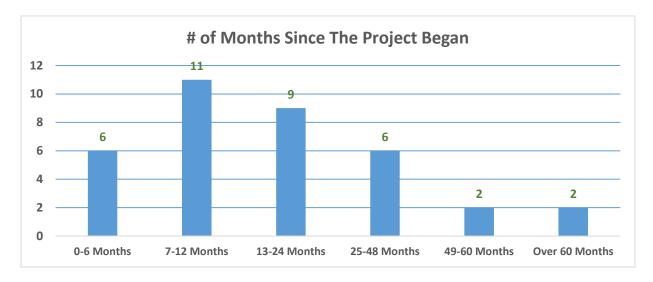


^{*}Note this pie chart provides point in time information. The Current performance indicator was assessed as of the date each detailed or abbreviated report was created. That date is listed on the individual reports. These performance indicators are subject to change and may even be different for some projects as of the date this report is published.

How have these projects performed over their lifecycle to date?

- 17 Projects have been in green a 100% of the time to date.
- 6 Projects have been in red at some point over the duration of the project to date.
- 13 Project have been in yellow at some point over the duration of the project to date. The positive side of a project in yellow is that the problem or problems have been identified, communicated, and there is a plan to resolve them.

How long have the projects included in this report been in progress?

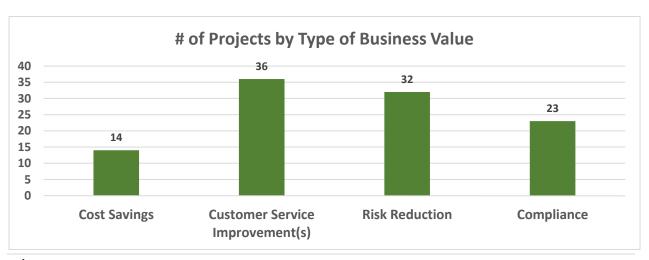


What Business Value will the projects included in this report achieve for the State?

The EPMO defined four (4) categories of Business Value that a technology project would be undertaken to achieve. Below are those categories and descriptions:

- **Cost Savings:** The project is being undertaken to save money and/or increase revenue. The expected outcome is that the lifecycle costs of the new solution will be less than the current one.
- Customer Service Improvement: Implementation of the new solution is expected to result in a new or improved customer service or services.
- Risk Reduction: Implementation of the new solution is expected to reduce risk to the State. Examples include improvements to secure the storage and access of State data, and replacing outdated technology that is difficult to support.
- **Compliance:** The new solution will meet a previously unmet State, local or Federal compliance requirement.

We surveyed the State entities and asked them to identify the relevant categories of Business Values for their Million Dollar projects. The results are graphed below. All but 2 projects indicated that more than one of these Business Values were applicable. 100% of these projects are being undertaken to improve customer service; 89% are being undertaken to reduce risk to the State; 64% are being undertaken to meet State, local or Federal requirements; and 39% are expected to result in cost savings for the State over the new solution's lifecycle (which could be as much as 20 years).



Abbreviated Million Dollar Project Report Key

Below is the template used for the abbreviated million dollar reports. Explanations for all the data fields are provided in *green font*.

THE PRO	JECT						
Project Name	Project Name The name of the project which starts with the abbreviation for the sponsoring State entity. Example: DII Voice Over Internet Protocol. DII stands for the Department of Information and Innovation.						
Agency	Sponsoring Agency	Department	Sponso Depart	_	Repo	ort Date	Date the report was created.
Description	modified by t		clarify for	a general aud	_	-	wever this was sometimes Iditional information, or to
Project Phase	The current p project is in.			ths Project in Progress	have b	been work	nonths that State resources ing on the project and/or re first spent on the project.
Planning: The Execution: The Closing: The pr BUSINES The EPMO has categories liste	Exploration: A project to be undertaken in the future (i.e., it hasn't officially started yet). Initiating: During this phase, the work is defined and approval is provided to proceed. Planning: The project work is planned during this phase, including procurement of the vendor and the solution. Execution: The work identified in the planning phase is performed during Execution. Closing: The project is wrapped up and is transitioned to regular operations. BUSINESS VALUE TO BE ACHIEVED The EPMO has categorized the types of Business Value that a project would be undertaken to achieve into the 4 categories listed below. The State entity sponsoring the project has indicated which of these Business Values their project is expected to achieve and those boxes have been checked on their project's report.						
 □ Cost Savings: Over the lifecycle of the new solution, the total costs will be less than the current solution. □ Customer Service Improvement: Implementation of the new solution will result in a new or improved Customer service or services. □ Risk Reduction: Implementation of the new solution will reduce risk to the State (e.g., by replacing Outdated technology that is difficult to support, improving data or access security, etc.) □ Compliance: The new solution meets a previously unmet State or Federal compliance requirement. 							
LIFECYC	E INFORMATIO	N					
Solution Lifecycle in Yrs.	The # of years expected to be back out for co	e in use before	e going	Lifecycle Cost (total of all co over lifecycle	osts	to cost or	unt the Solution is expected ver its lifecycle (includes nd annual operating costs).
	L						

ESTIMATED 5 YEAR COSTS (FY16-20)

The table below provides estimated 5 year costs (project and annual operating) for the new solution for the fiscal years 2016 through 2020, as well as the percentage of those costs to be funded by the State. In most cases "Non-State" funds indicate federal funding. Note there may have been Project costs incurred prior to FY16 that would not be included in this table. Project Costs are one-time costs related to the implementation of the project. Operating Costs are those costs that are incurred on-going after the solution is implemented.

Fiscal Year	Project Costs	Funding Source for Project Costs	Operating Costs	Funding Source for Operating Costs
		State %: 0.00	\$0.00	State %: 0.00
FY16	\$0.00	Non-State %: 0.00		Non-State %: 0.00
	\$0.00	State %: 0.00	\$0.00	State %: 0.00
FY17 \$0.00	Non-State %: 0.00		Non-State %: 0.00	
	¢0.00	State %:	\$0.00	State %: 0.00
FY18	\$0.00	Non-State %: 0.00		Non-State %: 0.00
	State %: 0.00		¢0.00	State %: 0.00
FY19	FY19 \$0.00	Non-State %: 0.00	\$0.00	Non-State %: 0.00
	State %: 0.00		¢0.00	State %: 0.00
FY20 \$0.00		Non-State %: 0.00	\$0.00	Non-State %: 0.00

PROJECT PERFORMANCE TREND

A color system is used to designate how well a project is doing in terms of scope, schedule and budget. On this template we indicate the percentage of time the project has been in green, yellow and red as well as the current performance indicator as of the date this report was compiled.

- Green indicates the project is on schedule, in scope, and on budget.
- Yellow indicates there is a significant issue with scope, schedule and/or budget but there is a plan to address it.
- Red indicates there is a significant issue with scope, schedule and/or budget but a plan to address the issues has not been established and/or the established plan has not solved the issue(s).

Percentage of Time the Project has been Green	% of time the project has been green
Percentage of Time the Project has been Yellow	% of time the project has been yellow
Percentage of Time the Project has been Red	% of time the project has been red

INDEPENDENT REVIEW REPORT ON EPMO WEBSITE?

This field indicates if there is an Independent Review (IR) Report for this project available on the EPMO website. IR reports from 2013 to the present are on the EPMO website at

http://epmo.vermont.gov/services/portfolio_management/reporting_metrics, with the exception of those projects that are still in active procurement. The EPMO withholds posting those reports until there is a signed contract. Details in the IR report are considered confidential while contract negotiations are still in progress. Other reasons for a "'No" in this field would be if an Independent Review has not yet been conducted or was done prior to 2013.

Agency of Administration Reports



THE PROJECT					
Project Name	AOA Worker's Comp	& Liability Sys	tem		
Agency	Administration	Department	Buildings & General	Report Date	1/06/2016
			Services		
Description	liability and auto liab an upgrade to versio payment system, Ins Disability Guidelines with vision payments determing whether t	oility claim adju n 4.4.3.28 and urance Service: (ODG) Reserve s, Accounts Pay to continue wit	integration of several n s Office (ISO) search int Analysis, and several n able 2 with VTHR payro h an upgrade to versior	cuted a contract new modules, nan erface, Work Los new interfaces, na oll payments and n 4.5 in January 2	in April 2015 with Ventiv for mely Mitchell medical bill is Data Institutes Official amely Accounts Payable 1 Vendor interface. ORM is 016.
Project Phase	Execution	Number	of Months Project has	been in Progres	s 7

BUSINESS VALUE TO BE ACHIEVED

- ☑ **Cost Savings**: Over the lifecycle of the new solution, the total costs will be less than the current solution.
- ☑ **Customer Service Improvement**: Implementation of the new solution will result in a new or improved Customer service or services.
- Risk Reduction: Implementation of the new solution will reduce risk to the State (e.g., by replacing Outdated technology that is difficult to support, improving data or access security, etc.

	INFORMATION					
Solution Lifecycle in Yrs. 5 Lifecycle Costs (total of all costs over lifecycle) \$1,772,524.00						
ESTIMATED	5 YEAR COSTS (FY1	5-20)				
Fiscal Year	Project Costs	Funding Source for Project Costs	Operating Costs		nding Source for perating Costs	
	4	State %: 100.00	\$122,290.00	State %	S: 100.00	
FY16	\$198,370.00	Non-State %: 0.00	\$122,230.00	Non-St	ate %: 0.00	
	\$0.00	State %: 0.00	\$290,790.00	State %	S: 100.00	
FY17	30.00	Non-State %: 0.00	ate %: 0.00			
	\$0.00	State %:	\$290,790.00	State %	S: 100.00	
FY18	Ş0.00	Non-State %: 0.00	\$290,730.00	Non-St	ate %: 0.00	
	\$0.00 State	State %: 0.00	\$295,240.00	State %	S: 100.00	
FY19	Ş0.00 	Non-State %: 0.00	3293,240.00	Non-St	ate %: 0.00	
	\$0.00	State %: 0.00	\$299,830.00	State %	S: 100.00	
FY20	30.00	Non-State %: 0.00	3299,830.00	Non-St	ate %: 0.00	
PROJECT PERFORMANCE TREND						
Percentage of Time the Project has been Green 100%						
Percentage of Time the Project has been Yellow						
Percentage of Time the Project has been Red 0%						
Project Performance Indicator as of this report date Green						
INDEPENI	DENT REVIEW REPOR	RT ON EPMO WEBSITE?			Yes	

Project Name:	DFM ERP Expansion Project				
Report Creation Date: 11/30/15 Agency/Department: AOA/DFM					
Dollar Amount o	\$ 0				

I. PROJECT INFORMATION

Description:

The purpose of this project is to upgrade the current statewide PeopleSoft financial application system to version 9.2. This system was last upgraded in 2007 to the current version of 8.8. Additionally, we will be expanding the footprint of the financial system to include Project Costing, Project Management and E-Procurment functionality. The existing financial system is a PeopleSoft application and will remain as such with the upgrade. The applications for the additional functionality being added will be determined durning the solution procurment process.

Solution Procurement Status:



Solution Implementation Status:



II. BUSINESS VALUE

Goal 1 - Current accounting system was implemented in 2001 and was upgraded to its current version in 2007. The purpose of this part of the project is to upgrade the system to the most current supported version. Functions performed by all departments across state government in this system include:

- ✓ Appropriation control and tracking
- ✓ Grant award tracking
- ✓ Accounts Payables
- ✓ Billing and Receivables
- ✓ Asset Management
- ✓ Financial Reporting

Goal 2 – The State of Vermont currently has no standard process or universal system in place to manage Capital and Information Technology Projects. The objective of this effort is to bring transparency, standardization and industry best practices to the way the State manages and reports on these projects. Primary departments benefiting from this effort will be the Agency of Transportation, the Department of Buildings and General Services, the Department of Information and Innovation, the Agency of Human Services and the Agency of Natural Resources. A statewide Project Costing and Management system will provide:

- ✓ Modernization of capital funding requests and development of Governor's recommended capital bill.
- ✓ More accurate financial estimating and scheduling.
- ✓ Ability to better analyze financial status and project risk earlier in the project life cycle allowing for a timelier contingency response plan.
- ✓ Automated tracking and monitoring of project scope, project budget and project schedule.

- ✓ Single point of entry for all data, eliminating duplicate entry and variances between disconnected systems.
- ✓ Automation of federal reporting process with Federal Highway Administration (FHWA) to draw down federal funds.
- ✓ Real time audit of actual costs vs. budgeted costs.
- ✓ Real time status reports.
- ✓ Remote web access to project information, which is critical to project manager's staff in the field.

Goal 3 – Implement an E-Procurement System that will integrate with State's financial accounting system and Project Costing/Management System.

E-Procurement means to conduct some or part of the procurement function over the internet; it implies point and click, buy and ship internet technology is replacing paper based purchasing. The State's current purchasing process is largely manual, paper based with limited transparency and spending analysis capability. The move to a new system will:

- ✓ Provide increased visibility into the procurement process, contract awards, proposals and pricing for all personal services and commodity contracts.
- ✓ Promote open, fair and equal access to business opportunities by providing greater visibility into the State's procurement needs.
- ✓ Establish an electronic repository for all procurement related data including financial data and vendor performance data.
- ✓ Provide greatly enhanced in-house tracking and approval process for all contracts to achieve consistent policy compliance.
- ✓ Improve vendor relations with options for self-certification of bib opportunities; provide vendor portals, catalog hosting and shopping capabilities for state departments, electronic bidding, bid evaluations and significant report and analytical functionality.

III. PROJECT MANAGEMENT APPROACH

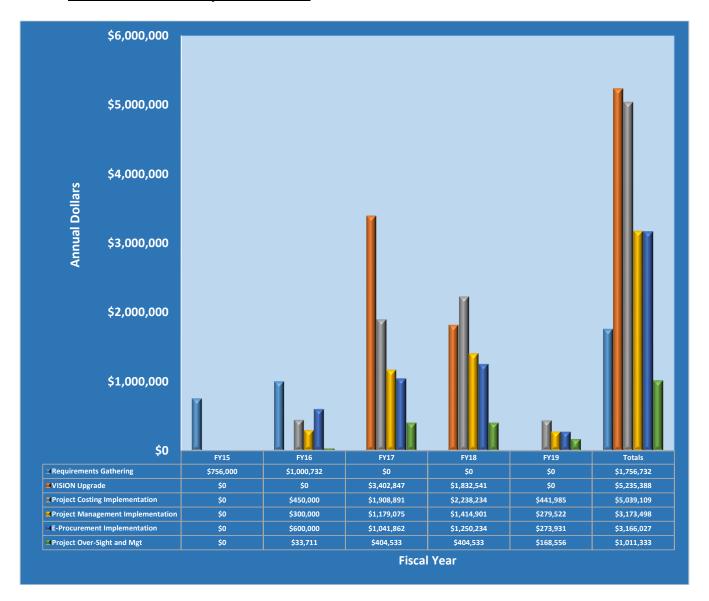
In addition to the project oversight that DII will be providing through their Project Management Office, we also intend to hire a full time dedicated, certified project manager to manage this project for the State. This resource will be hired either via personal services contract or through the Department of Human Resources as a limited services position. Additionally, we will require the vendor chosen to work with us on this project to provide a full time, dedicated, certified project manager as well. Supporting the State's Project Manager will be State Project Sponsors and a State Project Team.

Current Status: We are actively researching our options for having our ERP hardware and applications hosted and managed by a third party. If this is the direction we ultimately choose to go in, we want to make sure the transition occurs at the least disruptive and most cost effective time within this project. Once this key decision is made, it will drive our next steps. If we have our ERP and applications hosted, we will work with that same vendor to upgrade our PeopleSoft financial application for us. If we choose not to move to a hosted environment, we will issue an RFP for services to have our PeopleSoft financial application updated on our hardware as we have in the past and then proceed with the other phases of the project.

IV. SCHEDULE OF MAJOR MILESTONES

Milestone	Target Date	Current Status
Project Start	FY15	
Requirements Gathering Project - Start	February 10, 2015	Completed
Project Plan		Completed
Infrastructure Assessment		Completed
Data Integrity Assessment		Completed
Requirements Traceability Matrix		Completed
Readiness Assessment		Completed
Recommendation and Next Steps		Completed
Comparison of Needs of State		Completed
Entities		
Requirements Gathering Project - Finish	October 2015	Completed
PeopleSoft Upgrade	November 2017	Future
Project Costing Solution	November 2017	Future
Project Management Solution	November 2017	Future
E-Procurement Solution	January 2018	Future
Project Complete	December FY2019	Future

V. <u>ESTIMATED PROJECT COSTS</u>



Estimated Project Costs	FY15	FY16	FY2017	FY2018	FY2019	Totals
Requirements Gathering	\$756,000	\$1,000,732	\$0	\$0	\$0	\$1,756,732
VISION Upgrade	\$0	\$0	\$3,402,847	\$1,832,541	\$0	\$5,235,388
Project Costing						
Implementation	\$0	\$450,000	\$1,908,891	\$2,238,234	\$441,985	\$5,039,110
Project Management						
Implementation	\$0	\$300,000	\$1,179,075	\$1,414,901	\$279,522	\$3,173,498
E-Procurement						
Implementation	\$0	\$600,000	\$1,041,862	\$1,250,234	\$273,931	\$3,166,027
Project Oversight and						
Management	\$0	\$33,711	\$404,533	\$404,533	\$168,556	\$1,011,333
Total	\$756,000	\$2,384,443	\$7,937,208	\$7,140,443	\$1,163,994	\$19,382,088

VI. <u>ESTIMATED ANNUAL OPERATING COSTS</u>



Current Operating Costs include:

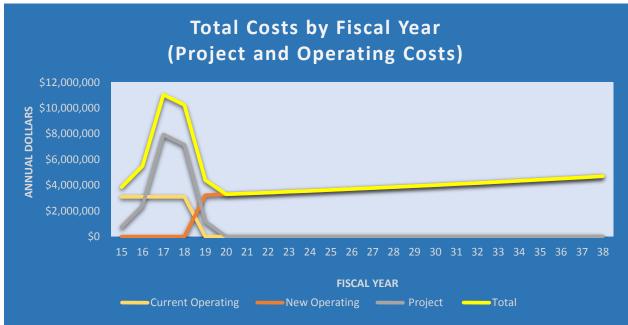
Current operating costs include approximately \$2.1 million a year for the VISION Financial
 Application and approximately \$1.0 million a year for the current STARS Project Costing system.

New Solution Operating Costs include:

• We expect the future ongoing operating cost of the upgraded PeopleSoft Financial Application, the Project Costing and Project Management modules and an E-Procurement system to cost approximately the same as we spend today on our financial application and the STARS system. We expect moving to a Managed Services agreement will reduce our current \$2.1 million annual operating cost for the PeopleSoft financials application and the current operating costs associated with the STARS Project Costing system will be eliminated. We believe these two areas of savings will be sufficient to cover the new annual costs associated with the new Project Costing and Project Management modules as well as the E-Procurement system.

	Estimated Annual Operating Costs					
Fiscal Year	Current Operating Costs	New Operating Costs				
2015	\$3,100,000	\$0				
2016	\$3,100,000	\$0				
2017	\$3,100,000	\$0				
2018	\$3,100,000	\$0				
2019	\$0	\$3,225,240				
2020	\$0	\$3,289,744				
2021	\$0	\$3,355,539				
2022	\$0	\$3,422,650				
2023	\$0	\$3,491,103				
2024	\$0	\$3,560,925				
2025	\$0	\$3,632,143				
2026	\$0	\$3,704,786				
2027	\$0	\$3,778,882				
2028	\$0	\$3,854,459				
2029	\$0	\$3,931,549				
2030	\$0	\$4,010,179				
2031	\$0	\$4,090,383				
2032	\$0	\$4,172,191				
2033	\$0	\$4,255,635				
2034	\$0	\$4,340,747				
2035	\$0	\$4,427,562				
2036	\$0	\$4,516,113				
2037	\$0	\$4,606,436				
2038	\$0	\$4,698,564				

VII. TOTAL COSTS BY FISCAL YEAR (PROJECT + OPERATING COSTS)



	Total Costs by Fiscal Year (Project and Operating Costs)						
Fiscal							
Year	Current Operating	New Operating	Project	Total			
15	\$3,100,000	\$0	\$756,000	\$3,856,000			
16	\$3,100,000	\$0	\$2,384,443	\$5,484,443			
17	\$3,100,000	\$0	\$7,937,208	\$11,037,208			
18	\$3,100,000	\$0	\$7,140,443	\$10,240,443			
19	\$0	\$3,225,240	\$1,163,994	\$4,389,234			
20	\$0	\$3,289,744	\$0	\$3,289,744			
21	\$0	\$3,355,539	\$0	\$3,355,539			
22	\$0	\$3,422,650	\$0	\$3,422,650			
23	\$0	\$3,491,103	\$0	\$3,491,103			
24	\$0	\$3,560,925	\$0	\$3,560,925			
25	\$0	\$3,632,143	\$0	\$3,632,143			
26	\$0	\$3,704,786	\$0	\$3,704,786			
27	\$0	\$3,778,882	\$0	\$3,778,882			
28	\$0	\$3,854,459	\$0	\$3,854,459			
29	\$0	\$3,931,549	\$0	\$3,931,549			
30	\$0	\$4,010,179	\$0	\$4,010,179			
31	\$0	\$4,090,383	\$0	\$4,090,383			
32	\$0	\$4,172,191	\$0	\$4,172,191			
33	\$0	\$4,255,635	\$0	\$4,255,635			
34	\$0	\$4,340,747	\$0	\$4,340,747			
35	\$0	\$4,427,562	\$0	\$4,427,562			
36	\$0	\$4,516,113	\$0	\$4,516,113			
37	\$0	\$4,606,436	\$0	\$4,606,436			
38	\$0	\$4,698,564	\$0	\$4,698,564			

VIII. FUNDING RECEIVED & FUTURE REQUESTS

Project Funding:

The table below outlines the funding received for this project and the anticipated sources of future funding over the project's duration.

FY	Project Funding Source	Description	Amount Received to Date	Future Request Amount
15	Act 40 of 2011	Capital Construction and State Bonding	\$2,584,618	
16	Act 26 of 2016	Capital Construction and State Bonding	\$5,000,000	
17	Act 26 of 2016	Capital Construction and State Bonding	\$9,267,470	
18	Capital Bill	Capital Construction and State Bonding		\$2,530,000
	TOTAL		\$16,852,088	\$2,530,000

Funding for New Solution's Operating Cost:

The table below outlines the funding that has been received and the anticipated sources of future funding for the new solution's operating costs over its expected lifecycle.

FY	Operating Funding Source	Description	Amount Received To Date	Future Request Amount
19 - 38	Internal Service Fund	Cost of new system will continue to be back charged to all departments based on a federally approved cost allocation methodology.	\$0	\$78,364,830

Funding for Current Solution's Operating Cost:

The table below outlines the funding that has been received and the anticipated sources of future funding for the remaining life of the current solution.

FY	Operating Funding	Description	Amount Received	Future Request
	Source		To Date	Amount
15	Internal Service Fund	Funding is through an annual charge back to departments based on a federally approved cost allocation methodology.	2,100,000	\$0
15	Transportation Fund	The Transportation Fund coves the cost to maintain the STARS system	\$1,000,000	\$0
16	Internal Service Fund	Funding is through an annual charge back to departments based on a federally approved cost allocation methodology.	\$2,100,000	\$0
16	Transportation Fund	The Transportation Fund covers the cost to maintain the STARS system	\$1,000,000	\$0
17	Internal Service Fund	Funding is through an annual charge back to departments based on a federally approved cost allocation methodology.	\$2,100,000	\$0
17	Transportation Fund	The Transportation Fund covers the cost to maintain the STARS system	\$1,000,000	\$0
18	Internal Service Fund	Funding is through an annual charge back to departments based on a federally approved cost allocation methodology.	\$2,100,000	\$0
18	Transportation Fund	The Transportation Fund covers the cost to maintain the STARS system	\$1,000,000	\$0
	TOTAL		\$12,400,000	\$0

IX. PROJECT RISKS

The most significant risks to date are as follows:

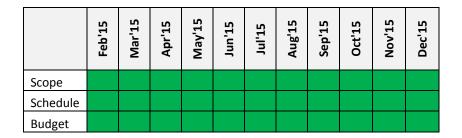
Risk	Mitigation Plan
Assigning the correct subject matter	Project funding received to date includes
experts to project.	funding for departments directly involved
	in the project to add temporary or limited
	service positions or allow overtime to
	cover assignments of those employees
	dedicated to project.
Selecting the appropriate software solution	We have completed an extensive
for Project Costing, Project Management	requirements gathering effort that clearly
and E-Procurement.	identifies and prioritizes the requirements
	needed in a new software solution.
Communicating goals and objectives of	A key part of our project management
project to our employees and preparing	team is our Change Management Director.
them for the changes that will occur in	This position is responsible for our project
how our business will be conducted in the	communications and training plans.
future.	

X. PROJECT PERFORMANCE TREND

Project performance is measured by adherence to Scope, Schedule and Budget. Color indicators are used to show performance trends:

Green = On-target; **Yellow** = Significant issues with plan to resolve; **Red** = Significant Issues.

Monthly Performance Indicators:



Project Name:	lame: DII Voice Over Internet Protocol (VOIP)					
Report Creation Date: 12/23/15 Agency/Department: AOA/DII					A/DII	
Dollar Amount of Funding Request Coming to the Legislature this Year: \$0						

I. PROJECT INFORMATION

Description:

Transition the State telephone system from traditional land-line phones to modern high speed digital communication phones and upgrade the supporting telecommunications infrastructure. The new phone system will enable the State to reduce overall telephone service and equipment costs, as well as allow flexibility for State employees to use these services remotely (for disaster recovery and telecommuting).

Solution Procurement Status:



II. BUSINESS VALUE

Objective 1: Reduce the cost of telecommunications services inclusive of both land-lines and cellular devices for State Government.

- a) Reduce net operational costs by at ~ 25% annually upon completion of this project.
- b) Eliminate unnecessary redundancy of services.

Objective 2: Have the infrastructure and service capabilities to deliver cost effective telecommunications services to the new Waterbury State complex.

Objective 3: Keep pace with current telecommunication standards by replacing legacy technologies.

- b) Be no less secure than the current system.
- c) Deliver a user experience comparable to the current telephone system in term of voice quality, speed of connection (called latency), ease of use, etc.
- d) Technical staff will be trained in security awareness prior to implementation at each site.
- e) Satisfy/support business and regulatory requirements pertaining to VoIP security.

Objective 4: Position the State of Vermont for future technology services.

- a) Implement system that allows for combining additional telecom functionality into one solution/digital infrastructure (called Unified Communications).
- b) Offer a flexible dial plan option.
- c) Increase capability to measure call activity.
- d) Eliminate the need for desk phones for some users.
- e) Increase mobility for users.

III. PROJECT MANAGEMENT APPROACH

The project is being be co-managed by a Project Manager employed by the vendor along with a certified Project Management Professional from DII.

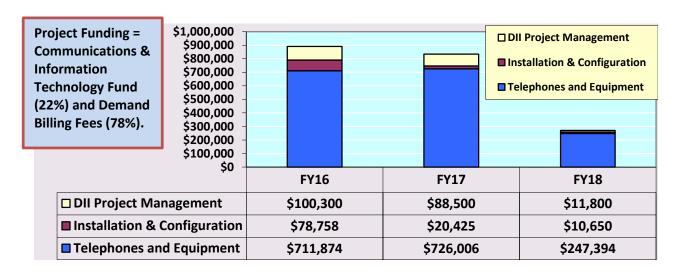
There will be approximately 120 different site installations. Each installation will be executed in these stages: Site Analysis, Site Design & Configuration, Site Installation, Site Testing/Verification.

The Independent Review offering additional information can be accessed via this <u>link</u>.

IV. SCHEDULE OF MAJOR MILESTONES

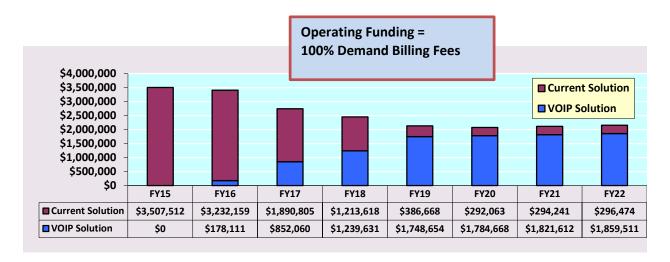
Milestone	Target Date	Current Status
Project Start	November 2014	Done
Project Charter	February 2015	Done
RFP Posted	December 2014	Done
Sign Vendor Contract	7/31/2015	Done
Technical Solution Design	September 2015	Done
Deployment Plan	September 2015	Done
Pilot Site Install (DII)	October 2015	Done
Waterbury Installations	Dec. 2015-April 2016	Future
Year 1 Implementations completed	July 2016	Future
Year 2 Implementations completed	July 2017	Future
Year 3 Implementations completed	July 2018	Future
Project Complete	July 2018	Future

V. PROJECT COSTS



- Implementation costs will be incurred FY16-FY18.
 - FY16 Total = \$890,932
 - o FY17 Total = \$834,931
 - FY18 Total = \$269,844
 - Grand Total for Project Costs = \$1,995,707

VI. ANNUAL OPERATING COSTS



Current Operating Costs include:

- Land-line telephone services, support and equipment from FairPoint, Inc.
- DII Telecom staff (4.5 FTEs)

New Solution Operating Costs include:

- VOIP phone service, support and equipment from NWN (new VOIP vendor).
- DII Telecom Staff (reduced from 4.5 FTEs to 2.5 FTEs by the end of FY18). The support to be
 provided by NWN as part of the annual maintenance agreement will enable the State to
 reduce our support staff.
- Amortized Costs to refresh the network equipment as related to VOIP and the VOIP phones.
- Land-line telephone services and equipment from FairPoint, Inc. to support elevator and alarm (smoke and security) phones. The FCC requires these emergency phones to be land-lines (These costs remain in Current Solution in table above).
- Land-line telephone services for State office locations that only have 1 to 2 phones. In these cases, it would not be cost effective to install the VOIP infrastructure at these locations. (These costs remain in Current Solution in table above).
- Updates to be in compliance with 911 emergency responder codes. As a result of this upgrade, when someone at the State dials 911, the emergency responder will know their specific location at their address (e.g., floor number and room number). Currently only the address is provided. This enhancement could literally be a life saver!

VII. TOTAL COSTS BY FISCAL YEAR (PROJECT + OPERATING COSTS)

FY	Current Operating	VOIP Operating	VOIP Project Costs	Total
15	\$3,507,512	\$0	\$0	\$3,507,512
16	\$3,232,159	\$178,111	\$890,932	\$4,301,202
17	\$1,890,805	\$852,060	\$834,931	\$3,577,796
18	\$1,213,618	\$1,239,631	\$269,844	\$2,723,093
19	\$386,668	\$1,748,654	\$0	\$2,135,322
20	\$292,063	\$1,784,668	\$0	\$2,076,731
21	\$294,241	\$1,821,612	\$0	\$2,115,853
22	\$296,474	\$1,859,511	\$0	\$2,155,985

VIII. FUNDING RECEIVED & REQUESTED

<u>Project Funding</u>: The table below outlines the funding received for this project and the anticipated sources of future funding over the project's duration.

FY	Project Funding Source	Description	Amount Received	Future Request
			to Date	Amount
16	Demand Billing Fee	State entities are billed by DII for their	\$222,966	\$222,966
		telecommunication services.		
16	Communications &	DII began saving a percentage of the	\$222,500	\$222,500
	Information	demand service fees (charged to other		
	Technology Fund	state entities for telecommunication		
		services) in this fund to be used for future		
		telecomm modernization initiatives.		
17	Demand Billing Fee	See above	\$0	\$834,931
18	Demand Billing Fee	See above	\$0	\$269,844

<u>Funding for New Solution's Operating Cost:</u> The table below outlines the funding that has been received and the anticipated sources of future funding for the new solution's operating costs over its expected lifecycle.

FY	Operating Funding	Description	Amount	Future
	Source		Received	Request
			To Date	Amount
16	Demand Billing Fee	State entities are billed by DII for their	\$178,111	\$0
		telecommunication services.		
17	Demand Billing Fee	See above		\$852,060
18	Demand Billing Fee	See above		\$1,239,631
19	Demand Billing Fee	See above		\$1,748,654
20	Demand Billing Fee	See above		\$1,784,668
21	Demand Billing Fee	See above		\$1,821,612
22	Demand Billing Fee	See above		\$1,859,511

Funding for Current Solution's Operating Cost:

The table below outlines the funding that has been received and the anticipated sources of future funding of the current solution's operating costs until it is no longer in use.

FY	Operating Funding	Description	Amount	Future
	Source		Received	Request
			To Date	Amount
15	Demand Billing Fee	State entities are billed by DII for their	\$1,753,756	\$1,753,756
		telecommunication services.		
16	Demand Billing Fee	See above		\$3,232,159
17	Demand Billing Fee	See above		\$1,890,805
18	Demand Billing Fee	See above		\$1,213,618
19	Demand Billing Fee	See above		\$386,668
20	Demand Billing Fee	See above		\$292,063
21	Demand Billing Fee	See above		\$294,241
22	Demand Billing Fee	See above		\$296,474

IX. PROJECT RISKS

The most significant risks to date are as follows:

Inadequate Project Resources: With several large statewide projects in progress, there was a concern about maintaining adequate DII staffing for this project. This has been mitigated by identifying specific tasks for each DII division and publishing them on an agreed-upon basis and instituting regular check-in meetings between the DII Project Managers.

Deadline for Waterbury Complex installations: The biggest risk that faced this project was the ability to provide VoIP service in time to support the move to the new Waterbury State Office Complex. The likelihood of this risk occurring has significantly decreased over the last several weeks. Deadlines for project tasks related to the Waterbury installation are completed or on schedule.

X. PROJECT PERFORMANCE TREND

Project performance is measured by adherence to Scope, Schedule and Budget. Color indicators are used to show performance trends:

Green = On-target; Yellow = Significant issues with plan to resolve; Red = Significant Issues.

Monthly Performance Indicators: November 2014 (Start of the Project) to November 2015

Dec'14 Jan'15 Feb'15 Mar'15 Apr'15 May'15 Jun'15 Jul'15 Aug'15 Sep'15 Oct'15 Nov'15

Scope
Schedule
Budget

April '15 to July'15: The project schedule turned yellow as a result of contact signing taking longer than planned.

July '15 to Oct '15: The schedule continued to be yellow due to a delay in approach to services.

July '15 to Oct '15: The schedule continued to be yellow due to a delay in an equipment delivery and a pending decision on a third party service provider.

THE PROJEC	T .					
Project Name		omated Library Syste	m			
Agency	Administration	Department	Libraries	Report Date	1/13/20)16
Description Implement new system to replace the aging Vermont Automated Library System (VALS) for statewide resource sharing among libraries and for the statewide union library catalog. Current vendor SIRSI no longer supports VALS.						
Project	Initiatin	g Numbe	er of Months Proje	ect has been in		Not Started
Phase		Progres	SS			
	ALUE TO BE ACHIEVE					
☑ CustomeCustome☑ Risk Red	vings: Over the lifecycer Service Improveme er service or services. Suction: Implementation dechnology that is di	nt : Implementation of the new solution	of the new solution will reduce risk	n will result in a new to the State (e.g., by	or improve	
☐ Complian	nce: The new solution	meets a previously u	ınmet State or Fed	deral compliance req	uirement.	
LIFECYCLE II	NFORMATION					
Solution Lifecycle in Yrs.	5	Lifecycle Cos lifecycle)	ets (total of all cos	ts over	\$2,381	040.00
ESTIMATED	5 YEAR COSTS (FY16-	20)				
Fiscal Year	Project Costs	Funding Source f	for O _l	perating Costs		ding Source for perating Costs
FY16	\$552,414	State %:81.00 Non-State %: 19.00)	\$344,430	State % Non-Sta	: 90.00 ate %: 10.00
FY17		State %: 0.00 Non-State %: 0.00		\$354,763		ate %: 10.00
FY18		State %: 0.00 Non-State %: 0.00		\$365,406		nte %: 10.00
FY19		State %: 0.00 Non-State %: 0.00		\$376,368		ate %: 10.00
FY20		State %: 0.00 Non-State %: 0.00		\$387,659	State % Non-Sta	: 90.00 ate %: 10.00
	RFORMANCE TREND					
	of Time the Project ha					N/A
0	of Time the Project ha					N/A
	of Time the Project ha					N/A
-	ormance Indicator as					N/A
INDEPEND	DENT REVIEW REPORT	ON EPIVIO WEBSITE:				No

Project Name:	Tax Integrated Tax System				
Report Creation Date: 12/4/15		Agency/Department:	AC	DA/Tax	
Dollar Amount of Funding Request Coming to the Legislature this Year: \$ 0					\$0

I. PROJECT INFORMATION

Description: This project will deliver an Integrated Tax System (ITS) that is a commercial-off-the-shelf (COTS) system to the Vermont Department of Taxes (VDT).

The Vermont Department of Taxes has been using three different platforms, including a 1980s mainframe, as well as a separate data warehouse, to administer over two dozen tax types. The Department must maintain numerous interfaces, some relying on manual interventions. Taxpayer service and compliance efforts suffer.

All Vermont taxes, functions and funds will be consolidated into this new Tax sytem. The COTS software, software integration services, hardware to operate the software, hosting services, warranty, and ongoing operations and maintenance activities are all within the scope of this procurement.

Solution Procurement Status:



II. BUSINESS VALUE

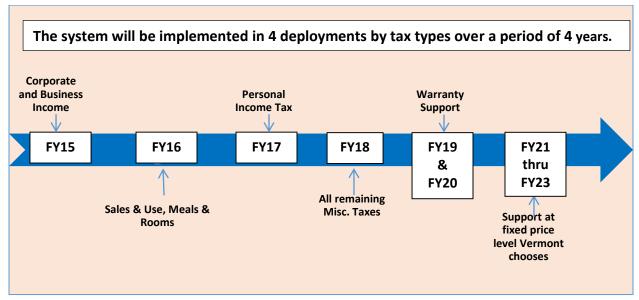
The driving decision to pursue a new tax system are to:

- 1. Consolidate all taxes and associated functions into a single system.
- 2. Provide a single view of a taxpayer.
- 3. Consolidate all major tax types into a single solution with an integrated accounting system.
- 4. Provide a robust web interface for taxpayers to file returns, make payments, and obtain Information about their accounts.
- 5. Provide a collections and billings function.
- 6. Have long-term capabilities to easily expand to include future tax types.
- 7. Serve as a catalyst for the review and elimination of manual workflows and operations.
- 8. Expand and improve reporting capability.
- 9. Increase revenue to the VDT through discovery of unpaid or underpaid financial obligations.
- 10. Expand capcity for concurrent use/access to the system for both internal users and external customers.

III. PROJECT MANAGEMENT APPROACH

Project Management: The primary Project Manager is employed by the vendor (Fast Enterprise). He is a certified Project Management Professional and has experience implementing the same software in multiple states. VDT created a new Project Director position within VDT to work with the FAST PM. The individual that was hired for the Proejct Director role assumed a different role within VDT in June 2015. The current Project Director responsibilities are split among three VDT employees, with the Deputy Commissioner of VDT being primarily accountable.

Project Approach:



Corporate and Business Income Tax (Deployment 1) was completed December 2014 (less than one year after the contract signing). Corporate and business income taxes were migrated from the Oracle ETM system to the new system. This allowed VDT to offer online filing of corporate and business income tax for the first time. For the 2015 tax year, VDT is mandating the online filing of Corporate Income, Business Income, and Fiduciary Income taxes when prepared by a tax preparer.

Meals & Rooms, Sales & Use, Payroll Withholding, Fuel Gross Receipts, Premium Insurance, Captive Insurance, Fiduciary, Bank Franchise and Health Care Claims Taxes (Deployment 2) went live November 12, 2015. This deployment involved conversion of a total of nine taxes from our Advantage Revenue and manual processing systems into VTax. With this install, VTBizFile has been replaced. Users will get a prompt with a secure code that will take them to register in myVTax. Non-VTBizFile users will receive the registration instructions in the mail.

Personal Income Tax (Deployment 3) begins in January 2016 and involves the conversion of individual income tax. Go live is scheduled for November 2016. By January 2017, the bulk of our processing will be in VTax and most taxpayers will have access to myVTax. At that point, VDT will be able to turn off its Advantage Revenue legacy system.

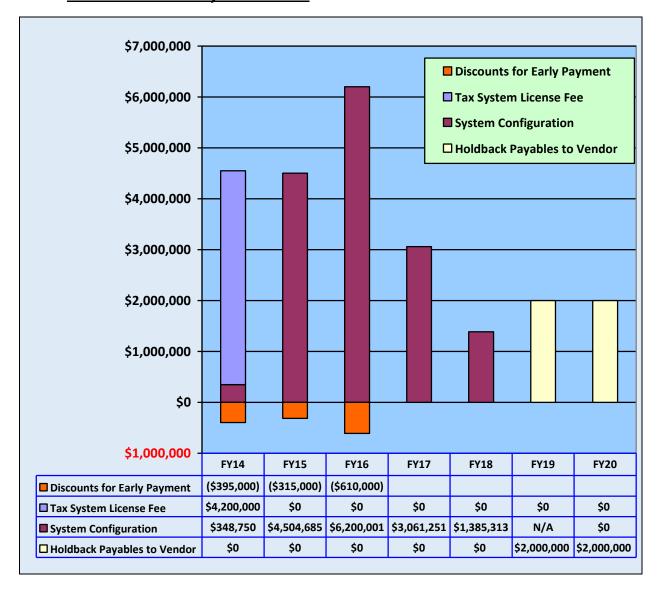
All remaining miscellaneous Taxes and the remaining billing and collection functions (Deployment 4) will be converted in November 2017. At that point, the goal of a truly integrated tax system will have been achieved.

The Independent Review offering additional information can be accessed via this <u>link</u> on the Enterprise Project Management Office website.

IV. SCHEDULE OF MAJOR MILESTONES

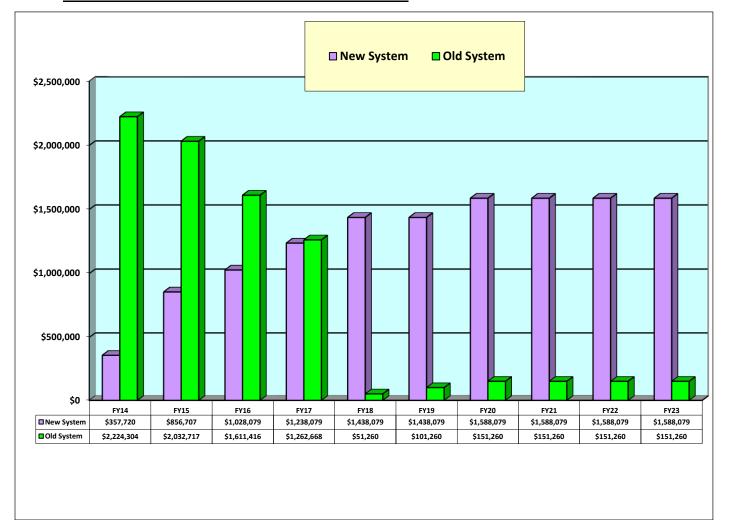
Milestone	Target Date	Milestone Status
Project Start	June 2012	Complete
RFI Posted	7/20/2012	Complete
Business Case	1/18/2013	Complete
RFP Posted	5/6/2013	Complete
Independent Review	1/16/2014	Complete
Sign Vendor Contract	1/10/2014	Complete
Vendor (FAST) on site	1/19/2014	Complete
Project Charter	2/14/2014	Complete
Project Kick-Off Meeting	2/14/2014	Complete
Enterprise System Design	2/14/2014	Complete
Project Planning	1/21/2014 -	Complete
	2/18/2014	
Deployment 1 ("Corporate Taxes")	12/8/2014	Complete
Deployment 2 ("Trust Taxes")	11/12/2015	Complete
Deployment 3 ("Personal Income")	11/7/2016	Future
Deployment 4 ("Miscellaneous Taxes")	11/6/2017	Future
Project Complete	November 2017	Future
Warranty Period Ends	11/6/2019	Future

V. ESTIMATED PROJECT COSTS



- Payments to the vendor are deliverables based.
- The total maximum Fast contract cost is \$28.6 million (\$23.7 million for Project Costs + \$4.9 million for Maintenance and Support for FY14 FY19). VDT negotiated a discount for early payments and have already benefited from this in FY14, 15 and 16. The above table reflects a discount of \$395,000 on the cost of the Tax System and discounts of \$315,000 and \$610,000 on the cost of vendor's services. These discounts were obtained by VDT making early payments to the vendor.
- VDT negotiated holding back (see Holdback Payables to Vendor in the chart above) 4 million dollars in vendor costs until the new system is fully implemented and functional. Half of this amount (2 million dollars) will be due FY19 and the other half in FY20 as shown in the graph above.

VI. ESTIMATED ANNUAL OPERATING COSTS



- New System costs include vendor Maintenance and Support and Hardware. See the breakout of these costs on the next page. Note the above chart does not include the optional enhanced Maintenance & Support that VDT may obtain in FY18 FY23 at an additional cost of \$500,000 per year (shown in yellow on the graph on the next page). The contract has locked in the pricing for this enhanced support. VDT won't make a final decision on which level until FY18.
- Old System costs include:
 - Software and support costs for Oracle Enterprise Tax Management (ETM), Advantage and the RSI Data Warehouse. All three will be replaced by the new Tax system.
 - E-service costs for VTBizFile (being replaced), VTPAY (ACH debit functionality is being replaced but credit card processing will continue through the VIC) and IVR phone Line (some functionality will be replaced, but not all).
- The staff costs to support both systems are estimated to be the same and are therefore not reflected in the above chart.

Breakout of New System Operating Costs:



			Optional Enhanced
FY	Hardware	Maintenance & Support	Maintenance & Support
14	\$107,720	\$250,000	
15	\$356,707	\$500,000	
16	\$278,079	\$750,000	
17	\$238,079	\$1,000,000	
18	\$238,079	\$1,200,000	\$500,000
19	\$238,079	\$1,200,000	\$500,000
20	\$238,079	\$1,350,000	\$500,000
21	\$238,079	\$1,350,000	\$500,000
22	\$238,079	\$1,350,000	\$500,000
23	\$238,079	\$1,350,000	\$500,000

VII. TOTAL COSTS BY FISCAL YEAR (PROJECT + OPERATING COSTS)

FY	Current Operating	New Operating	Project	Discount for Early Payment	Total
14	\$2,224,304	\$357,720	\$4,153,750	(\$395,000)	\$6,735,774
15	\$2,032,717	\$856,707	\$4,189,685	(\$315,000)	\$7,079,109
16	\$1,611,416	\$1,028,079	\$6,200,001	(\$610,000)	\$8,229,496
17	\$1,262,668	\$1,238,079	\$3,061,251		\$5,561,998
18	\$51,260	\$1,438,079	\$1,385,313		\$2,874,652
19	\$101,260	\$1,438,079	\$2,000,000		\$3,539,339
20	\$151,260	\$1,588,079	\$2,000,000		\$3,739,339
21	\$151,260	\$1,588,079			\$1,739,339
22	\$151,260	\$1,588,079			\$1,739,339
23	\$151,260	\$1,588,079			\$1,739,339

VIII. <u>FUNDING RECEIVED & FUTURE REQUESTS</u>

Project Funding:

The table below outlines the funding received for this project and the anticipated sources of future funding over the project's duration.

FY	Project Funding Source	Description	Amount Paid to Date	Future Amount to be Paid
14 - 16	Modernization Fund	See Description in text below table	\$9,930,000	
15	Tax Benefits	Revenue from increased tax collection due to partial implementation of the new system was used to pay Fast. See additional info in text below this table.	\$258,804	
16	Tax Benefits	Same as above	\$984,449	
16	Modernization Fund, Tax Benefits & Discounts	Future costs will be covered by a combination of these 3 sources with the specific amounts being TBD.		\$2,760,183
17	Modernization Fund, Tax Benefits & Discounts	Same as above		\$3,061,251
18	Modernization Fund, Tax Benefits & Discounts	Same as above		\$1,385,313
19	Modernization Fund, Tax Benefits & Discounts	Same as above		\$2,000,000
20	Modernization Fund, Tax Benefits & Discounts	Same as above		\$2,000,000
		Totals	\$11,173,253	\$11,206,747

The Tax Computer System Modernization Fund (the "Modernization Fund") was created in 2007 to use part of the enhanced revenue gained through modernization of processes at the Department of Taxes (the "Department") to reinvest in further modernization, including an integrated tax system. In Act 58 of 2015 there was an additional appropriation of \$15.5M to carry through FY 2024.

The Modernization Fund is the vehicle by which tax modernization projects pay for themselves – vendors are paid only after the Department uses the new tools to collect from taxpayers who otherwise would escape their tax liabilities.

The basic structure has remained where enhanced revenue from projects have been split 80/20 between the Modernization Fund and the General Fund. Prior to the VTax project, two modernization projects contributed to the Fund, a small data warehouse designed by the Department and a comprehensive data warehouse designed and installed by an experienced tax vendor, Revenue Solutions Inc. ("RSI"). RSI is paid from the Modernization Fund pursuant to its contract that runs through 2016. The main investment objective for the Modernization Fund is VTax, which itself will generate additional revenue necessary to pay the vendor under its contract.

An independent review of the FAST bid (i.e., the selected vendor), utilizing a cost-benefit analysis with very conservative assumptions, concluded that over the ten year life of the VTax project, Vermont will

realize \$36M in increased revenue over and above vendor payment. After FY 2024, the General Fund will reap the entire benefit of the Department's vastly improved capabilities to collect tax that is owed.

The increased tax revenue will be due to the generation of undiscovered and delinquent tax revenue and cost efficiencies derived from using the new Tax system. The new system has a proven track recorded in delivering these benefits in multiple states such as CA, MN and NM. Baselines for revenues were established by VDT prior to the start of the project. On a quarterly basis, VDT will assess actual revenue as compared to the baseline and use 80% of the additional revenue to make payments toward their obligation to the Vendor for the software and vendor services.

Funding for New Solution's Operating Cost:

The table below outlines the funding that has been received and the anticipated sources of future funding for the new solution's operating costs over its expected lifecycle.

FY	Operating Description		Amount Paid	Future Amount
	Funding Source		To Date	to Be paid
14-15	Modernization	To pay for FAST Maintenance &	\$750,000	
	Fund	Support		
16-19	Modernization	Same as above		\$4,150,000
	Fund			
20-23	General Fund	VDT Operational Budget to pay		\$5,400,000
		for Fast Maintenance & Support		
	Sub-Total	Sub-total of amounts payable to	\$750,000	\$9,550,000
		FAST		
14-16	Modernization	For Hardware Costs	\$464,427	\$278,079
	Fund			
17-19	Modernization	For Hardware Costs		\$ 714,237
	Fund			
20-23	General Fund	VDT Operational Budget for		\$952,316
		Hardware		
	Sub-Total	Sub-total of Hardware Costs	\$464,427	\$1,9446,632
		Totals	\$1,214,427	\$11,494,632

Breakdown of Amount Owed to FAST:

\$28,600,000 Cost of System plus Maintenance & Support through FY19

- \$ 5,400,000 Cost of Maintenance & Support through FY23
- \$10,680,000 Amount Paid from the Modernization Fund
- \$ 1,243,253 Amount Paid from Increased Tax Revenue
- \$1,320,000 Discounts Received for Early Payment

\$20,756,747 Due to FAST

\$7,206,747 for System Configuration **\$4,000,000** Holdback Payables **\$4,150,000** for Maintenance & Support FY16-19 **\$5,400,000** for Maintenance & Support FY20-23 **\$20,756,747**

Funding for Current Solution's Operating Cost:

The table below outlines the funding that has been received and the anticipated sources of future funding for the remaining life of the current solution.

FY	Operating	Description	Amount	Future
	Funding		Received	Request
	Source		To Date	Amount
14-23	General Fund	VDT Operational Budget	\$5,062,729	\$2,825,936

IX. RISKS

The biggest risk for this project is VDT staffing. VDT needs enough qualified staff to participate in this project and to maintain daily operations. VDT key staff are playing active roles in both. This risk is burnout from these constant demands over a four-year period (the project's duration) that could lead to staff turnover. In addition, VDT staffing decreased by ~8% in FY15 due to retirements and eliminated positions, which has further strained resources.

In deciding to pursue this project, VDT came to the conclusion that <u>not</u> moving forward posed greater risks:

- Tax payers were growing dissatisfied with the levels of service that VDT was able to provide including the lack of on-line services. VDT staff often had to keep customers on the phone while they checked two to three different systems in order to answer a question.
- It was becoming increasingly difficult to maintain systems that used outdated technology. Specifically, it is difficult to find and retain IT staff that are experienced with outdated computer languages.
- The State is missing out on revenue opportunities that improved technology can help them identify and collect.

X. PROJECT PERFORMANCE TREND

Project performance is measured by adherence to Scope, Schedule and Budget. Color indicators are used to show performance trends:

Green = On-target; Yellow = Significant issues with plan to resolve; Red = Significant Issues.

Monthly Performance Indicators by year since the start of the project:

	2012	2013	2014	2015
Scope				
Schedule				
Budget				

This project has been on-target for scope, schedule and budget for the entire duration of the project to date!

Sources of Information: VDT, Project Status Reports, the Project Charter, the Independent Review Report and the Annual Report on the Tax Computer System Modernization Fund (dated 11/13/15).

Agency of Education Reports



Project Name:	AOE VADR (Longitudinal Data System (SLDS)				
Report Creation Date: 1/4/16 Agency/Department:				Education	
Dollar Amount of Funding Request Coming to the Legislature this Year:				\$0	

I. PROJECT INFORMATION

This project is to procure and implement a Software as a Solution (SaaS) Longitudinal Data System (LDS) for the State. The LDS is needed to facilitate the collection of data in order to satisfy federal and state education data reporting requirements, as well as to provide education service providers the ability to track student progress over time, to identify and replicate educator practices that contribute to student success, and to generally use data to improve the education the state is providing each learner.

Currently, AOE meets state and federal reporting and operational requirements by data which is collected via distributed desktop Microsoft Access applications and Oracle web-based forms. These applications were developed by the IT Team at AOE and require substantial manual intervention and maintenance.

The VT AOE was awarded a 3-year \$4.95 Million grant from the US DOE in June, 2012. Due to extended procurement delays, VT AOE has been granted a no-cost extension through June, 2016 and it is expected that an additional extension will be requested and granted at the end of this year. The implementation of this cooperative agreement grant is overseen by the US DOE. The six deliverables to be achieved through this grant, via the associated Vermont Automated Data Reporting (VADR) project, are Deliverable 1: All K-12 Schools Participating in Automated Vertical Data Collection Process by June, 2016; Deliverable 2: Develop State-level Operational Data Store; Deliverable 3: All VT DOE Data Analysis Tool Data Loads Automated by June, 2016; Deliverable 4: Establish Enhanced Training Delivery System; Deliverable 5: All EdFacts Submission Files Capable of Being Automatically Generated by June, 2016; and Deliverable 6: Develop Growth Model Reporting Tool.

Solution Procurement Status:



II. BUSINESS VALUE

- 1. **Eliminate manual compilation of data by schools:** One of the goals of the VADR project is the automation of the school based data collections for data that originates in the school district Student Information Systems. Because this project involves integration with local school district student information systems, this work will eliminate the current manual effort by the schools to compile the data for state reporting.
- 2. Improve the availability of data to more effectively monitor student performance and education program efficacy: The integration will utilize a web services-based messaging protocol that has been developed specifically for schools, which is called the School Interoperability Framework (SIF) that will allow data to be updated more frequently at the State level. This information on student enrollment, participation in education programs, and performance outcomes could then not only be used to meet reporting requirements but could also be used to measure the efficacy of Vermont's education system and inform local practice.
- 3. Automate ~65% of AOE's current data collections workload: Not all the data that VT AOE collects originates in the local student information systems, but an estimated 65% of the current workload directly supports the data collections that this part of the project would help to automate. The reduction in effort will allow the AOE to shift from compliance based operations to provide more value-added analysis that will help education stakeholders evaluate the efficacy of education programs across the state.
- 4. Enable AOE to load and integrate data collected from third party sources: These third party data sources would include education-related information that is not captured in student information systems but is submitted to AOE through other data collections. Because other peripheral systems are generally not compatible with the School Interoperability Framework, the direct integration of these systems is not within the scope of the VADR project. That being said, the data, collected via other established protocols will be loaded into the Operational Data Store and associated data mart tables. It is the goal of AOE to work on integrations with these other peripheral systems in the future wherever possible.
- 5. Reduce risk by replacing the Education Data Warehouse (EDW) which is no longer supported by its vendor: The current EDW must be replaced because the company that purchased the original vendor has decided to discontinue this product. The SaaS LDS system being implemented via this project offers many reporting capabilities that are able to replace what was provided via the EDW. Additionally, AOE has identified a product that was developed by the Dell Foundation (Ed-Fi) that is offered to states at no charge. This Ed-Fi application can operate off the data mart tables within the ODS providing AOE with a low cost option to replace a valued resource for VT educators. The Ed-Fi application server would still need to be installed and mapped to the Ed-Fi data mart tables -but the cost of doing so will involve only the cost of a server and set up of the software. The VADR project will set in place and populate the underlying data tables that serve up Ed-Fi dashboards. This will allow the AOE and project governance stakeholders the ability to prioritize which dashboards should be implemented first.
- 6. Automate the compilation and generation of files required to meet US DOE federal reporting requirements: Submission of these required EdFacts files occurs throughout the year. This effort requires program staff to manually compile the data and an analyst in IT compiles the data in the required format required by US DOE. Much of AOE's effort will be streamlined by this project.

III. PROJECT MANAGEMENT APPROACH

The AOE Project Management/Technical Leadership role is contracted to Agilis Technology and Lisa Gauvin. AOE was fortunate to find Agilis Technology and Lisa Gauvin who brought with her knowledge of Vermont's educational environment and experience of what SLDS projects take to be successful. Per the Independent Review conducted as part of this project's initial approval process, "Project Management skill sets to be applied to this project appears strong given prior experience with projects of similar size and scope."

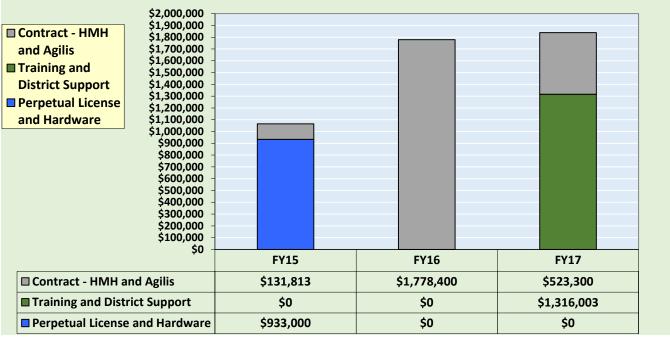
The selected Contractor providing the Software as a Service solution (SaaS) is Houghton Mifflin Harcourt (HMH). They are providing project management for their implementation teams who work closely with Agilis. The Independent Review offering additional information can be accessed via this <u>link</u>.

The project will be implemented in phases, with work on some deliverables occurring concurrently. This phased approach has allowed an agile approach to project deliverables. The work to migrate the EDW, initially scheduled to occur later in the project was prioritized to occur first as it became clear that the current tool was to be retired in FY15. At the same time, the business analysis and specification design of the vertical reporting aspects of the project have been running concurrently to ensure that the mapping of EDW data elements remains in sync with those elements to be collected via the vertical reporting solution. Prioritizing these deliverables first will allow the migration of the EDW data into its replacement environment, will allow local districts and their vendors time to review and implement necessary changes to their systems to align to the refined reporting specification, and will allow AOE and vendor project teams to move on to other project deliverables such as integrating third-party data sources, mapping and production of EdFacts reports, analysis related to the population of Ed-Fi data tables, and design and implementation of the growth model reporting tool. Timing of these other phases have been determined based on vendor resource availability and any other related project dependencies. Testing and acceptance of deliverables occurs as each phase is complete. Final User Acceptance Testing (UAT) will be conducted on all phases to ensure later phases implemented do not impact phases that are already operational. The next section on Schedule of Major Milestones reflects this phased approach.

IV. SCHEDULE OF MAJOR MILESTONES

Milestone	Target Date	Current Status
Project Start	5/6/2013	Done
Business Case Approved (IT ABC)	7/23/2013	Done
Project Charter	6/13/2014	Done
RFP Posted	7/26/2013	Done
Sign Vendor Contract	9/15/2014	Done
Project Planning and Initiation	11/7/14	Done
Software Delivery	2/25/15	Done
Current State Documentation	7/15/2015	Done
Detailed Implementation Plan	2/22/2016	In Progress
Services Infrastructure	6/13/2016	In Progress
EDW Migration	2/3/2016	In Progress
Vertical Reporting (VR) Specifications and Build	6/13/2016	In Progress
Additional Indicators Data Mart Build	2/16/2016	In Progress
EdFacts Build	3/18/2016	In Progress
ED-FI Build	4/6/2016	In Progress
Reportal Build	5/11/2016	In Progress
Growth Model Build	4/27/2016	In Progress
Final UAT	6/30/2016	Future
Prep for Pilot	6/30/2016	In Progress
Pilot	8/12/2016	Future
General Rollout	11/30/2016	Future
Project Complete	12/31/2016	Future

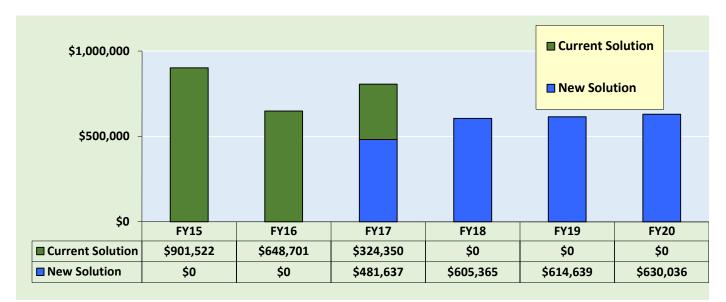
V. <u>ESTIMATED PROJECT COSTS</u>



- Implementation costs will be incurred FY15-FY17.
 - FY15 Total = \$1,064,813
 - FY16 Total = \$1,778,400
 - FY17 Total = \$1,839,303
 - Grand Total for Project Costs = \$4,682,516
- FY15 costs are actuals and for this report include
 - the one time purchase of perpetual license for edFusion software and hardware setup for \$933,000.
 - Contractor costs are reflected in above chart.
 - HMH (Solution vendor) = \$99,000
 - Agilis (Project Management/Technical Leadership vendor) = \$32,813
 - Other actual costs not in above chart include:
 - AOE effort = \$229,714
 - State Auditor = \$72
 - PMO Oversight = \$1,173
 - Travel = \$7160
- FY16 costs are project implementation estimates.
 - o Contractor estimated costs are reflected in above chart.
 - HMH = \$1,310,400
 - Agilis = \$468,000
 - Other estimated costs not in above chart include:
 - AOE effort = \$229,714
 - PMO Oversight = \$3,000
- FY17 costs are project implementation estimates.
 - Contractor estimated costs are reflected in above chart.
 - HMH = \$377,800 (includes return of retainage of \$268,000)
 - Agilis = \$145,500 (includes return of retainage of \$60,000)
 - Training and District Support are also funded by the grant. Estimates include:
 - A yet to be contracted training services for \$600,000
 - \$716,003 for costs associated with helping districts implement their components for the Automated Vertical Data Collection Process
 - Other estimated costs not in above chart include:
 - AOE effort = \$114,857

PMO Oversight = \$1,000

VI. ESTIMATED ANNUAL OPERATING COSTS



Current Operating Costs include:

- FY15 Operating Costs
 - AOE Salary Before as noted in Independent Review = \$648,701
 - EDW hosting and license costs = \$252,821
- FY16 Operating Costs
 - AOE Salary Before as noted in Independent Review = \$648,701
- FY17 Operating Costs
 - AOE Salary Before as noted in Independent Review = \$648,701/2 for half year operation

New Solution Operating Costs include:

- FY17 Operating Costs
 - HMH hosting/maintenance/support costs of \$366,780 per contract for the full year as some components are estimated to be operational July 1, 2016.
 - o AOE operating estimate of \$114,857 for half year operation
- FY18 Operating Costs
 - HMH hosting/maintenance/support costs of \$375,651 per contract
 - AOE operating estimate of \$229,714
- FY19 Operating Costs
 - HMH hosting/maintenance/support costs of \$384,925 per contract
 - AOE operating estimate of \$229,714
- FY20 Operating Costs
 - HMH hosting/maintenance/support costs of \$400,322 estimate based on 4% increase from FY19 price per contract's renewal pricing clause using the historical CPI-U Average Percent Change numbers for the Northeast Region provided by the Bureau of Labor Statistics.
 - AOE operating estimate of \$229,714

VII. TOTAL COSTS BY FISCAL YEAR (PROJECT + OPERATING COSTS)

FY	Current Operating	New Operating	Project	Total
15	\$901,522	0	\$1,064,813	\$1,966,335
16	\$648,701	0	\$1,778,400	\$2,427,101
17	\$324,350	\$481,637	\$1,839,303	\$2,645,290
18	0	\$605,365	0	\$605,365
19	0	\$614,639	0	\$614,639
20	0	\$630,036	0	\$630,036

VIII. FUNDING RECEIVED & FUTURE REQUESTS

<u>Project Funding</u>: The table below outlines the funding received for this project and the anticipated sources of future funding over the project's duration.

FY	Project Funding Source	Description	Amount Received to Date	Future Request Amount
15	Federal	SLDS Grant	\$1,064,813	\$0
16	Federal	SLDS Grant	\$1,778,400	\$0
17	Federal	SLDS Grant	\$1,839,303	\$0
Tota	als		\$4,682,516	\$0

<u>Funding for New Solution's Operating Cost:</u> The table below outlines the funding that has been received and the anticipated sources of future funding for the new solution's operating costs over its expected lifecycle.

FY	Operating Funding Source	Description	Amount Received To Date	Future Request Amount
17	State	AOE Effort State Funds *	\$0	\$57,428
17	Federal	AOE Effort Federal Indirect	\$57,429	\$0
17	Federal	Federal Indirect - Hosting/Support/Maintenance	\$366,780	\$0
18	State	AOE Effort State Funds *	\$0	\$114,857
18	Federal	AOE Effort Federal Indirect	\$114,857	\$0
18	Federal	Federal Indirect - Hosting/Support/Maintenance	\$375,651	\$0
19	State	AOE Effort State Funds *	\$0	\$114,857
19	Federal	AOE Effort Federal Indirect	\$114,857	\$0
19	Federal	Federal Indirect - Hosting/Support/Maintenance	\$384,925	\$0
20	State	AOE Effort State Funds *	\$0	\$114,857
20	Federal	AOE Effort Federal Indirect	\$114,857	\$0
20	Federal	Federal Indirect - Hosting/Support/Maintenance	\$400,322	\$0
Total	S		\$1,929,678	\$401,999

^{*} This reflects no increase in anticipated personnel costs that would result in an additional funding request. Improved efficiencies gained by this project will allow AOE to provide additional critical services including increasing efficiencies in other AOE operations and additional reporting and analysis to improve program performance and student outcomes.

<u>Funding for Current Solution's Operating Cost:</u> The table below outlines the funding that has been received and the anticipated sources of future funding for the remaining life of the current solution.

FY	Operating Funding Source	Description	Amount Received To Date	Future Request Amount
15	State	AOE Salaries	\$324,350	\$0
15	Federal	AOE Salaries – Federal Indirect	\$324,351	\$0
15	Federal	EDW Licensing and Hosting	\$252,821	\$0
16	State	AOE Salaries	\$324,350	\$0
16	Federal	AOE Salaries – Federal Indirect	\$324,351	\$0
17	State	AOE Salaries *	\$0	\$162,175
17	Federal	AOE Salaries – Federal Indirect	\$162,175	\$0
	Totals		\$1,712,398	\$162,175

^{*} This reflects no increase in anticipated personnel costs that would result in an additional funding request. Improved efficiencies gained by this project will allow AOE to provide additional critical services including increasing efficiencies in other AOE operations and additional reporting and analysis to improve program performance and student outcomes.

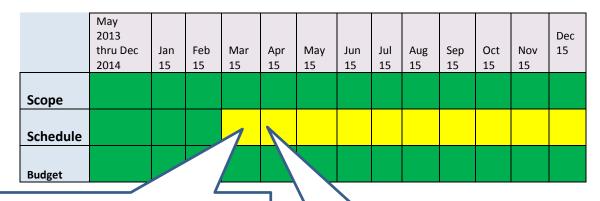
IX. PROJECT RISKS

The most significant risks to date are as follows:

- Procurement delays resulted in a schedule slippage. AOE requested, and received, a one- year
 extension of the federal grant. It is highly likely that another one-year extension will be granted, if
 needed.
- Vendor staffing issues resulted in additional schedule slippage. The Project Steering Committee, comprised of AOE and Vendor leadership, meets regularly to monitor the situation to ensure no additional delays will occur due to vendor staffing issues.

X. PROJECT PERFORMANCE TREND

Project performance is measured by adherence to Scope, Schedule and Budget. Color indicators are used to show performance trends: **Green** = On-target; **Yellow** = Significant issues with plan to resolve; **Red** = Significant Issues.



Mar '15 to Apr'15:

The project schedule turned yellow due to HMH's lack of identification of resources required to handle all areas included in contracted scope of work.

Apr '15 to Dec'15:

The project schedule remained yellow due to schedule delays in EDW migration, detailed services infrastructure plans and Vertical Reporting work and specifications.

TH	IE PROJECT									
Project Name	AOE Vermont	Child Nutriti	on System	Modernization Projec	t					
Agency	Education		Depart ment	Education	Report Date		1/06/2016			
Descript	The Vermont Agency of Education has had a contract for the development and implementation of the Child Nutrition Programs on line application and claiming system with the Colyar Consulting Group (CCG) since 2001. Due to a mandate from the former State CIO, the application was developed in Oracle versus CCG's standard SQL product line. The business problem is two fold: 1) the separate Oracle system is difficult to maintain (by both the vendor and the state), requiring contract amendments and extra resources every time a regulatory change is enacted and 2) the cost to maintain a state owned system is becoming more and more expensive, putting long term sustainability of the existing system up in the air. The State and vendor have agreed on terms to migrate the VT site to SQL/.Net and to a more sustainable Software as a Service delivery model. This migration will ensure that USDA regulation changes are applied to VT's SaaS site on a more timely basis and that the system will be hosted and maintained by the vendor, thus reducing State costs and ensuring long term sustainability.									
Project Phase		ecution		of Months Project has	-	SS	6			
	JSINESS VALUE TO BE	ACHIEVED								
Outd Comp	ated technology that i liance: The new solut	is difficult to s tion meets a _l	support, in	on will reduce risk to t nproving data or access unmet State or Federa	s security, etc.	·				
	FECYCLE INFORMATION									
	Lifecycle in Yrs. TIMATED 5 YEAR COS	20		Costs (total of all costs	over lifecycle)		\$3,710,350.00			
Fiscal Year	Project Costs	Funding	g Source fo ect Costs	or Operation	ng Costs	F	unding Source for Operating Costs			
FY16	\$329,350.00	State %: 8		\$69,0	00.00		%: 1.00 State %: 99.00			
FY17	\$0.00	State %: 0		\$165,6	600.00		%: 1.00 State %: 99.00			
FY18	\$0.00	State %:	e %: 0.00	\$165,6	500.00		%: 1.00 State %: 99.00			
FY19	\$0.00	State %: 0	.00	\$165,6	500.00		%: 1.00 State %: 99.00			
FY20	\$0.00	State %: 0	.00	\$165,6	500.00	State	%: 1.00 State %: 99.00			
PR	OJECT PERFORMANC									
Pe	rcentage of Time the I	Project has be	een Green				100%			
	rcentage of Time the I						0%			
	Percentage of Time the Project has been Red 0%									
	Project Performance Indicator as of this report date INDEPENDENT REVIEW REPORT ON EPMO WEBSITE? Yes									
	VIDEDENIDE NIT DEVIEM	V DEDODE ON		EDCITED			Yes			

Agency of Human Services Reports



THE PROJECT									
Project N	Project Name AHS HIE - Blueprint Clinical Registry								
Agency		Human Services	S	Department		Health Access	Report Date	1/06/2016	
		health outcon providers wor	The Vermont Blueprint for Health is a state-wide initiative to transform health care delivery, improve health outcomes, and enable Vermonters to receive well-coordinated, seamless care. Primary care providers work together with community health teams in a multidisciplinary approach to assess patients' needs and coordinate support services within a patient's community.						
Description	on	Physicians participating in the Blueprint for Health record a patient's health data in the Blueprint central clinical registry. Physicians with an electronic health record (EHR) system, enter the data in their HER, then transmit that data to the Blueprint registry through the Vermont Health Information Exchange (VHIE). Physicians without an EHR system enter their patients' data directly into the Blueprint registry via a web portal.							
		chronic condit the health of t	tions. their p	Practitioners a	re able ions th	to design better rough collaborat	interventions ar	atients, especially those with nd more effectively manage er care providers in their	
		contract with	Covisi ontrac	int ended 11/20 ctor Capital Hea	015. Th	ie current 3 yr pl	an is to migrate	t, and called DocSite. The DocSite to VITL for hosting d with MDM as subcontractor	
Project P	hase		nning		umber	of Months Project	has been in Prog	ress 7	
☐ Cost S ☐ Custor Custor ☐ Risk R ☐ Outda ☐ Compl	Savings: Omer Servicemer service eduction: attention technolisms.	e Improvement: e or services. Implementation plogy that is diffic	of the Imple Imple of the	ementation of the new solution wi support, improv	e new s ill reducting data	costs will be less the olution will result the risk to the State a or access security or Federal complis	in a new or impro (e.g., by replacing y, etc.	ved	
	Lifecycle ir		3	Lifecycle	e Costs	(total of all costs of	over lifecycle)	\$4,095,658.00	
		5 YEAR COSTS (F	Y16-20			<u>, </u>			
Fiscal Year	Proj	ect Costs	Fundii	ng Source for Pro Costs	oject	Operatin	g Costs	Funding Source for Operating Costs	
FY16	\$2,5	72 220 00		%: 15.00 tate %: 85.00		\$454,4	17.00	State %: 44.00 Non-State %: 56.00	
FY17	:	SO.00 ⊢		%: 0.00 tate %: 0.00		\$534,4	56.00	State %: 44.00 Non-State %: 56.00	
FY18	:	\$0.00		tate %: 0.00		\$534,4	56.00	State %: 44.00 Non-State %: 56.00	
FY19	:	\$0.00	Non-S	%: 0.00 tate %: 0.00		Not Pro	ovided	State %: 0.00 Non-State %: 0.00	
FY20		\$0.00	Non-S	%: 0.00 tate %: 0.00		Not Pro	ovided	State %: 0.00 Non-State %: 0.00	
		FORMANCE TRE							
Per	Percentage of Time the Project has been Green 40%								

60%

0%

Yellow

No

Percentage of Time the Project has been Yellow

Project Performance Indicator as of this report date

INDEPENDENT REVIEW REPORT ON EPMO WEBSITE?

Percentage of Time the Project has been Red

	15.000									
	IE PROJ		AUC UIE	VITI	Dovolonment					
Project N Agency	vame		n Service		Development Department	l	Health Access	Report Date		1/06/2016
Agency		пинна	1 Service	:5	Department		пеанн Ассезз	Report Date		1/00/2016
This is a yearly developement contract containing a suite of projects done with Vermont Information Technology Leaders (VITL). The contract includes projects that improve the quality of data being sent to VITL, initiatives that expand the number and type of data connections from healthcare provider organizations to VITL, and projects that expand the accessibility of VITL services and data by healthcare organizations and others.										
Project F	Phase		Exe	cution	Number	of Mo	onths Project has	been in Progre	SS	24
			TO BE A							
	_			•			total costs will b			
			-		mplementation	of the	new solution wi	Il result in a nev	or imp	roved
			services							
							I reduce risk to th		replac	ing
		_	-			-	ng data or access			
					ts a previously i	unmet	State or Federa	l compliance red	Juireme	nt.
			MATION	١						·
Solution	Lifecyc	le in		6	Lifecycle Cost	s (tota	l of all costs ove	r lifecycle)		\$6,183,539.00
Yrs.	TINANTI	ED E VE	AD COST	C /FV1/	5 20)					
ES	IIIVIAII	ED 5 YE/	AR COST	2 (FAT	5-20)					
Fiscal Year	Pro	oject Co	sts		nding Source fo Project Costs	or	Operatir	ng Costs	F	unding Source for Operating Costs
	1	40=		State	%: 21.00		\$0.	00	State	%: 0.00
FY16	\$1 ,	187,562	2.00	Non-S	State %: 79.00		Ş 0.	00	Non-	State %: 0.00
FV4.7	\$1	.068,806	5.00		%: 21.00		\$0.	00		%: 0.00
FY17	Ψ-,				State %: 79.00					State %: 0.00
FY18	Ś	961,925.	.00		%: 21.00		\$0.	00		%: 0.00
L110	, , , , , , , , , , , , , , , , , , ,	-,- -	-		State %: 79.00				-	State %: 0.00
FY19	\$8	365,732.	.00		%: 21.00		\$0.	00	-	%: 0.00
. 113					State %: 79.00		A-2			State %: 0.00
FY20	\$7	780,000.	.00		%: 21.00		\$0.	UU		%: 0.00
	OILCE) EDEAR	NAANGE		State %: 79.00				Non-	State %: 0.00
			MANCE							1000/
					as been Green					100%
					as been Yellow					0%

0%

Green No

Percentage of Time the Project has been Red

Project Performance Indicator as of this report date INDEPENDENT REVIEW REPORT ON EPMO WEBSITE?

Project Name:	AHS In	AHS Integrated Eligibility				
Report Creation	Date:	1/19/2016	Agency/Department:	Children & Family Services		
Dollar Amount of Year:	f Fundir	ng Request Coming t	to the Legislature this	\$0.00		

I. PROJECT INFORMATION

Description: Integrated Eligibility (IE) is the automation and standardization of benefit case management for the Health and Human Services (HHS) delivery system that includes screening, application, eligibility determination, and enrollment services. It is one of many projects identified within the Health Services Enterprise (HSE), to facilitate Vermont's transition from a stand-alone, program-centric approach to a person-centric philosophy supporting improved HHS delivery and outcomes. IE is a central component of HSE alongside Vermont Health Connect (VHC), Medicaid Management Information System (MMIS) and others, and it includes building and/or leveraging the sharable functionality that can be used across the HSE and other HHS assistance programs.

Current IE operations are performed on a legacy mainframe application called ACCESS. Objectives of the IE Project include the procurement of a new commercial off the shelf (COTS) solution and Vendor support to complete the implementation and transfer of the 43 currently managed programs (both healthcare and non-healthcare) from ACCESS onto the new system. Objectives also include maximizing the federal funding opportunities available from the Center for Medicare and Medicaid Services (CMS) to support the transition of healthcare programs and potential funding from eight other federal partners to support the non-healthcare programs.

To help ensure an implementation that meets both state and federal standards, the support of an Independent Validation and Verification (IV&V) Vendor will also be procured, where the IV&V vendor will validate the quality of the Solution Vendor deliverables and documentation.

Both IE Solution and IV&V Procurement Status:



Both IE Solution Implementation and IV&V Status:



II. BUSINESS VALUE

Increased efficiency:

- Improved timeliness for programs by automating current manual processes, such as notices sent during the application lifecycle.
- Improved business processes (i.e. significant reduction of redundant activities and eliminating State staff manual entry of applications).
- Web based solution with a rules engine that makes changes and additions of new programs easier and quicker; eliminating the time consuming workarounds currently performed.
- Real-time analytics and enhanced reporting will save staff time as much of this data extraction is currently done manually.
- Lower the Food and Nutrition Service (FNS) Case and Procedural Error Rate by reducing errors related to timeliness, notices, and application processing.
- Ability to model proposed policy changes to determine impact and costs.

Customer Service:

- A web based system enables customer self-service; to apply, make changes, renew, etc. on-line.
- Accurate analytics will also allow us to address root cause issues, tie treatments to outcomes, and assess the success rates of treatments or action taken, supporting performance based accountability.

Risk Reduction:

- Eliminating the programming workarounds removes the associated human and technical errors resulting from these manual efforts.
- Obsolete software in the current ACCESS System makes changes difficult and time consuming to complete. The new system eliminates the risk of sanctions due to non-compliance with regulations.

Compliance:

- The ability to mine data accurately and quickly in response to audits or requests from our federal partners will reduce non-compliance findings.
- The new environment is designed consistent with the Centers for Medicare and Medicaid Services
 (CMS) Medicaid Information Technology Architecture (MITA) and Seven Standards & Conditions to
 meet the goals of increasing electronic commerce and transitioning to a digital enterprise.

Technology:

• Deployed to leverage the Oracle Service-Oriented Architecture (SOA) technology currently within the HSE Platform. This will enable more flexibility in sharing services across multiple systems.

Cost Savings:

- The modern efficiencies of the new system will allow the State to capitalize by not refilling positions vacated by retiring personnel. This analysis assumes the State will not refill 17 percent of these vacated positions.
- The ACCESS Maintenance & Operations (M&O) costs attributable to the current system will no longer exist.
- Integrated noticing functionality will reduce Printing and Mailing costs, and the State will no longer need the ACCESS noticing servers.

III. PROJECT MANAGEMENT APPROACH

The Agency of Human Services (AHS) has established an HSE Portfolio Management Office (PMO) consistent with best practice for a portfolio of programs/projects of this size and scope and is led by a Director who reports directly to the AHS Secretary. The PMO consists of resources that perform within the following types of functional categories while ensuring compliance with statewide project management and architectural standards established by AHS and the Department of Information and Innovation (DII): program/project governance, direction and management; business and organizational strategy and execution; and common services (e.g. finance, interactions with federal partners and education/outreach).

The IE Project Team includes members of the HSE PMO, such as Certified Project Management Professional (PMP) Project Managers to identify and manage scope, schedule, and budget; Business Analyst professionals that elicit and document functional and technical requirements inclusive of federal business and information architecture frameworks; and professionals who specialize in vendor and contract management. Related methodologies and approaches toward similar projects have led these professions and their Team members in the development and use of industry standard project deliverables (many listed Section IV below), and deployed throughout the IE Project phases.

The approach to the project includes a rollout plan with smaller more manageable iterations due to the size and complexity of the project. Manageable iterations accounts for factors such as availability of the type and quantity of personnel resources, amount of funding, business needs, IT dependencies, etc.

IE Project Phases include:

Initiation:

- Review and approval of business case and initial cost analysis
- Agreement on scope and high level estimation of requirements, resources, timeline, initially identified risks and assumptions.

Planning:

- Publish a Request for Proposal (RFP), selection, review with Governance for approval.
- Independent Review, and signed contracts with chosen Vendors (contracts not yet completed).
- Vendor project plans and schedule for iterative deployment approach to be completed.

Executing:

• Iterative rollout and completion of shared services and 43 programs over several years (order yet to be determined).

Closing:

- Obtain final acceptance on all deliverables.
- Complete close out meeting/report, document lessons learned, archive project documents.
- Transition to Operations, initiate Service Level Agreements.

IV. SCHEDULE OF MAJOR MILESTONES

Milestone	Target Date	Current Status
Project Start	10/14/2013	Done
Business Case Approved (IT ABC)	8/17/2015	Done
Project Charter	10/22/2014	Done
RFP Posted	3/20/2014	Done
IE Independent Review Begins	10/27/2015	On Schedule
IV&V Contract to CMS	10/29/2015	Done
DDI Vendor On-Site Demo	11/5/2015	Done
IE Independent Review (IR) Completes	1/28/2016	On Schedule
DDI Contract Signed	TBD	Future
DDI Contractor Planning Phase	TBD	Future
Project Execution (specific phases of Execution	TBD	Future
are TBD)		
Project Complete	TBD	Future

Additional Milestones and dates will be determined once a vendor is selected.

V. <u>ESTIMATED PROJECT COSTS</u>

Estimated Project Costs are TBD. Procurement of the DDI vendor is currently in progress.

VI. ESTIMATED ANNUAL OPERATING COSTS

Estimated Annual Operating Costs are still TBD. Procurement is currently in progress.

VII. TOTAL COSTS BY FISCAL YEAR (PROJECT + OPERATING COSTS)

A full listing of estimated costs by fiscal year are not available at this time since procurement is currently in progress. See Section VIII for the amount of funds received and spent to date.

VIII. FUNDING RECEIVED & FUTURE REQUESTS

Project Funding Received and Spent to Date:

FY	Project Funding Source	Description	Amount Received	Amount Spent to Date
2013 -2015	Federal	CMS	37,032,356	37,032,356
2013- 2015	State	Capital Bill and Current Appropriations	3,697,984	3,697,984
2016	Federal	CMS	48,274,866	2,133,499*
2016	State	Capital Bill and Current Appropriations	7,015,610	213,350*
2017	Federal	CMS	45,814,213	0
2017	State	Capital Bill and Current Appropriations	5,463,211	0
		Total	\$147,298,240	\$43,077,189

^{*}As of 9/30/15

Breakdown of Federal vs. State Spend (as of 9/30/15):

Time Period	Federal Funds Spent	State Funds Spent	Total
Project to Date	\$ 39,165,855	\$ 3,911,334	\$43,077,189
YTD thru			
9/30/2015	\$ 2,133,499	\$213,350	\$2,346,849
2013 to 2015	\$ 37,032,356	\$3,697,984	\$40,730,340

Funding for New Solution's Operating Cost:

The table below outlines the anticipated funding sources of future funding for the new solution's operating costs over its expected lifecycle. Specific dollar amounts are TBD.

FY	Operating Funding Source	Description			
2019 - 2035	Federal	CMS, ACF, USDA			

IX. PROJECT RISKS

The most significant risks to date are as follows:

Financial:

The State has \$7.0 million across three one-time appropriations as of September 30, 2015. AHS received a commitment of \$5.5M through the Capital appropriation for FY17. AHS believes that it has sufficient one time funds available through these sources to fund the Medicaid programs and Food and Nutrition programs for FY16 and FY17 assuming federal participation in the building costs. Costs for FY18 and beyond will need to be managed by flexibility built into the contract to have decision points that allow the State to purchase the additional programs as funds become identified. The State cannot commit to a completion date in 2018 as represented on this form. Actual completion date and cost will need to be further refined through the contract negotiating process.

Complex Roles and Responsibilities Structure:

AHS and DII need to clearly allocate and determine accountability for tasks between business analysts, technical leads, project management, enterprise architecture, network engineering, desktop support, developers, testers, SMEs, program managers, technical leads, vendor managers, and contract manager. Strategy: Organizational Change Group tasked with clarifying roles and responsibilities via RASCI matrix based on MMIS work.

Technical Architecture:

The State will assume a huge financial risk if it enters into a contract without the multi-vendor sharing platform and the multiple applications in place. There are assumed and unclear assumptions around reusability by vendors and unclear responsibility for shared services within the project. At this point, we have not assessed the HSE hosting vendor's capability to implement other vendors' applications and it is difficult to ask them how exactly they would implement (and what the costs would be for) another vendor's IE solution. Strategy: The MMIS IV&V Vendor CSG, has been contracted with to develop an assessment of the technical platform, service orientation, and platform strategy. Their technical assessment report is currently under review.

X. PROJECT PERFORMANCE TREND

Project performance is measured by adherence to Scope, Schedule and Budget. Color indicators are used to show performance trends:

Green = On-target; Yellow = Significant issues with plan to resolve; Red = Significant Issues.

Monthly Performance Indicators: November 2013 to November 2015

	Oct 13	Nov 13	Dec 13	Jan 14	Feb 14	Mar 14	Apr 14	May 14	Jun 14	Jul 14	Aug 14	Sep 14	Oct 14	Nov 14	Dec 14	Jan 15	Feb 15	Mar 15	Apr 15	May 15	Jun 15	Jul 15	Aug 15	Sep 15	Oct 15	Nov 15	Dec 15
Scope	1																										
Schedule	2																3		4								
Budget	2																										

- 1. The Project's scope is in yellow due to its size and complexity.
- 2. The Project's budget and schedule is in yellow due to lack of approved funding.
- **3.** The project escalated a risk that the hosting environment needed for IE Development may not be available in time for the Systems Integration Vendor to begin work.
- **4.** April 7 HSE PMO announced a plan for ownership of common shared services, reducing the risk of them being unavailable for the SI Vendor work.

	HE PROJECT roject Name									
Agency	Ivaille		Services	Department	Health Access	Report Date	1/06/	/2016		
Agency						•				
Descript	The ACA requires all states to establish a Health Insurance Exchange (Exchange), an organized marketplace to help individuals, families, and employees obtain health insurance by facilitating a comparison of available options. Exchanges will offer quality health plans to individuals and employees.									
Project	Phase		Execution	Number	of Months Project ha	s been in Progres	SS	19		
		Е ТО ВЕ	ACHIEVED							
☐ Cost	Savings	: Over t	he lifecycle o	f the new solutio	n, the total costs will	be less than the c	urrent	solution.		
	_		•		of the new solution w					
			services.				٠			
⊠ Risk	Reduction	on : Imp	lementation	of the new soluti	on will reduce risk to	the State (e.g., by	replac	ing		
								0		
Outdated technology that is difficult to support, improving data or access security, etc. Compliance: The new solution meets a previously unmet State or Federal compliance requirement.										
LIFECYCLE INFORMATION										
Solution Lifecycle in										
Yrs.			5	5 Lifecycle Costs (total of all costs over lifecycle) Dollar Estimate Pending						
ESTIMA	TED 5 YI	EAR COS	TS (FY16-20)							
Fiscal Year		Project	Funding Source for Project Costs Operating Costs		rating Costs	Funding Source for Operating Costs				
	Dollar	Estimat	e Pending	State %:	Dollar Esti	mate Pending	State %:			
FY16				Non-State %:			Non-	State %:		
	Dollar	Estimat	Stimate Pending State %:		Dollar Esti	Dollar Estimate Pending		%:		
FY17				Non-State %:			Non-	State %:		
5)/40	Dollar	Estimat	e Pending	State %:	Dollar Esti	mate Pending	State	%:		
FY18				Non-State %: 0.			Non-	State %:		
F)/4.0	Dollar	Estimat	e Pending	State %: 0.00	Dollar Esti	mate Pending	State	%: 0.00		
FY19				Non-State %: 0.	00		Non-	State %: 0.00		
EV/20	Dollar	Estimat	e Pending	State %: 0.00 Dollar Estimate Pending		mate Pending	State	%: 0.00		
FY20				Non-State %: 0.	Non-	State %: 0.00				
			E TREND							
	Percentage of Time the Project has been Green 1%									
Percentage of Time the Project has been Yellow 1%										
			Project has be					1%		
Percenta	age of Ti	me the f	Project has be Project has be	en Red				98%		
<mark>Percenta</mark> Project P	age of Ti	me the I ance Ind	Project has be Project has be icator as of th							

THE PROJECT	THE PROJECT								
Project Name	DAIL DVR/ DBVI Case Management System								
Agency	Human Services	Department	Aging &	Report Date	1/06/2016				
			Independent Living						
Description	that replaces multiple capabilities. This new Division of Vocational all Federal requiremen	systems that a CMS will satisfy Rehabilitation nts for a moder	re on limited functionary the needs of both ma (DVR) and the Division on platform case manage	ality platforms an nagers and front for Blind and Vis gement system ar	management system (CMS) d have no inter-connectivity line staff and assure the ually Impaired (DBVI) meet not reporting mandates. eds for future programs.				
Project Phase	Planning	Number	of Months Project has	been in Progres	s 17				
BUSINESS VALL	IF TO BE ACHIEVED								

- ☑ **Cost Savings**: Over the lifecycle of the new solution, the total costs will be less than the current solution.
- ☑ Customer Service Improvement: Implementation of the new solution will result in a new or improved Customer service or services.
- ☑ **Risk Reduction**: Implementation of the new solution will reduce risk to the State (e.g., by replacing Outdated technology that is difficult to support, improving data or access security, etc.
- ☑ **Compliance**: The new solution meets a previously unmet State or Federal compliance requirement.

E Comp	El compilance. The new solution meets a previously animet state of reactar compilance requirement.										
LIFECYC	LIFECYCLE INFORMATION										
Solution Lifecycle in Yrs.)	Lifecycle Costs (tot	al of all costs over lifecycle)	\$15,677,889.41					
ESTIMA [*]	ESTIMATED 5 YEAR COSTS (FY16-20)										
Fiscal Year	Project Costs			nding Source for Project Costs	Operating Costs	Funding Source for Operating Costs					
_	. S		State	%: 21.00	¢0.00	State %: 0.00					

Year	Project Costs	Project Costs	Operating Costs	Operating Costs
		State %: 21.00	¢0.00	State %: 0.00
FY16	\$736,873.50	Non-State %: 79.00	\$0.00	Non-State %: 0.00
	\$736,873.50	State %: 21.00	\$93,178.50	State %: 21.00
FY17	FY17 \$/36,8/3.50	Non-State %: 79.00	\$95,178.50	Non-State %: 79.00
	\$0.00	State %:	\$186,357.00	State %: 21.00
FY18	Ş0.00	Non-State %: 0.00	\$180,337.00	Non-State %: 79.00
	\$0.00	State %: 0.00	\$186,357.00	State %: 21.00
FY19	Ş0.00	Non-State %: 0.00	\$180,337.00	Non-State %: 79.00
	\$0.00	State %: 0.00	\$186,357.00	State %: 21.00
FY20 \$0.00		Non-State %: 0.00	\$160,357.00	Non-State %: 79.00

PROJECT PERFORMANCE TREND					
Percentage of Time the Project has been Green	100%				
Percentage of Time the Project has been Yellow	0%				
Percentage of Time the Project has been Red	0%				
Project Performance Indicator as of this report date	Green				
INDEPENDENT REVIEW REPORT ON EPMO WEBSITE?	No*				

^{*}To be posted, currently in active procurement.

THE PROJECT									
THE PROJECT									
Project Name	DCF Fuel Payment Re-Structuring								
Agency	Human Services	Department	Children & Family	Report Date	1/06/2016				
			Services						
Description	The new system will require providers to enter the details of fuel disbursements at the current time and allow the state to pay the bills at the time of data entry. This is a State mandated project. It will provide cost benefits in a variety of ways: it will reduce the amount of staff time required to try and recoup the funds that the fuel providers have not claimed. It will also give the state the opportunity to receive interest on the Low Income Heating Assistance Program block grant, which has traditionally been something that the fuel providers have had the ability to do.								
Project Phase	Planning	Number	of Months Project has	been in Progres	s	14			
BUSINESS VALU	IE TO BE ACHIEVED								
	: Over the lifecycle of t	he new solutio	n, the total costs will be	e less than the cu	urrent solution.				
☑ Customer Se	ervice Improvement: Ir	nplementation	of the new solution wi	ll result in a new	or improved				
Customer se	rvice or services.								
☑ Risk Reducti	on: Implementation of	the new soluti	on will reduce risk to th	ne State (e.g., by	replacing				
Outdated te	chnology that is difficul	t to support, in	nproving data or access	security, etc.					
☐ Compliance:	The new solution mee	ts a previously	unmet State or Federal	compliance requ	uirement.				
LIFECYCLE INFO	RMATION								

Solution Lifecycle in Yrs.	20	Lifecycle Costs (total of all costs over lifecycle)	\$8,345,975.00
----------------------------	----	---	----------------

ESTIMATED 5 YEAR COSTS (FY16-20)

Fiscal Year	Project Costs	Funding Source for Project Costs	Operating Costs	Funding Source for Operating Costs
		State %: 80.00	ćo	State %: 0.00
FY16	FY16 \$13,880.00	Non-State %: 20.00	\$0	Non-State %: 100.00
	¢507.217.00	State %: 7.00	¢177 828 00	State %: 0.00
FY17	FY17 \$597,217.00	Non-State %: 93.00	\$177,828.00	Non-State %: 100.00
	¢0.00	State %:	6177 828 00	State %: 0.00
FY18	\$0.00	Non-State %: 0.00	\$177,828.00	Non-State %: 100.00
	¢0.00	State %: 0.00	\$146,204,00	State %: 0.00
FY19	\$0.00	Non-State %: 0.00	\$146,304.00	Non-State %: 100.00
	¢0.00	State %: 0.00	\$146 204 00	State %: 0.00
FY20	\$0.00	Non-State %: 0.00	\$146,304.00	Non-State %: 100.00

PROJECT PERFORMANCE TREND	
Percentage of Time the Project has been Green	100%
Percentage of Time the Project has been Yellow	0%
Percentage of Time the Project has been Red	0%
Project Performance Indicator as of this report date	Green
INDEPENDENT REVIEW REPORT ON EPMO WEBSITE?	Yes

Project Name:	DMH	DMH Electronic Health Record Project							
Report Creation Date: 1/7/16 Agency/Department: AHS-DMH									
Dollar Amount of Funding Request Coming to the Legislature this Year: \$1,061,520*									

^{*}Source of funding is remunerated by the equipment revolving fund, currently allocated, and requires no additional legislative requests or adjustments.

I. PROJECT INFORMATION

Description: The Vermont Mental health Department has contracted with Computer Programs & Systems, Inc. to provide a web-based contractor supported electronic healthcare records (EHR) system, called Thrive EHR, to serve the Vermont Pyschiatirc Care Hospital. The system will enable the hospital to have one integrated record for each patient containing all their physical, behavioral, pharmacy, labratory and dietary information. The Solution must be interoperable with Vermont Health Information Exchange (VHIE) through Vermont Information Technology Leader (VITL), 18 V.S.A. § 9352, and be certified for meaningful use. Interoperability describes the extent to which systems and devices can exchange data, and interpret that shared data.

Solution Procurement Status:



The Vermont Department of Mental Health (DMH) signed a contract on **12/30/15** Computer Programs and Systems, Inc.

Solution Implementation Status:



II. BUSINESS VALUE

Implementation of an EHR solution is expected to achieve the following objectives:

- 1. Integrate physical, behavioral, pharmacy, dietary and lab functionality into a single unified EHR solution.
- 2. Streamline and standardize workflow to increase patient care and decrease errors.
- 3. Implement quality improvement and operational efficiency programs made possible via data gathered through the system.
- 4. Improve the coordination of care by enhancing interoperability among the Vermont Psychiatric Care Hospital and external partners in care.
- 5. Maximize the integration of behavioral health care.
- 6. Meet Federal Health and Human Services requirements for Meaningful Use certification as required for all healthcare technology.
- 7. Interoperability (i.e., share and exchange data) with VHIE through VITL.
- 8. Automate report generation.
- 9. 24x7x365 support and service.

III. PROJECT MANAGEMENT APPROACH

The project is being managed by a certified Project Management Professional from the Agency of Human Services. The selected vendor has a named Project Manager (PM) who will be responsible for collaborating with the State PM and for managing the vendor's work and resources.

The project is estimated to take 10 months to complete. The work will be divided into 3 main phases: Phase 1: Following the kick-off meeting, the vendor will perform site evaluations to inform the set-up and configuration of the system. Concurrently, the work to set-up the overall technical infrastructure to support the system will be completed. This includes integration planning and implementation. Next, the focus will be on migrating the data on the current system to the new EHR. Integration and conversion will then be thoroughly tested.

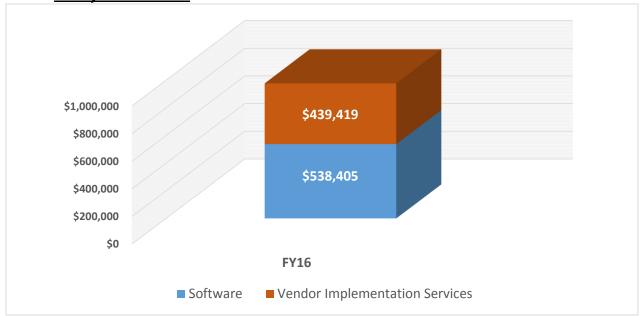
Phase 2: The general system configuration takes place in this phase, as well as testing and training. Phase 3: Go-Live occurs during this phase along with planning for the transition to operations and final user acceptance of the system.

The Independent Review report issued on 4/21/15 provides additional details and analysis on the project and selected vendor. It can be accessed on the Department of Information and Innovation's Enterprise Project Management Office's (EPMO) website at this page.

IV. SCHEDULE OF MAJOR MILESTONES

Milestone	Target Date	Current Status		
Project Start	January 2014	Done		
Project Charter	March 2015	Done		
RFP Posted	April 2014	Done		
Independent Review	May 2015	Done		
Sign Vendor Contract	December 30, 2015	Done		
Project Kick-Off Meeting	January 2016	Future		
Site Evaluation	January & February	Future		
	2016			
Implementation Phase 1 – Technical	March 2016	Future		
Infrastructure				
Data Conversion/Migration	March 2016	Future		
Integration Testing	April 2016	Future		
Implementation Phase 2 – General	April 2016	Future		
Installation				
General System Testing	April 2016	Future		
Training	April & May 2016	Future		
Implementation Phase 3 - Go Live	July 2016	Future		
Final User Acceptance	October 2016	Future		
Project Complete	October 2016	Future		

V. PROJECT COSTS



- Implementation costs will all be incurred in FY16.
- Total Project costs = \$977,824.

VI. ANNUAL OPERATING COSTS



• The contract for the new solution includes the option to renew Maintenance and Operations (M&O) support for FY21 & FY22.

VII. TOTAL COSTS BY FISCAL YEAR (PROJECT + OPERATING COSTS)

FY	Current Operating	New Operating	Project	Total
15	\$13,000	\$0	\$0	\$13,000
16	\$13,000	\$83,696	\$977,824	\$1,074,520
17	\$0	\$156,987	\$0	\$156,987
18	\$0	\$156,987	\$0	\$156,987
19	\$0	\$156,987	\$0	\$156,987
20	\$0	\$156,987	\$0	\$156,987
21	\$0	\$160,480	\$0	\$160,480
22	\$0	\$160,480	\$0	\$160,480

VIII. FUNDING RECEIVED & FUTURE REQUESTS

Project Funding:

The table below outlines the funding received for this project and the anticipated sources of future funding over the project's duration.

FY	Project Funding Source	Amount Received to Date	Future Request Amount
16	Global Commitment*	\$ 0	\$977,824*

^{*}Source of funding is remunerated by the equipment revolving fund, currently allocated, and requires no additional legislative requests or adjustments.

Funding for New Solution's Operating Cost:

The table below outlines the funding that has been received and the anticipated sources of future funding for the new solution's operating costs over its expected lifecycle.

FY	Operating Funding Source	Amount Received To Date	Future Request Amount
16	Global Commitment	\$0	\$83,696
17	Global Commitment	\$0	\$156,987
18	Global Commitment	\$0	\$156,987
19	Global Commitment	\$0	\$156,987
20	Global Commitment	\$0	\$156,987
21	Global Commitment	\$0	\$160,480
22	Global Commitment	\$0	\$160,480
	Totals	\$0	\$1,032,604

Funding for Current Solution's Operating Cost:

The table below outlines the funding that has been received and the anticipated sources of future funding for the remaining life of the current solution.

FY	Operating Funding	Amount Received	Future Request Amount
	Source	To Date	
15	Global Commitment	\$13,000	\$0
16	Global Commitment	\$13,000	\$0
	Totals	\$26,000	\$0

IX. PROJECT RISKS

The most significant risks for this project (based on impact and likelihood) are the following:

- Organizational Change: Implementation of this new system will require extensive organizational
 change that if not well planned for and managed, could impact the success of the project. To
 mitigate this risk, DMH has designated a subject matter expert (SME) for each individual module of
 the system. This person will be the lead from everything from configuration decisions, to training
 needs and communication.
- **Staffing:** Finding and retaining qualified personnel to meet minimum staffing requirements for the State hospital has been an on-going challenge. This project will cause even greater resource demands because it will take Subject Matter Experts (SMEs) and other key staff away from day to day hospital work to participate on the project.

Worth mentioning are some risks that this project will avoid:

- The complexity of developing a customized system for Vermont: By selecting a COTS (commercial off the shelf) solution with a proven track record, the DMH is greatly reducing the risk of project failure. As part of the configuration, the State will determine the appropriate settings for each data table, but no state-specific programming/customizations will be required. Risk to the State is reduced by using the contractor's hosted, out-of-the-box functionality which will also be supported by the vendor on-going.
- Issues trying to map and convert old system data: Another common risk with projects that require conversions is invalidated data. This is data that might have existed in the old system for years and is exposed during conversion testing. Clean-up, sometimes requiring extensive resources, is required before it can be converted. In this case, the State hospital data has all been reviewed and has been verified to be clean/conversion ready.

X. PROJECT PERFORMANCE TREND

Project performance is measured by adherence to Scope, Schedule and Budget. Color indicators are used to show performance trends:

Green = On-target; Yellow = Significant issues with plan to resolve; Red = Significant Issues.

Monthly Performance Indicators from the start of the project to the present:

	monthly i criticinance maistrates from the start of the project to the present.																							
	Jan'14	Feb'14	Mar'14	Apr'14	May'14	Jun'14	Jul'14	Aug'14	Sep'14	Oct'14	Nov'14	Dec'14	Jan'15	Feb'15	Mar'15	Apr'15	May'15	11,unr	11,115	Aug'15	Sep'15	Oct,12	ST, AON	Dec'15
Scope																								
Schedule																								
Budget																								

Project	DOC Inmate	e Healthcare Se	rvices Project						
Name Agency	Human Services	Departi	-	tions	Report Date	1/	06/2016		
agency						•	•		
Description	Current health ser provide health ser purchase/contract	vices to inmate	s in the State o	f Vermont. The	new vendor wi				
Project	Planning			ths Project has	been in		12		
Phase			ogress						
	NESS VALUE TO BE ACI						1		
	st Savings: Over the I								
	istomer Service Impro		ementation of t	the new solution	n will result in a	new or im	proved		
	istomer service or serv								
⊠ Ri	sk Reduction : Implem	entation of the	new solution	will reduce risk t	to the State (e.g	., by repla	cing		
Οι	utdated technology tha	at is difficult to s	support, impro	ving data or acc	ess security, et	С.			
⊠ Co	mpliance: The new so	olution meets a	previously unn	net State or Fed	eral compliance	requirem	ent.		
LIFEC	YCLE INFORMATION								
Solution									
ifecycle in	5	_	-	of all costs over		\$1.25	\$1,250,530.00		
rs.		lifecycle	e)			, , -			
ESTIN	MATED 5 YEAR COSTS ((FY16-20)							
Fiscal Year	Project Costs	Funding So Project (Operating	g Costs		ding Source for erating Costs		
		State %: 100.0	00	ć74 90	0.00	State %:	100.00		
Y16	\$71,8696.00	Non-State %:	0.00	\$74,80	8.00	Non-Stat	te %: 0.00		
	40.00	State %: 0.00		4=0 ==		State %:	100.00		
Y17	\$0.00	Non-State %:	0.00	\$78,55	8.00	Non-Stat	te %: 0.00		
	¢0.00	State %:		\$82,47	6.00	State %:	100.00		
FY18	\$0.00	Non-State %:	0.00	\$8 2, 47	6.00	Non-Stat	te %: 0.00		
	40.00	State %: 0.00		\$05.50		State %:	100.00		
Y19	\$0.00	Non-State %:	0.00	\$86,60	0.00	Non-Stat	te %: 0.00		
	4	State %: 0.00				State %:	100.00		
Y20	\$0.00	Non-State %:	0.00	\$90,93	0.00	Non-Stat	te %: 0.00		
PROJ	ECT PERFORMANCE T	REND							
	ntage of Time the Proj		reen				71%		
	ntage of Time the Proj						29%		
Perce	ntage of Time the Proj	iect has been Re	ed				0%		
	ntage of Time the Proj ct Performance Indicat						0% Green		

Yes

INDEPENDENT REVIEW REPORT ON EPMO WEBSITE?

Project Name: MMIS Care Management

Report Creation Date: 01/19/2016 **Agency/Department:** AHS- DVHA

Dollar Amount of Funding Request Coming to the Legislature this Year: \$0.00

There is no request to the Legislature in FY16 or FY17 for new funding. DVHA will manage within existing federal and state appropriations.

I. PROJECT INFORMATION

Description:

The Care Management project is one of the key projects within the Medicaid Management Information System (MMIS) Program. The MMIS program is an integral part of Vermont's Health and Human Services Enterprise (HSE).

This project will procure and implement a commercial off the shelf (COTS) technology solution that can be configured to support AHS programs in providing care management to Medicaid recipients. Care management activities include identifying and coordinating a variety of health and social services, such as managing chronic health conditions, mental health and substance abuse services, supports for pregnant women, children, and families, and long term services and supports for aging Vermonters and those with disabilities. Because people often require services from several AHS programs, a comprehensive system is needed to manage information from multiple sources and ensure integrated, consumer-focused care is provided to individuals and families.

The objectives of the MMIS Care Management (CM) Solution project are to acquire, design and implement a Care Management Solution for the entire Agency of Human Services enterprise to support individual and population based approaches to health management, beginning with the care management activities of the Vermont Chronic Care Initiative (VCCI). VCCI is a statewide program that provides intensive case management and care coordination services to eligible Medicaid members with one or more chronic conditions, focusing on improving health outcomes and reducing unnecessary health care system utilization.

To help ensure an implementation that meets both state and federal standards, the support of an Independent Validation and Verification (IV&V) Vendor will also be procured, where the IV&V vendor will validate the quality of the Solution Vendor deliverables and documentation.

Both Care Management Solution and IV&V Procurement Status:



eQHealth Solutions was the vendor selected through a competitive bid process to provide a cloud based software solution. The vendor is a non-profit health management and healthcare IT solutions company. The contract was signed on June 1, 2015.

Both Care Management Implementation and IV&V Status:



II. BUSINESS VALUE

Financial:

 Allow for evaluating the quality of care and cost-effectiveness of health services rendered across programs and the Agency.

Increased efficiency:

- It will support key care management processes, including case identification, predictive modeling and risk stratification, care management interventions (wellness, health risk management, case management, care coordination and disease management), and advanced analytics and reporting.
- Collecting, organizing and analyzing information in a safe and secure manner, optimizing workflows, and facilitating and strengthening the State's decision-making ability on health services.
- Enabling case managers, providers, and other involved partners to coordinate care and collaborate with each other and with members for improved health, safety and self-sufficiency.
- The system will capture and track care managers' activities as they work with consumers, such as conducting assessments, developing and implementing care plans, coordinating appointments with various care providers, and tracking consumers' progress toward achieving their goals.

Customer Service:

- The system will perform population analyses to help identify consumers who are eligible for and most likely to benefit from specific services.
- Help evaluate the effectiveness of various activities and interventions.
- Increase access to integrated information so that staff can work with members to identify appropriate services and connect them with those resources.
- Leverage population approaches to identify, conduct outreach, and serve populations and individual members who will benefit most from some form of care management intervention(s).
- Provide for enhanced oversight of direct services as well as specific programs.

Compliance:

- The Solution will comply with Centers for Medicare and Medicaid (CMS) Seven Conditions and Standards and CMS' Medicaid Information Technology Architecture (MITA) 3.0.
- It will support the Agency of Human Services' vision of an 'Agency of One' through sharing appropriate care management information across programs, divisions, and departments, and will help to change the paradigm from a program-centered service delivery system to a person-centered service delivery system.

The Independent Review offering additional information can be accessed **from the Enterprise Project Management Office** via this <u>link.</u>

III. PROJECT MANAGEMENT APPROACH

The Agency of Human Services (AHS) has established an HSE Portfolio Management Office (PMO) consistent with best practice for a portfolio of programs/projects of this size and scope and is led by a Director who reports directly to the AHS Secretary. The PMO consists of resources that perform within the following types of functional categories while ensuring compliance with statewide project management and architectural standards established by AHS and the Department of Information and Innovation (DII): program/project governance, direction and management; business and organizational strategy and execution; and common services (e.g. finance, interactions with federal partners and education/outreach).

The MMIS Care Management Project Team includes members of the HSE PMO, such as Certified Project Management Professional (PMP) Project Managers to identify and manage scope, schedule, and budget; Business Analyst professionals that elicit and document functional and technical requirements inclusive of federal business and information architecture frameworks; and professionals who specialize in vendor and contract management. Related methodologies and approaches toward similar projects have led these professions and their Team members in the development and use of industry standard project deliverables (many listed Section IV below), and deployed throughout the Project phases. With several projects within the MMIS Program, the position of Program Manager was also created, to interact with and oversee Project Management activities on all MMIS projects.

Due to an expiring contract, the system will be implemented first with the Vermont Chronic Care Initiative (VCCI), which provides case management and care coordination for Medicaid members at greatest risk for health complications and associated high health care costs. The care management system then will be extended in a phased approach to other AHS programs that provide care management for the Medicaid population. The timeline, project costs and on-going operating costs for the new solution are specific to the implementation with VCCI.

MMIS Care Management Project Phases include:

Initiation:

- Review and approval of business case and initial cost analysis
- Agreement on scope and high level estimation of requirements, resources, timeline, initially identified risks and assumptions.

Planning:

- Publish a Request for Proposal (RFP), selection, review with Governance for approval.
- Independent Review, and signed contracts with chosen Vendors.
- Vendor project plans and schedule for iterative deployment approach initiated.

Executing:

- Phase 1a Implementation of VCCI Release 1, going live with mandatory requirements 12/29/15, two days prior to end of incumbent vendor contract.
- Phase 1b and 1c Implement further iterative releases of VCCI and system features and functionality
- Phase 2 Implement release of Children's Integrated Services.
- Phase 3 To be determined.

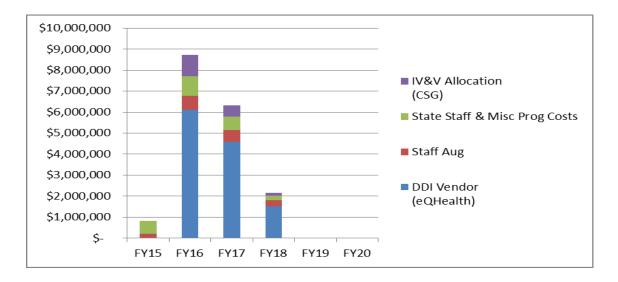
Closing:

- Obtain final acceptance on all deliverables.
- Complete close out meeting/report, document lessons learned, archive project documents.
- Transition to Operations, initiate Service Level Agreements.

IV. SCHEDULE OF MAJOR MILESTONES

Milestone	Target Date	Current Status
Project Start	8/27/2013	Done
MMIS Charter Approved	8/27/2013	Done
RFP Posted	2/24/2014	Done
Proposals Received	8/22/2014	Done
RFP Re-Posted	7/14/2014	Done
Second group of Proposals Received	9/23/2014	Done
Complete Proposal Review	10/31/2014	Done
Complete BAFO (Best and Final Offer with 2 Vendor Finalists	12/19/2014	Done
Conduct Orals and Demos	11/18/2014	Done
Complete Independent Review and Contract Negotiation Process and Sent Final Contract to CMS for Approval	3/23/2015	Done
Contract Signed	6/2015	Done
Kick-Off	6/17/2015	Done
VCCI- Release 1.01 UAT	12/24/2015	Done
VCCI- Release 1.01 Implementation	12/28/2015	Done
VCCI-Release 1.02 UAT	1/15/2016	Future
VCCI-Release 1.02 Implementation	2/15/2016	Future
VCCI-Release 1.03 UAT	2/15/2016	Future
VCCI-Release 1.03 Implementation	3/15/2016	Future
CIS (Children's Integrated Services) - Release 2.00 Implementation	TBD - 07/2016	Future
TBD - Release 3.00 Implementation	TBD - 01/2017?	Future
Project Complete		Future

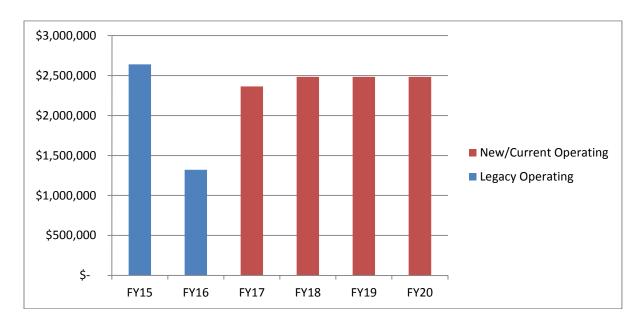
V. ESTIMATED PROJECT COSTS



	Care Project/DDI Costs												
Fiscal Year		DDI Vendor (eQHealth)		Staff Aug	S	tate Staff & Misc Prog Costs	IV&	V Allocation (CSG)		FY Totals			
FY15			\$	196,837	\$	629,350	\$	-	Ş	826,187			
FY16	\$	6,097,862	\$	686,400	\$	928,500	\$	997,523	\$	8,710,285			
FY17	\$	4,573,396	\$	582,400	\$	638,950	\$	512,469	\$	6,307,215			
FY18	\$	1,524,466	\$	291, 200	\$	214,093	\$	137,769	\$	2,167,528			
FY19									\$	-			
FY20									\$	- (
Sub-total	\$	12,195,724	\$	1,756,837	\$	2,410,893	\$	1,647,761	Ş	18,011,215			
Grand Total	Ş							18,011,215					

- Actuals were used in costs where applicable.
- The Design, Development, Implementation (DDI) Vendor (eQHealth) contract will expire in June 2018, which is why DDI costs are lower in FY18 and are not estimated for FY19 or 20.
- A federal funding requirement is to engage an Independent Verification & Validation (IV&V) vendor. One contract with this same vendor (CSG) is being used to provide IV&V services for multiple healthcare projects so the total amount was prorated in order to provide a cost specific to this project.
- Miscellaneous Program Costs include but are not limited to Independent Review, Specialized Programs Project (SPP), MMIS Program Leadership allocation, etc.
- Staff Augmentation (Aug) is the cost of utilizing a contractor PM for this project.
- FY19 and FY20 future rollout/implementations of Care Management TBD

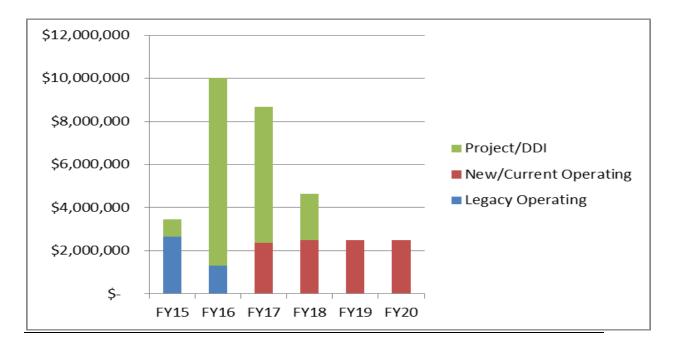
VI. ESTIMATED ANNUAL OPERATING COSTS



	Care Operational Costs											
FY	Legacy Operating	New/Current Operating	Total									
15	\$ 2,640,648	\$ -	\$ 2,640,648									
16	\$ 1,320,324	\$ -	\$ 1,320,324									
17		\$ 2,364,442	\$ 2,364,442									
18		\$ 2,484,000	\$ 2,484,000									
19		\$ 2,484,000	\$ 2,484,000									
20		\$ 2,484,000	\$ 2,484,000									
		Grand Total	\$ 13,777,414									

^{*} eQHealth went live for Phase 1 (R1.01) of VCCI in 12/2015. Phased release and no operational costs for FY16 anticipated.

VII. TOTAL COSTS BY FISCAL YEAR (PROJECT + OPERATING COSTS)



	Care Total Costs										
FY	Legac	y Operating		New/Current Operating		Project/DDI		Total			
FY15	\$	2,640,648	\$	-	\$	826,187	\$	3,466,835			
FY16	\$	1,320,324	\$	-	\$	8,710,285	\$	10,030,609			
FY17	\$	-	\$	2,364,442	\$	6,307,215	\$	8,671,657			
FY18	\$	-	\$	2,484,000	\$	2,167,528	\$	4,651,528			
FY19	\$	1	\$	2,484,000	\$	1	\$	2,484,000			
FY20	\$	-	\$	2,484,000	\$	-	\$	2,484,000			
Grand Total							\$	31,788,629			

VIII. FUNDING RECEIVED & FUTURE REQUESTS

Project Funding:

The table below outlines the funding received for this project and the anticipated sources of future funding over the project's duration.

FY	Project Funding Source	Description	Amount Received to Date	Future Request Amount
FY15	Centers for Medicare and Medicaid Services (CMS)	Federal financial participation (FFP) 90% match Part of the MMIS Program Implementation Advanced Planning Document (IAPD)	\$826,187	
FY16	CMS	FFP 90% match	\$7,839,257	
FY16	Departmental General Fund	State funding 10% match Part of the MMIS Program IAPD	\$871,029	\$0
FY17	CMS	FFP 90% match	\$5,676,494	
FY17	Departmental General Fund	State funding 10% match	\$630,722	\$0
FY18	CMS	FFP 90% match	\$1,950,775	
FY18	Departmental General Fund	State funding 10% match		\$216,751
		Total	\$17,794,464	\$216,751

Funding for New Solution's Operating Cost:

The table below outlines the funding that has been received and the anticipated sources of future funding for the new solution's operating costs over its expected lifecycle.

(NOTE: GC waiver funding presented here as gross calculations and no FFP calculations.)

FY	Operating Funding Source	Description	Amount Received To Date	Future Request Amount
17	Global Commitment (GC)	CMS approved Medicaid (1115) Waiver		\$2,364,442
18	Global Commitment (GC)	CMS approved Medicaid (1115) Waiver		\$2,484,000
19	Global Commitment (GC)	CMS approved Medicaid (1115) Waiver		\$2,484,000
20	Global Commitment (GC)	CMS approved Medicaid (1115) Waiver		\$2,484,000
		Total		\$9,816,442

Funding for Current Solution's Operating Cost:

The table below outlines the funding that has been received and the anticipated sources of future funding for the remaining life of the current solution.

FY	Operating Funding Source	Description	Amount Received To Date	Future Request Amount
15	Global Commitment (GC)		\$2,640,648	
16	Global Commitment (GC)	Current solution contract ended 12/31/2015	\$1,320,324	
		Total	\$3,960,972	

IX. PROJECT RISKS

The most significant risks to date are as follows:

Schedule:

The Care Management contract requires full functionality that meets the objectives of the contract and the system design by go-live dates. Looking at several key indicators, project estimations indicate that the DDI Vendor's ability to implement Phase 1 VCCI functionality of the system by 12/2015 is at significant risk. The ability to go-live with a Minimum Viable Product (MVP) is only an option if all critical functionality is installed and successfully tested prior to go-live. The impact of not having the critical functionality available with either a fully functional system or a MVP will result in the system not being able to go-live until the critical functionality is available. The current system contract ends 12/31/2015 and cannot be extended.

Working within the confines of a Corrective Action Plan (CAP) between the State and DDI Vendor, the Team successfully mitigated this risk by re-scoping Phase 1 of the project into multiple releases, with only the critical functionality in Release 1. This strategy has since proven to be successful with R.1.a go-live 12/29/2015.

Schedule:

The DDI Vendor has not been able to meet all initially outlined deliverables. The Project Team, with support from the IV&V Vendor will continue working with the Vendor to provide feedback on the corrective actions needed. Although the critical functionality has been deployed in Release 1.a, a significant risk remains that further iterations and phases will continue to be delayed and need rescoping/re-scheduling.

While the DDI Vendor has made many efforts to address and/or correct these issues highlighted in both the CAP and other feedback, the issues to date have led the Team and its Leadership to negotiate a revised payment schedule more aligned with actual delivery dates, and continues to ensure the State is not paying for services before they meet both State and Federal standards.

Resources:

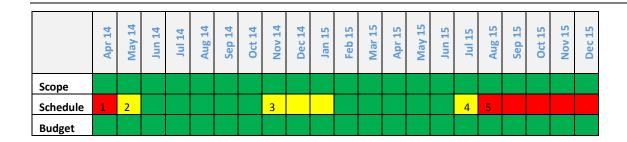
The Business Systems Analyst position was vacated 7/2015. There is a significant need for this position for the development of Technical strategies, including testing and verification of technical non-functional requirements. The available Team resources fill the void created while recruitment attempts continue. There is a risk that the resources may not have all the skills required, while putting an overall burden them to also maintain their other duties.

X. PROJECT PERFORMANCE TREND

Project performance is measured by adherence to Scope, Schedule and Budget. Color indicators are used to show performance trends:

Green = On-target; Yellow = Significant issues with plan to resolve; Red = Significant Issues.

Monthly Performance Indicators: April 2014 to December 2015



Monthly Performance Indicators: *April 2014* to *December 2015 – Note, prior to April 2014 status was reported through a combined MMIS status report.*

- **1.** APS Contract (the current vendor) expiration will occur prior to the implementation of the application. Addressed via a contract extension.
- **2.** SoV Staffing shortage. Business Analyst position open. Addressed via a Staff Augmentation Contract.
- **3.** Care Independent Review Delayed due to Lack of viable vendor bids, this put the implementation timeline at risk. Clarification of the CMS approval and review timeframe required. IR was rebid and clarification of CMS approval process and timeframe obtained.
- 4. Vendor Deliverables overdue and poor quality. CAP (corrective action plan) under development.
- 5. CAP Execution. Project will remain RED until CAP action items completed by Vendor.

Project Name: MMIS - Core Operations

Report Creation Date: 1/19/2016 Agency/Department: AHS- DVHA

Dollar Amount of Funding Request Coming to the Legislature this Year: \$0.00

There is no request to the Legislature in FY16 or FY17 for new funding. DVHA will manage within existing federal and state appropriations.

I. PROJECT INFORMATION

Description:

The Core Solutions project is one of the key projects within the Medicaid Management Information System (MMIS) Program. The MMIS program is an integral part of Vermont's Health and Human Services Enterprise (HSE). This project will procure and implement a commercial off the shelf (COTS) technology solution(s) that can replace the current legacy MMIS system and provider contact center. The MMIS system is used to process claims and make payments to providers (\$1B annually). Through a state managed RFP process, this Project Team will award one or more contracts to a new Core Operations vendor to support Medicaid operational functions compliant to and aligned with Vermont's HSE. Currently, five work/service streams are in scope as follows:

- 1. **Provider Management** The Provider Management functionality provides the ability to capture, manage, and maintain information for either the State's prospective or enrolled Providers and support the enrollment business processes. This area also supports the business processes involved in communications between the State and either the prospective or enrolled Providers. Communication management functions include, but are not limited to: Provider correspondence and notifications, outreach and education, and Provider appeal management and tracking.
- 2. Member Management The Member Management functionality supports the ability to capture, manage, and maintain information for either the State's prospective or enrolled Members and support the enrollment business processes. Functionality also supports the business processes involved in communications between the State and either the prospective or enrolled Members. Communication management functions include, but are not limited to: Member correspondence and notifications, outreach and education, and Member appeal tracking.
- 3. **Operations Management** The Operations Management functionality supports the activities required to establish benefits, authorize medical activities, process claims for payment and adjust claims after the fact— The Operations Management functionality supports the activities required to establish benefits, authorize medical activities, process claims for payment and adjust claims after the fact.
- 4. **Performance Management** (Data Analytics and Program Integrity) The Data Analytics work stream includes consideration of reporting and analytics across all processes, data and aspects of the MMIS across all work streams. Data Analytics also includes all of the highly specialized analytics and case tracking needs for Program Integrity and Provider Compliance.
- 5. Financial Management Financial Management functionality supports the ability to manage the financial services across State organizations and to manage multiple funds. The system will be the financial management system for all Medicaid-funded programs in Vermont, and ultimately for other Human Services programs too. The System will also need to be extensible to manage additional funds and programs as needed. There are currently a number of programs that are Statefunded, federally funded, or a blend of funding but processed through the current MMIS. In the future, and especially with the move to Single Payer, the range of programs supported and funding sources managed will increase.

To help ensure an implementation that meets both state and federal standards, the support of an Independent Validation and Verification (IV&V) Vendor will also be procured, where the IV&V vendor will validate the quality of the Solution Vendor deliverables and documentation.

Both Core Solution Implementation and IV&V Procurement Status:



II. BUSINESS VALUE

Financial:

- Enable more effective cost avoidance and cost recovery by maximizing the detection capabilities of fraud, waste and abuse.
- Limit further cost to maintain or update the current 30+ year old system.

Increased efficiency:

- Creates the ability to support multiple, evolving payment models.
- Enable an enterprise that supports integrated services, leading to improved customer experience.

Customer Service:

- The modernized system will provide faster and easier access to a broader range of information, improving analytics and the ability make adjustments in processing that will ultimately benefit both claimants and providers.
- It will support the Agency of Human Services' vision of an 'Agency of One' through sharing
 appropriate care management information across programs, divisions, and departments, and will
 help to change the paradigm from a program-centered service delivery system to a person-centered
 service delivery system.

Compliance:

- Enable compliance with all regulatory reporting and service delivery requirements.
- The Solution will comply with Centers for Medicare and Medicaid (CMS) Seven Conditions and Standards and CMS' Medicaid Information Technology Architecture (MITA) 3.0.
- The system will support support Act 48 (Vermont's healthcare reform law).

Technology:

 Will be deployed to leverage the Oracle Service-Oriented Architecture (SOA) technology currently within the HSE Platform. This will enable more flexibility in sharing services across multiple systems.

III. PROJECT MANAGEMENT APPROACH

The Agency of Human Services (AHS) has established an HSE Portfolio Management Office (PMO) consistent with best practice for a portfolio of programs/projects of this size and scope and is led by a Director who reports directly to the AHS Secretary. The PMO consists of resources that perform within the following types of functional categories while ensuring compliance with statewide project management and architectural standards established by AHS and the Department of Information and Innovation (DII): program/project governance, direction and management; business and organizational strategy and execution; and common services (e.g. finance, interactions with federal partners and education/outreach).

The MMIS Core Solutions Project Team includes members of the HSE PMO, such as Certified Project Management Professional (PMP) Project Managers to identify and manage scope, schedule, and budget; Business Analyst professionals that elicit and document functional and technical requirements inclusive of federal business and information architecture frameworks; and professionals who specialize in vendor and contract management. Related methodologies and approaches toward similar projects have led these professions and their Team members in the development and use of industry standard project deliverables (some listed Section IV below), and deployed throughout the Project phases. With several projects within the MMIS Program, the position of Program Manager was also created, to interact with and oversee Project Management activities on all MMIS projects.

MMIS Core Solutions Project Phases are only in their initial stages:

Initiation:

- Review and approval of business case and initial cost analysis
- Agreement on scope and high level estimation of requirements, resources, timeline, initially identified risks and assumptions.

Planning:

- Publish a Request for Proposal (RFP), selection, review with Governance for approval.
- Independent Review, and signed contracts with chosen Vendors (yet to begin).
- Vendor project plans and schedule (yet to be developed).

Executing:

- Phase 1 TBD (i.e. Implementation of solution)
- Phase 2 TBD (i.e. Implementation of Provider Contact Center services)

Closing:

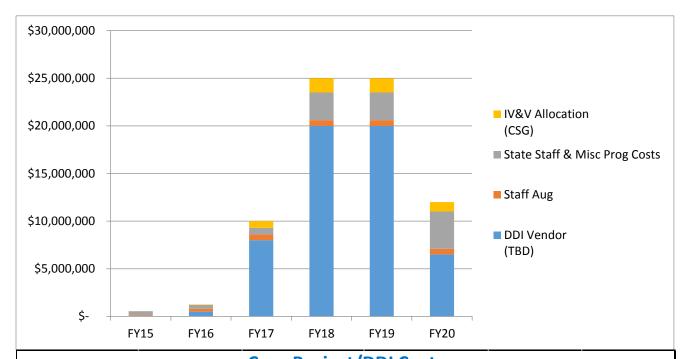
- Obtain final acceptance on all deliverables.
- Complete close out meeting/report, document lessons learned, archive project documents.
- Transition to Operations, initiate Service Level Agreements.

IV. SCHEDULE OF MAJOR MILESTONES

Milestone	Target Date	Current Status
Project Start	8/27/2013	Done
MMIS Charter approved	8/27/2013	Done
RFP's posted	6/30/2014	Done
Proposals received	9/11/2014	Done
Vendor selection	2016	In Progress
Vendor negotiations	TBD	Future
Contract signing (Solutions and IV&V Vendors)	TBD	Future
Implementation strategy and planning	TBD	Future
Core testing	TBD	Future
Core Solution go-live	TBD	Future
Provider Contact Center testing	TBD	Future
Provider Contact Center go-live	TBD	Future
Project Completion	TBD	Future

Additional Milestones and dates will be determined once a vendor is selected and an implementation approach and timeline is established.

V. ESTIMATED PROJECT COSTS



Core Project/DDI Costs										
Fiscal Year	I	ODI Vendor (TBD)		Staff Aug	S	tate Staff & Misc Prog Costs	IV8	&V Allocation (CSG)		FY Totals
FY15			\$	100,000	\$	450,000			\$	550,000
FY16	\$	500,000	\$	300,000	\$	407,000	\$	50,000	\$	1,257,000
FY17	\$	8,000,000	\$	600,000	\$	700,000	\$	700,000	\$	10,000,000
FY18	\$	20,000,000	\$	600,000	\$	2,900,000	\$	1,500,000	\$	25,000,000
FY19	\$	20,000,000	\$	600,000	\$	2,900,000	\$	1,500,000	\$	25,000,000
FY20	\$	6,500,000	\$	600,000	\$	3,900,000	\$	1,000,000	\$	12,000,000
Sub-total	\$	55,000,000	\$	2,800,000	\$	11,257,000	\$	4,750,000	\$	73,807,000
Grand Total	\$							73,807,000		
						_				

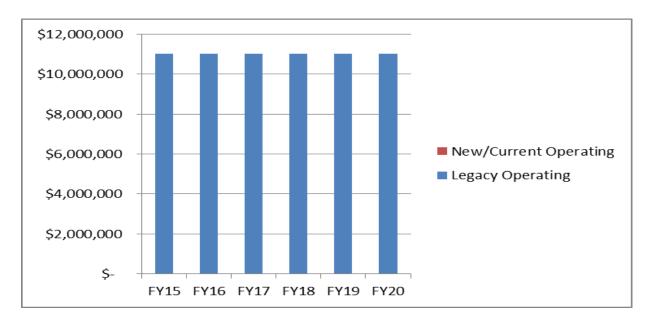
future fiscal years are all projections

^{*} IV&V was allocated by a ratio of overall program costs related to the overall cost of CSG contract

^{* &#}x27;Misc Prog Costs' - include but are not limited to Independent Review (IR), Specialized Programs Project (SPP), MMIS Program Leadership allocation, etc.

^{*} MMIS IAPD is funded two years at a time, we have secured funding for DDI/IV&V - staff aug and other T&M are currently funded through 2017

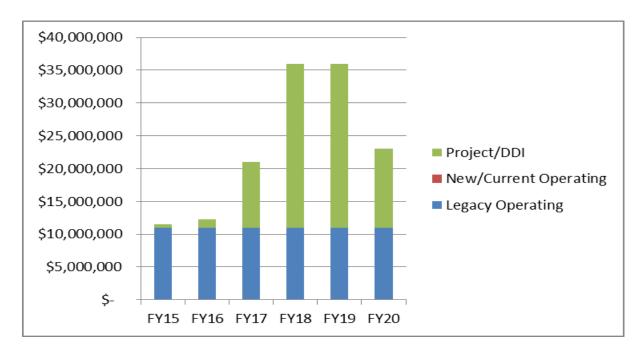
VI. ESTIMATED ANNUAL OPERATING COSTS



Core Operational Costs												
Legacy Operating	New/Current Operating		Total									
\$ 11,000,000		\$	11,000,000									
\$ 11,000,000		\$	11,000,000									
\$ 11,000,000		\$	11,000,000									
\$ 11,000,000		\$	11,000,000									
\$ 11,000,000		\$	11,000,000									
\$ 11,000,000		\$	11,000,000									
	Grand Total	\$	66,000,000									
	Legacy Operating \$ 11,000,000 \$ 11,000,000 \$ 11,000,000 \$ 11,000,000 \$ 11,000,000	Legacy Operating	Legacy Operating									

^{*} New/Current Operating costs will be adjusted once the new DDI vendor is under contract.

VII. TOTAL COSTS BY FISCAL YEAR (PROJECT + OPERATING COSTS)



Core Total Costs											
FY	Legacy Operating	New/Current Operating	Project/DDI	Total							
FY15	\$ 11,000,000	\$ -	\$ 550,000	\$ 11,550,000							
FY16	\$ 11,000,000	\$ -	\$ 1,257,000	\$ 12,257,000							
FY17	\$ 11,000,000	\$ -	\$ 10,000,000	\$ 21,000,000							
FY18	\$ 11,000,000	\$ -	\$ 25,000,000	\$ 36,000,000							
FY19	\$ 11,000,000	\$ -	\$ 25,000,000	\$ 36,000,000							
FY20	\$ 11,000,000	\$ -	\$ 12,000,000	\$ 23,000,000							
Grand Total				\$ 139,807,000							
* New/Current Opera	* New/Current Operating costs will be adjusted once the new DDI vendor is under contract.										

VIII. FUNDING RECEIVED & FUTURE REQUESTS

Project Funding:

The table below outlines the funding received for this project and the anticipated sources of future funding over the project's duration.

FY	Project Funding Source	Description	Amount Received	Future Request
			to Date	Amount
15	Centers for Medicare and	Federal financial participation (FFP) 90%	\$495,000	\$0
	Medicaid Services (CMS)	match. Part of the MMIS Program		
		Implementation Advance planning Document (IAPD)		
15	Departmental General	State funding 10% match	\$55,000	\$0
	Fund (GF)	Part of the MMIS Program IAPD		
16	CMS	FFP 90% match	\$1,131,300	\$0
16	Departmental GF	State funding 10% match	\$125,700	\$0
17	CMS	FFP 90% match	\$9,000,000	\$0
17	Departmental GF	State funding 10% match	\$1,000,000	\$0
18	CMS	FFP 90% match	\$22,500,000	\$0
18	Departmental GF	State funding 10% match	\$0	\$2,500,000
19	CMS	FFP 90% match	\$19,500,000	\$3,000,000
19	Departmental GF	State funding 10% match	\$0	\$2,500,000
20	CMS	FFP 90% match	\$8,000,000	\$2,000,000
20	Departmental GF	State funding 10% match	\$0	\$1,200,000
		Total	\$62,607,000	\$11,200,000

Funding for New Solution's Operating Cost*:

The table below outlines the funding that has been received and the anticipated sources of future funding for the new solution's operating costs over its expected lifecycle.

FY	Operating Funding Source	Description	Amount Received To Date	Future Request Amount
16	Global Commitment (GC)	CMS approved Medicaid (1115) Waiver	\$0	\$0
17	Global Commitment (GC)	CMS approved Medicaid (1115) Waiver	\$0	\$0
18	Global Commitment (GC)	CMS approved Medicaid (1115) Waiver	\$0	\$0
19	Global Commitment (GC)	CMS approved Medicaid (1115) Waiver	\$0	\$0
20	Global Commitment (GC)	CMS approved Medicaid (1115) Waiver	\$0	\$0
		Total	\$0	\$0

Note: The funding sources have been identified but not having selected a solution yet, it is too early in the project to estimate new solution operating costs.

Funding for Current Solution's Operating Cost:

The table below outlines the funding that has been received and the anticipated sources of future funding for the remaining life of the current solution.

FY	Operating Funding Source	Description	Amount Received	Future Request
			To Date	Amount
15	Global Commitment (GC)	CMS approved Medicaid (1115) Waiver	\$11,000,000	
16	Global Commitment (GC)	CMS approved Medicaid (1115) Waiver	\$11,000,000	
17	Global Commitment (GC)	CMS approved Medicaid (1115) Waiver		\$11,000,000
18	Global Commitment (GC)	CMS approved Medicaid (1115) Waiver		\$11,000,000
19	Global Commitment (GC)	CMS approved Medicaid (1115) Waiver		\$11,000,000
20	Global Commitment (GC)	CMS approved Medicaid (1115) Waiver		\$11,000,000
		Total	\$22,000,000	\$44,000,000

IX. PROJECT RISKS

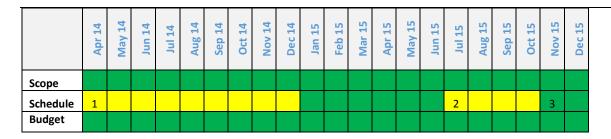
Resources:

Priority status has been issued to other HSE projects already underway. With limited State staffing resources available, there is a potential risk that adequate staffing may not be readily available when required for various project activities.

X. PROJECT PERFORMANCE TREND

Project performance is measured by adherence to Scope, Schedule and Budget. Color indicators are used to show performance trends:

Green = On-target; **Yellow** = Significant issues with plan to resolve; **Red** = Significant Issues. **Monthly Performance Indicators: April 2014** to **December 2015**



Monthly Performance Indicators: *April 2014* to *December 2015 – Note, prior to April 2014 status was reported through a combined MMIS status report.*

- 1. RFP publication was behind schedule and with an HP contract (incumbent vendor) expiring end of 2016 DDI timeframe is at risk. Risk closed when HP contract extended. IV&V Vendor not identified.
- 2. In response to the recent legislative memo requesting the realignment of the HSE Portfolio, MMIS Core and Contact Center schedules are undefined at this time. An HSE Portfolio Roadmap Team has been formed to address the impacts and make procurement and timeline recommendations to the Operations Steering Committee
- 3. The timeline was pushed out.

Project Name: MMIS PBM Pharmacy Benefits Management System

Report Creation Date: 1/19/2016 **Agency/Department:** AHS- DVHA

Dollar Amount of Funding Request Coming to the Legislature this Year: \$0.00

There is no request to the Legislature in FY16 or FY17 for new funding. DVHA will manage within existing federal and state appropriations

I. PROJECT INFORMATION

Description:

The Pharmacy Benefits Management System (PBMS) project is one of the key projects within the Medicaid Management Information System (MMIS) Program. The MMIS program is an integral part of Vermont's Health and Human Services Enterprise (HSE). The State of Vermont currently serves approximately 178,000 Medicaid members (which includes approximately 18,000 members "dually eligible" for Medicare and Medicaid) and approximately 12,000 Vermonters who are enrolled in Vermont's State Pharmaceutical Assistance Program (SPAP), known as VPharm. The VPharm provides supplemental coverage for income-eligible Vermonters who have a Medicare Part C or D Plan. The State's primary objective is to replace the current PBMS with a commercial off the shelf (COTS) technology solution that will support Vermont's pharmacy benefit programs in the areas of claims adjudication, call center operations (including prior authorization), utilization management, drug utilization review, benefit design, clinical support, rebate management, reporting and analytics. The Project Team is in the second phase of implementing PBMS to deliver those services.

To help ensure an implementation that meets both state and federal standards, the support of an Independent Validation and Verification (IV&V) Vendor will also be procured, where the IV&V vendor will validate the quality of the Solution Vendor deliverables and documentation.

Both PBMS and IV&V Procurement Status:



Goold Health Solutions (GHS) was the vendor selected through a competitive bid process to provide a cloud based software solution. The contract was signed on May 13, 2014.

Both PBMS Implementation and IV&V Status:



II. BUSINESS VALUE

Financial:

- The PBM system and services support the goals of the Department of Vermont Health Access' (DVHA) Pharmacy Benefits Programs, namely to assure access to and the availability of safe, efficacious, and clinically appropriate drug therapy at the lowest cost possible.
- The PBMS Contractor is responsible for research and recommendations to the State of sound clinical and fiscal policies that shall control the growth of pharmacy benefit expenditures.

Increased efficiency:

- PBMS will be closely integrated with Vermont's MMIS Core Operations Solution, which is an integral part of Vermont's Health and Human Services Enterprise (HSE).
- Improved features and functionality will reduce administrative burden of providers, beneficiaries, and the State.

Customer Service:

- It will increase access to integrated information so that staff can work with members to identify appropriate services and connect them with those resources.
- PBMS will supports innovative business techniques to ensure enhanced quality of care under the pharmacy benefit.

Compliance:

- The Solution will comply with Centers for Medicare and Medicaid (CMS) Seven Conditions and Standards and CMS' Medicaid Information Technology Architecture (MITA) 3.0.
- It will support the Agency of Human Services' vision of an 'Agency of One' through sharing appropriate care management information across programs, divisions, and departments, and will help to change the paradigm from a program-centered service delivery system to a person-centered service delivery system.
- The PBMS is designed to support the State's health reform efforts and payment reform models.

The Independent Review offering additional information can be accessed **from the Enterprise Project Management Office** via this <u>link.</u>

III. PROJECT MANAGEMENT APPROACH

The Agency of Human Services (AHS) has established an HSE Portfolio Management Office (PMO) consistent with best practice for a portfolio of programs/projects of this size and scope and is led by a Director who reports directly to the AHS Secretary. The PMO consists of resources that perform within the following types of functional categories while ensuring compliance with statewide project management and architectural standards established by AHS and the Department of Information and Innovation (DII): program/project governance, direction and management; business and organizational strategy and execution; and common services (e.g. finance, interactions with federal partners and education/outreach).

The MMIS Pharmacy Benefit Project Team includes members of the HSE PMO, such as Certified Project Management Professional (PMP) Project Managers to identify and manage scope, schedule, and budget; Business Analyst professionals that elicit and document functional and technical requirements inclusive of federal business and information architecture frameworks; and professionals who specialize in vendor and contract management. Related methodologies and approaches toward similar projects have led these professions and their Team members in the development and use of industry standard project deliverables (many listed Section IV below), and deployed throughout the Project phases. With several projects within the MMIS Program, the position of Program Manager was also created, to interact with and oversee Project Management activities on all MMIS projects.

The PBMS is being implemented in a phased approach, which includes:

Initiation:

- Review and approval of business case and initial cost analysis.
- Agreement on scope and high level estimation of requirements, resources, timeline, initially identified risks and assumptions.

Planning:

- Publish a Request for Proposal (RFP), selection, review with Governance for approval.
- Independent Review, and signed contracts with chosen Vendors.
- Vendor project plans and schedule for iterative deployment approach initiated.

Executing:

- Phase 1 Implementation Point of Sale (POS) pharmacy claims processing, and POS prior authorization (POS-PA/ePA), provider web portal (eWebs), Medication Therapy Management (MTM), and EHR prescribing (ePrescribing).
- Phase 2 Implement of Electronic Health Record (EHR) prior authorization (HER-PA).
- Phase 3 Certification.

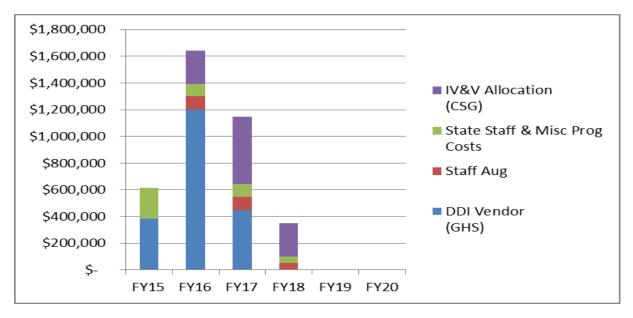
Closing:

- Obtain final acceptance on all deliverables.
- Complete close out meeting/report, document lessons learned, archive project documents.
- Transition to Operations, initiate Service Level Agreements.

IV. SCHEDULE OF MAJOR MILESTONES

Project Start	- / /	
	8/27/2013	Done
MMIS Charter Approved	8/27/2013	Done
RFP Posted	1/9/2014	Done
Contract submitted to CMS and SOV for expedited review	4/18/2014	Done
DII Independent Review	5/2/2016	Done
Sign Vendor Contract	5/13/2014	Done
Phase 1 Implemented - POS Live	1/1/2015	Done
ePA Implemented	2/26/2016	In-Progress
eWebs	6/16/2015	In-Progress
MTM	5/14/2016	In-Progress
ePrescribing	6/17/2016	In-Progress
Phase 2 Complete	6/24/2016	Future
EHR PA	8/8/2016	Future
Phase 3 Operations Complete	8/18/2016	Future
Certification	7/12/2016	Future
Project Complete		Future

V. <u>ESTIMATED PROJECT COSTS</u>



PBM Project/DDI Costs												
Fiscal Year	D	DI Vendor (GHS)		Staff Aug	S	tate Staff & Misc Prog Costs	IV8	V Allocation (CSG)	F	Y Totals		
FY15	\$	383,755			\$	232,217			\$	615,972		
FY16	\$	1,200,000	\$	100,000	\$	91,942	\$	250,000	\$	1,641,942		
FY17	\$	445,068	\$	100,000	\$	100,000	\$	500,000	\$	1,145,068		
FY18			\$	50,000	\$	50,000	\$	250,000	\$	350,000		
FY19									\$	-		
FY20									\$	-		
Sub-total	\$	2,028,823	\$	250,000	\$	474,159	\$	1,000,000	\$	3,752,982		
Grand Total	\$							3,752,982				
		·		·	_	·						

^{*} Actuals were used in these costs where applicable; current fiscal year contains a combination of actual and estimates; future fiscal years are all projections

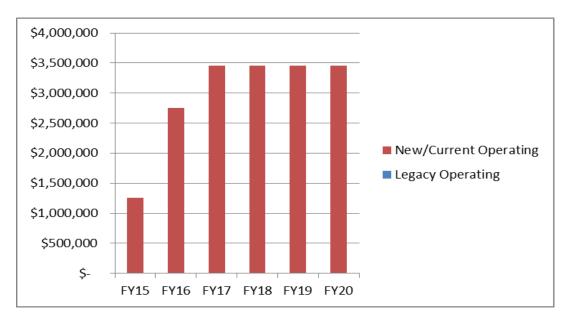
See the table in section VI for combined implementation and operational costs for Design,
 Develop and Implementation contractual obligations.

^{*} IV&V was allocated by a ratio of overall program costs related to the overall cost of CSG contract

^{* &#}x27;Misc Prog Costs' - include but are not limited to Independent Review, MMIS Program Leadership allocation, etc.

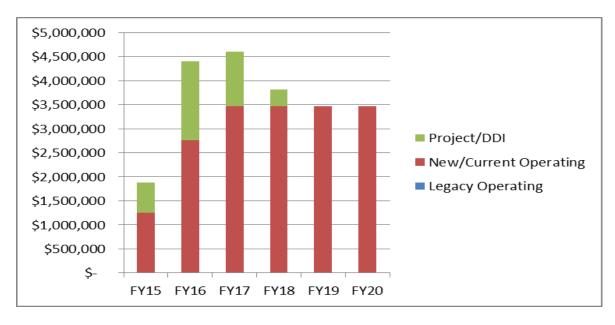
^{*} Due to DDI contract expiring 12/2017 there is a decrease DDI in with DDI planned to end 08/2016

VI. ESTIMATED ANNUAL OPERATING COSTS



	PBM Operational Costs												
FY	Legacy Operating		New/Current Operating		Total								
FY15		\$	1,257,000	\$	1,257,000								
FY16		\$	2,753,300	\$	2,753,300								
FY17		\$	3,461,063	\$	3,461,063								
FY18		\$	3,461,063	\$	3,461,063								
FY19		\$	3,461,063	\$	3,461,063								
FY20		\$	3,461,063	\$	3,461,063								
					·								
			Grand Total	\$	17,854,552								

VII. TOTAL COSTS BY FISCAL YEAR (PROJECT + OPERATING COSTS)



PBM Total Costs													
FY	Legacy Operating		New/Current Operating		Project/DDI		Total						
FY15	\$ -	\$	1,257,000	\$	615,972	\$	1,872,972						
FY16	\$ -	\$	2,753,300	\$	1,641,942	\$	4,395,242						
FY17	\$ -	\$	3,461,063	\$	1,145,068	\$	4,606,131						
FY18	\$ -	\$	3,461,063	\$	350,000	\$	3,811,063						
FY19	\$ -	\$	3,461,063	\$	-	\$	3,461,063						
FY20	\$ -	\$	3,461,063	\$	-	\$	3,461,063						
Grand Total						\$	21,607,534						

VIII. FUNDING RECEIVED & FUTURE REQUESTS

Project Funding:

The table below outlines the funding received for this project and the anticipated sources of future funding over the project's duration.

FY	Project Funding Source	Description	Amo	Amount Received to Date				Future Request Amount
FY15	Centers for Medicare and Medicaid Services (CMS)	Federal financial participation (FFP) 90% match Part of the MMIS Program Implementation Advanced Planning Document (IAPD)	\$	554,374.80	\$	-		
FY15	Departmental General Fund	State funding 10% match Part of the MMIS Program IAPD	\$	61,597.20	\$	-		
FY16	CMS	FFP 90% match		\$1,477,748		\$0		
FY16	Departmental General Fund	State funding 10% match		\$164,194		\$0		
FY17	CMS	FFP 90% match		\$1,030,561				
FY17	Departmental General Fund	State funding 10% match		\$114,507		\$0		
FY18	CMS	FFP 90% match		\$315,000				
FY18	Departmental General Fund	State funding 10% match				\$35,000		
FY19	CMS	FFP 90% match		\$0				
FY19	Departmental General Fund	State funding 10% match				\$0		
FY20	CMS	FFP 90% match		\$0				
FY20	Departmental General Fund	State funding 10% match				\$0		
TOTAL			\$	3,717,982.00	\$	35,000.00		

Funding for New Solution's Operating Cost:

The table below outlines the funding that has been received and the anticipated sources of future funding for the new solution's operating costs over its expected lifecycle.

FY	Operating Funding Source	Description	Amount Received To Date	Future Request Amount
15	Global Commitment (GC)	CMS approved Medicaid (1115) Waiver	\$1,257,000	
16	Global Commitment (GC)	CMS approved Medicaid (1115) Waiver	\$2,753,300	
17	Global Commitment (GC)	CMS approved Medicaid (1115) Waiver	\$3,461,063	
18	Global Commitment (GC)	CMS approved Medicaid (1115) Waiver		\$3,461,063
19	Global Commitment (GC)	CMS approved Medicaid (1115) Waiver		\$3,461,063
20	Global Commitment (GC)	CMS approved Medicaid (1115) Waiver		\$3,461,063
		Total	\$7,471,363	\$10,383,189

Funding for Current Solution's Operating Cost:

The table below outlines the funding that has been received and the anticipated sources of future funding for the remaining life of the current solution.

FY	Operating Funding Source	Description	Amount Received To Date	Future Request Amount
16			\$0.00	\$0.00
17			\$0.00	\$0.00
18			\$0.00	\$0.00
19			\$0.00	\$0.00
20			\$0.00	\$0.00
		Total	\$0.00	\$0.00

IX. PROJECT RISKS

The most significant risk to date:

Schedule:

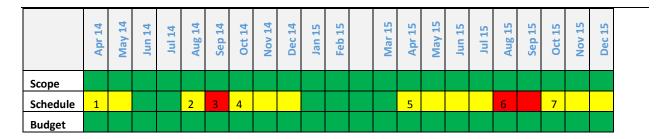
Work plan quality and slippage in the PBM schedule has been noted by the State Team and IV&V Vendor. State awaited a fully resourced, up to date plan for some time since identifying this issue with the Vendor as part of a Corrective Action Plan (CAP) approved in Oct, 2016. After finally receiving a version to review, the team found that it contains inaccuracies and needs updating while reflecting slippage of some activities. Until the Team can rely on a quality, consistently delivered, up to date schedule, the project is at risk of completing on time.

X. PROJECT PERFORMANCE TREND

Project performance is measured by adherence to Scope, Schedule and Budget. Color indicators are used to show performance trends:

Green = On-target; Yellow = Significant issues with plan to resolve; Red = Significant Issues.

Monthly Performance Indicators: April 2014 to December 2015



Monthly Performance Indicators: *April 2014* to *December 2015 – Note, prior to April 2014 status was reported through a combined MMIS status report.*

- 1. Contract Execution date at risk for two reasons: 1-CMS APD not approved by CMS; 2-IR review end date is extended until 5/2/14.
- 2. The contract amendment addressing the transition effort for the current PBM Vendor Catamaran, was incomplete. Catamaran has communicated that conversion data files would not be made available until an agreement was reached on the amendment language.
- 3. Delay of receiving the conversion files impacted the timeline. Mitigation strategies for the conversion files were reviewed and implemented.
- 4. Agreement with Catamaran reached for medical claim files, mitigations and contingencies developed for all other files. Delay has resulted in a compressed timeline; project will be yellow and any late milestone will impact implementation date of 1/1/2015.
- Three critical stabilization issues with impact to SOV remain open expending Project Manager Resources to resolve. This could have affected the Phase II DDI schedule. Late Phase I Deliverables and Phase II work plan affected accurate schedule management of DDI.
- 6. No approved Project Plan for Phase 2. Change in Vendor "Key" staff. The individual in the current "key" vendor staff position of Project Manager is being reassigned to another state's project. Lack of Standardized Reports from GHS and Access to these Reports.
- 7. Change in key staff, and standardized reports addressed. Project plan is under development with vendor PM.

THE PRO.									
Project N	lame			changes ICD10					
Agency		Human Serv	vices	Department	Healt	th Access	Report Date	1/06,	/2016
Descripti		Modifications to the existing Medicaid processes and systems to meet regulatory requirements existing and or forthcoming associated with the implementation of ICD10 (International Classification of Diseases 10 th Revision). The changes are expected to result in improved beneficiary information to providers and the ability to track healthcare services at a more granular level.							
Project P		Clos		Number	of Mo	nths Project	has been in Progr	ess	5 Years
		O BE ACHIEV							
Custo Custo Custo Custo Outda	mer Servion servion teduction:	ce Improvem ce or services Implementa cology that is	nent: Ir i. ation of difficul	nplementation the new soluti t to support, im	of the ion will nprovir	new solution reduce risk t	Il be less than the will result in a ne to the State (e.g., bees security, etc.	w or imp	oroved
			on mee	ts a previously	unmet	State or Fede	eral compliance re	quireme	ent.
	E INFORM								
Yrs.	Lifecycle i	n j	5	Lifecycle Cost	s (tota	l of all costs of	over lifecycle)		\$8,922,040.14
	ED 5 YEAF	R COSTS (FY1	6-20)						
Fiscal Year		ct Costs	Fui	nding Source fo Project Costs	or	Opera	ating Costs	F	unding Source for Operating Costs
FY16	\$560	,000.00		%: 10.00 State %: 90.00			\$0.00		%: 0.00 State %: 0.00
FY17	\$(0.00		%: 0.00 State %: 0.00			\$0.00		%: 0.00 State %: 0.00
FY18	\$(0.00	State Non-S	%: State %: 0.00			\$0.00		%: 0.00 State %: 0.00
FY19	\$(0.00		%: 0.00 State %: 0.00		:	\$0.00		%: 0.00 State %: 0.00
State %: 0.00 State				%: 0.00 State %: 0.00					
PROJECT	PERFORM	ANCE TREND		Julie 70. 0.00				14011-	0.000
		the Project h		n Green					100%
		the Project h							0%
Percentag	ge of Time	the Project h	nas bee	n Red					0%
		e Indicator as		<u> </u>					Green
INDEPE	NDENT RE	VIEW REPOR	RT ON E	PMO WEBSITE	?				No

THE PROJECT								
Project Name	VDH Starlims Lab In	VDH Starlims Lab Info System (Deployment and Automation)						
Agency	Human Services	Department	Health	Report Date	1/06/2016			
Description	Modernize critical State health Laboratory technologies and increase lab productivity and turnaround time. The Vermont Health Department selected Starlims (Laboratory Information Management System) in 2006 via an RFP process and have been continually implementing enhancements.							
Project Phase	Execution	Number	of Months Project has	been in Progress	9 years			
BUSINESS VALUE	TO BE ACHIEVED							
_								

- ☐ **Cost Savings**: Over the lifecycle of the new solution, the total costs will be less than the current solution.
- ☑ **Customer Service Improvement**: Implementation of the new solution will result in a new or improved Customer service or services.
- **Risk Reduction**: Implementation of the new solution will reduce risk to the State (e.g., by replacing Outdated technology that is difficult to support, improving data or access security, etc.
- ☑ Compliance: The new solution meets a previously unmet State or Federal compliance requirement.

Solution Lifecycle in Yrs. 10 Lifecycle Costs (total of all costs over lifecycle) \$2,683,921.00

ESTIMATED 5 YEAR COSTS (FY16-20)

Fiscal Year	Project Costs	Funding Source for Project Costs	Operating Costs	Funding Source for Operating Costs
		State %: 0.00	¢218 166 00	State %: 70.00
FY16	\$150,000.00	Non-State %: 100.00	\$218,166.00	Non-State %: 30.00
	¢100 000 00	State %: 0.00	¢248.466.00	State %: 70.00
FY17	\$100,000.00	Non-State %: 100.00	\$218,166.00	Non-State %: 30.00
	¢0.00	State %:	¢142 296 00	State %: 70.00
FY18	\$0.00	Non-State %: 0.00	\$143,286.00	Non-State %: 30.00
	ć0.00	State %: 0.00	Ć142 29C 00	State %: 70.00
FY19	\$0.00	Non-State %: 0.00	\$143,286.00	Non-State %: 30.00
	ćo 00	State %: 0.00	Ć142 29C 00	State %: 70.00
FY20	FY20 \$0.00	Non-State %: 0.00	\$143,286.00	Non-State %: 30.00

PROJECT PERFORMANCE TREND	
Percentage of Time the Project has been Green	0%
Percentage of Time the Project has been Yellow	88%
Percentage of Time the Project has been Red	12%
Project Performance Indicator as of this report date	Yellow
INDEPENDENT REVIEW REPORT ON EPMO WEBSITE?	No

THE PROJECT							
Project Name	VDH Women Infant Ch	VDH Women Infant Children (WIC) System Replacement/EBT Implementation					
Agency	Human Services	Human Services Department Health Report Date 1/06/2016					
Description	WIC is a supplemental nutrition prorgam for women, Infants and children. This project will replace the current Vermont Department of Health WIC information management system and implement an Electronic Benefit Transfer (EBT) solution to provide WIC benefits. A Congressional Mandate was enacted in 2010 requiring every State to have a WIC information management system capable of operating in an EBT environment.						
Project	Execution Number of Months Project has been in Progress 52						
Phase							
BUSINESS VAL	UE TO BE ACHIEVED						

- ☐ **Cost Savings**: Over the lifecycle of the new solution, the total costs will be less than the current solution.
- ☑ **Customer Service Improvement**: Implementation of the new solution will result in a new or improved Customer service or services.
- ☑ **Risk Reduction**: Implementation of the new solution will reduce risk to the State (e.g., by replacing Outdated technology that is difficult to support, improving data or access security, etc.
- ☑ **Compliance**: The new solution meets a previously unmet State or Federal compliance requirement.

LIFECYCLE INFORMATION			
Solution Lifecycle in Yrs.	5	Lifecycle Costs (total of all costs over lifecycle)	\$4,223,894.00

ESTIMATED 5 YEAR COSTS (FY16-20)

Fiscal Year	Project Costs	Funding Source for Project Costs	Operating Costs	Funding Source for Operating Costs
		State %: 0.00	\$127,643.00	State %: 0.00
FY16	\$1,085,945.00	Non-State %: 100.00	\$127,645.00	Non-State %: 100.00
	¢0.00	State %: 0.00	¢290 212 16	State %: 0.00
FY17 \$0.00	Non-State %: 0.00	\$389,312.16	Non-State %: 100.00	
	¢0.00	State %:	¢290 212 16	State %: 0.00
FY18	\$0.00	Non-State %: 0.00	\$389,312.16	Non-State %: 100.00
	¢0.00	State %: 0.00	¢290 212 16	State %: 0.00
FY19 \$0.00		Non-State %: 0.00	\$389,312.16	Non-State %: 100.00
	¢0.00	State %: 0.00 \$389,312.16		State %: 0.00
FY20	\$0.00	Non-State %: 0.00	\$303,312.1 0	Non-State %: 100.00

PROJECT PERFORMANCE TREND	
Percentage of Time the Project has been Green	100%
Percentage of Time the Project has been Yellow	0%
Percentage of Time the Project has been Red	0%
Project Performance Indicator as of this report date	Green
INDEPENDENT REVIEW REPORT ON EPMO WEBSITE?	Yes

Agency of Natural Resources Report



Project Name:	Enterpri	Enterprise Content Management System (ECMS)				
Report Creation Date: 1/15/2016		Agency/Department:	ANR/DEC			
Funding Requested: Not anticipated		\$ None				

I. PROJECT INFORMATION

Description:

This project is to procure and implement an Enterprise Content Management (ECM) System for the Agency of Natural Resources Department of Environmental Conservation's (DEC). The system will create an organized method for the storage, access, retention, and disposal of internal and external DEC documentation, including environmental permits and licenses.

Obtaining an ECM system is crucial to accomplishing Goal #1 within the DEC Strategic Plan for 2013-2015. The mission of the Vermont Department of Environmental Conservation (DEC) is to "preserve, enhance, restore, and conserve Vermont's natural resources, and protect human health, for the benefit of this and future generations." A significant portion of the work DEC plans to accomplish in the next few years is part of the Business Transformation Initiative. This will move towards more electronic permitting and records management while applying Lean concepts to evaluate inefficiencies in our work-flow and implement improvements.¹

Goal 1:

In all grant-making and permitting programs, implement continuous improvement methods that will systematically assess existing business practices for efficiency, transparency, and fairness, taking full advantage of advances in technology, without compromising our vision and statutory obligations to protect the environment.

Solution Procurement Status:



Solution Implementation Status:



II. BUSINESS VALUE

The ECMS suite will be crucial to the process of streamlining DEC's permitting, licensing, and certification programs. The ECMS will integrate with existing Agency web form and website technologies to receive documents and forms and leverage metadata from external tables.

The new system will help automate workflow processes thereby streamlining work in the permitting, licensing and certification programs. While this is not about getting more people to apply it is about obtaining more complete applications earlier in the process. This will reduce staff time spent as well as frustration for applicants when required to resubmit. In addition, requiring a more complete application upfront will reduce review time for staff and result in timelier processing.

¹ DEC Strategic Plan for 2013-2015, pages 1 and 5.

III. PROJECT MANAGEMENT APPROACH

Currently the project is in the vendor selection process within the project initiation phase. A Project Manager from DII with a focus on Enterprise Content Management (ECM) is managing the vendor selection process. Once a vendor is hired the project will be co-managed by a Project Manager employed by the vendor along with the ECM Project Manager from DII.

An Independent Review will be completed by a consultant once a vendor has been selected. The specific approach to how the ECM will be implemented (i.e., phases, etc.) will be determined once the solution and vendor are selected.

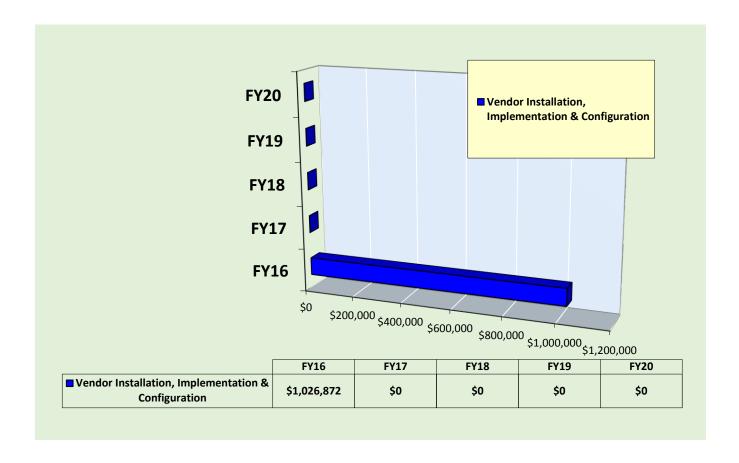
IV. SCHEDULE OF MAJOR MILESTONES

Milestone	Target Date	Current Status
Project Start		
Business Case Approved (IT ABC), Charter, RFPs	January 23, 2015	completed
Project Charter	June 1, 2015	completed
RFP Published	March 27, 2015	completed
Proposal Due	May 6, 2015	completed
Request for Best and Final Offer (BAFO) sent to Finalists*	September 18, 2015	completed
Finalist Reference Check Survey distributed by BGS	November 16, 2015	completed
Finalist Demonstrations	December 7 -11, 2015	completed
Identify finalist(s)	December 29, 2015	completed
Recommendation for Award	January 13, 2016	In progress
Independent Review Complete	March 31, 2016	Future
Contract Negotiation Period NOTE: Contract negotiations may occur during Independent Review period.	January 13, 2016 – March 31, 2016	Future
Notification of Award	March 31, 2016	Future
Contract Dates	March 31, 2016 – December 31, 2017	Future
Project Complete		Future

Additional Milestones will be determined once the solution and vendor are selected.

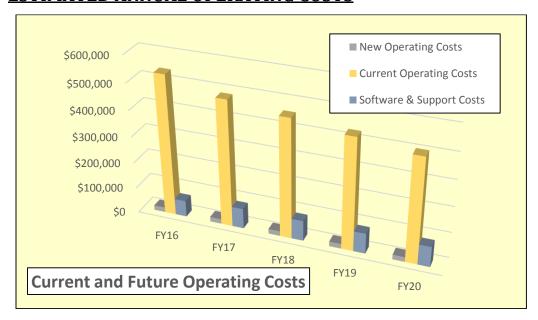
V. <u>ESTIMATED PROJECT COSTS</u>

Please note the following estimated project costs of \$1.03M are provided purely as estimates. These estimates, while based on current information, may not necessarily reflect the actual dollars that will be spent to implement the project solution. At this time, the proposal review team is currently working to identify the top vendors. The next step will be to move into contract negotiations.



- Implementation costs will be incurred FY16-17.
 - o FY16 Total = \$ 1,026,872

VI. ESTIMATED ANNUAL OPERATING COSTS²



Current Operating Costs include:

• 5 years of estimated cost for staff including licensure of existing solutions. Staffing costs are expected to decrease over the new solution lifecycle but not go away.

New Solution Operating Costs include:

- Maintenance and operations estimates for new solution
- Software and annual cost estimates include yearly support costs
 - FY16 Software & Support Total= \$63,524
 - FY17 Software & Support Total= \$78,849
 - FY18 Software & Support Total= \$79,206
 - FY19 Software & Support Total= \$79,387
 - FY20 Software & Support Total= \$79,387

VII. TOTAL COSTS BY FISCAL YEAR (PROJECT + OPERATING COSTS)³

FY	Current	New	Project	Totals
	Operating ⁴	Operating		
16	\$ 537,920	\$ 82,007	\$ 1,026,872	\$ 1,646,799
17	\$ 484,128	\$ 97,420		\$ 581,548
18	\$ 457,232	\$ 97,778		\$ 555,010
19	\$ 430,336	\$ 97,960		\$ 528,296
20	\$ 403,440	\$ 97,961		\$ 501,401

² All costs represented within this report are estimated. Actual costs will not be known until after a vendor is selected and a contract is negotiated.

³ All costs represented within this report are estimated. Actual costs will not be known until after a vendor is selected and a contract is negotiated.

⁴ Funding source is across the ANR/DEC budget and covers staff and licensure expenses.

VIII. FUNDING RECEIVED & FUTURE REQUESTS

<u>Project Funding:</u> The table below outlines the funding received for this project and the anticipated sources of future funding over the project's duration. Federal funds have already been obtained and combined with existing special funds also already obtained there is \$1.5 million allocated for the project.

FY	Project Funding	Description	Amount	Future
	Source		Received	Request
			to Date	Amount
16	Federal Funds	Existing one-time Federal funds already obtained	\$1.3M	NA
16	Special Funds	Existing one-time balance of Special funds (permit	\$0.2M	NA
		fee) available for allocation for this purpose		
		TOTALS	\$1.5M*	\$ 0

^{*}This is the amount available to spend on the project. It exceeds the current estimated project cost, but a vendor has not yet been selected so actual project costs are still an unknown.

<u>Funding for New Solution's Operating Cost</u>: The following table outlines the funding received and the anticipated sources of future funding for the new solution's operating costs over its expected lifecycle. Existing special funds have already been accumulated from permitting fees to cover project related operating costs.

FY	Operating Funding Source	Description	Amount Received To Date	Future Request Amount
16	Federal Funds	Existing one-time Federal funds already obtained	\$ 82,007	NA
17	Federal Funds	Existing one-time Federal funds already obtained	\$ 97,420	NA
18	Federal Funds	Existing one-time Federal funds already obtained	\$ 97,778	NA
19	Federal Funds	Existing one-time Federal funds already obtained	\$ 97,960	NA
20	Federal Funds	Existing one-time Federal funds already obtained	\$ 97,961	NA
		TOTALS	\$ 473,126	\$ 0

Funding for Current Solution's Operating Cost: The table below outlines the funding that has been received and the anticipated sources of future funding for the remaining life of the current solution. The costs reflected in the following chart are mainly attributable to staff labor for existing staff, who in their current job duties/functions, are performing this work that would begin to be automated through ECMS. The request for funding is simply reflecting the DEC routine annual budget process/request (with existing related funding) which includes these staff and their related salary/benefit costs for those future years. You'll note that we project that we would start to divest from staff costs related to this work in those out years as we shift from a current manual work process to an ECMS environment. This would allow ANR/DEC to refocus staff time to higher value program work/needs respectively.

FY	Operating Funding	Description		Amount	Future
	Source ⁵			Received	Amount to be
				To Date	Received
16	Existing budget	Funding source is ANR/DEC budget		\$ 537,920	NA
17	Existing budget	Funding source is ANR/DEC budget		\$0	\$484,128
18	Existing budget	Funding source is ANR/DEC budget		\$0	\$457,232
19	Existing budget	Funding source is ANR/DEC budget		\$ 0	\$430,336
20	Existing budget	Funding source is ANR/DEC budget		\$0	\$403,440
	<u>-</u>	Т	TOTALS	\$ 537,920	\$1,775,136

⁵ Funding source is across the ANR/DEC budget and covers staff and licensure expenses.

_

IX. PROJECT RISKS

Project risks are unknowns or uncertainties that may be categorized as good or bad. Good (positive) risk provides opportunity while bad (negative) risk is often viewed as a threat. The most significant project risks to date include:

- 1. Proposed budget for project is identified, but final costs are yet to be determined.
- Timeline Due to considerable demands outside of the Project, Team members may find it challenging to meet timelines. Project Sponsorship maintains there is a degree of flexibility in regard to the project schedule. Once the vendor is selected the timeline will become more important to maintain.
- 3. Anticipated response to project success from business may result in increased appetite for business process improvements ultimately leading to potential scope creep. This risk will be mitigated by having a formal change request process in place.
- 4. Leadership Change If there is a change to DEC and/ or ANR leadership the project may be at risk unless strong project support is developed at the Division management level, Department business offices level. Working to promote staff champions will help mitigate this risk.

X. <u>PROJECT PERFORMANCE TREND</u>

Project performance is measured by adherence to Scope, Schedule and Budget. Color indicators are used to show performance trends:

Green = On-target; Yellow = Significant issues with plan to resolve; Red = Significant Issues. Monthly Performance Indicators: March 2016 to January 2017

	Mar'15	Apr'15	May'15	Jun'15	Jul'15	Aug'15	Sep'15	Oct'15	Nov'15	Dec'15	Jan'16
Scope											
Schedule											
Budget											

Agency of Transportation Reports



Agency Transportation Department Central Garage (AOT) The objective of this solicitation is to establish a contract to design, install, integrate and test a comprehensive software system (the "Yestem") that functions comprehensive software system (the "Yestem") that functions central Advanced Transportation Management System software, a regional Traveler Information System (TIS) and a "Data Fusion Hub" for the primary purpose of consolidation of ATMS and TIS data. The System shall be a state-of-the-art system that meets NHDOT, Trans and MaineDOT specific requirements for functionality, security, and interoperability with other systems. VTrans will enter into a MOMA with NHDOT for their portion of the contracted services and costs. Project Execution Number of Months Project has been in Progress BUSINESS VALUETO BE ACHIEVED Cost Savings: Over the lifecycle of the new solution, the total costs will be less than the current solution. Customer Service myrovement: Implementation of the new solution will reduce risk to the State (e.g., by replacing Outdated technology that is difficult to support, improving data or access security, etc. Compliance: The new solution meets a previously unmet State or Federal compliance requirement. IFFECYCLE INFORMATION Solution Lifecycle in 20 Lifecycle Costs (total of all costs over lifecycle in Yrs. ESTIMATED 5 YEAR COSTS (FY16-20) Fiscal Project Costs Funding Source for Project Costs State %: 0.00 Non-State %: 0	THE P	PROJECT										
Transportation Department (AOT) The objective of this solicitation is to establish a contract to design, install, integrate and test a comprehensive software system (the "System") that includes central Advanced Transportation Management System software, a regional Traveler Information System (TIS) and a "Duat Fausion Hub" for the primary purpose of consolidation of ATMS and TIS data. The System shall be a state-of-the-art system that meets NHDOT, Virans and MaineDOT specific requirements for functionality, security, and interoperability with other systems. Virans will enter into a MOMA with NHDOT for their portion of the contracted services and costs. Project Execution Number of Months Project has been in 26 Project Cost Savings: Over the lifetycle of the new solution, the total costs will be less than the current solution. Customer Service Improvement: Implementation of the new solution will result in a new or improved Customer service or services. Risk Reduction: Implementation of the new solution will reduce risk to the State (e.g., by replacing Outdated technology that is difficult to support, improving data or access security, etc. Compliance: The new solution meets a previously unmet State or Federal compliance requirement. LIFECYCLE INFORMATION Solution Lifecycle In Young State %: 0.00 FY16 \$0.00 State %: 0.00 Non-State %: 0.00 Non-State %: 0.00 Non-State %: 0.00 State %: 0.00 Non-State %: 0.00 Non-State %: 0.00 State %: 0.00 Non-State %: 0.00 State %: 0.00 State %: 0.00 State %: 0.00 Non-State %: 0.00 Non-Sta	Project Name	AOT Advanced Tra	ansportation Mgmt. S	ystem (NH, VT & ME)/	511 Phone Syst	em/CARS						
comprehensive software system (the "System" that includes central Advanced Transportation Management System software, a regional Traveler Information System (TIS) and a "Data Fusion Hub" for the primary purpose of consolidation of ATMS and TIS data. The System shall be a state-of-the-art system that meets NHDOT, VTrans and MaineDOT specific requirements for functionality, security, and interoperability with other systems. VTrans will enter into a MOMA with NHDOT for their portion of the contracted services and costs. Project Execution Number of Months Project has been in Progress BUSINESS VALUETO BE ACHIEVED Cost Savings: Over the lifecycle of the new solution, the total costs will be less than the current solution. Customer Service improvement: Implementation of the new solution will result in a new or improved Customer service or services. Risk Reduction: Implementation of the new solution will reduce risk to the State (e.g., by replacing Outdated technology that is difficult to support, improving data or access security, etc. Compliance: The new solution meets a previously unmet State or Federal compliance requirement. UFECYCLE INFORMATION Solution Lifecycle Costs (total of all costs over lifecycle) Fiscal Project Costs Project Costs Project Costs Project Costs Funding Source for Operating Costs Project Costs Project Costs State %: 0.00 Non-State %: 0.00 State %: 0.00 Non-State %: 0.00 State %: 0.00 Non-State %: 0.00 Non-S	Agency	Transportation	Department	1/06/2016								
Progress BUSINESS VALUE TO BE ACHIEVED	Description	comprehensive software system (the "System") that includes central Advanced Transportation Management System software, a regional Traveler Information System (TIS) and a "Data Fusion Hub" for the primary purpose of consolidation of ATMS and TIS data. The System shall be a state-of-the-art system that meets NHDOT, VTrans and MaineDOT specific requirements for functionality, security, and interoperability with other systems. VTrans will enter into a MOMA with NHDOT for their portion of the										
BUSINESS VALUE TO BE ACHIEVED Cost Savings: Over the lifecycle of the new solution, the total costs will be less than the current solution. Customer Service Improvement: Implementation of the new solution will result in a new or improved Customer service or services. Risk Reduction: Implementation of the new solution will reduce risk to the State (e.g., by replacing Outdated technology that is difficult to support, improving data or access security, etc. □ Compliance: The new solution meets a previously unmet State or Federal compliance requirement. LIFECYCLE INFORMATION Solution Lifecycle Costs (total of all costs over lifecycle) Fiscal Project Costs Funding Source for Project Costs Funding Source for Operating Costs Fy16 \$0.00 State %: 0.00 Non-State %: 0.00 Non-State %: 0.00 State %: 0.00 Non-State %: 0.00 FY17 \$0.00 State %: 0.00 Non-State %: 0.00 Non-State %: 0.00 State %: 0.00 Non-State %: 0.00 State %: 0.00 Non-State %: 0.00 State %: 0.00 Non-State %:	Project	Execution		•	been in	26						
☑ Customer Service Improvement: Implementation of the new solution will result in a new or improved Customer service or services. ☑ Risk Reduction: Implementation of the new solution will reduce risk to the State (e.g., by replacing Outdated technology that is difficult to support, improving data or access security, etc. ☐ Compliance: The new solution meets a previously unmet State or Federal compliance requirement. LIFECYCLE INFORMATION Solution Lifecycle in Yrs. ESTIMATED 5 YEAR COSTS (FY16-20) Fiscal Year Project Costs Funding Source for Project Costs Operating Costs Funding Source for Operating Costs FY16 \$0.00 \$125,882.71 State %: 20.00 Non-State %: 80.00 FY17 \$0.00 \$109,382.04 Non-State %: 80.00 FY18 \$0.00 \$125,882.71 State %: 20.00 Non-State %: 80.00 FY18 \$0.00 \$109,382.04 Non-State %: 80.00 Non-State %: 80.00 FY19 \$0.00 \$125,882.71 State %: 20.00 Non-State %: 80.00 Non-		NESS VALUE TO BE ACH										
Solution 20	Custome Custome Risk Red Outdated Complian	er Service Improvemer er service or services. luction: Implementation d technology that is dif nce: The new solution	nt: Implementation of on of the new solution ficult to support, impr	the new solution will not will reduce risk to the coving data or access se	esult in a new o State (e.g., by recurity, etc.	r improved eplacing						
Section Sect	Solution	YCLE INFORMATION										
Fiscal Project Costs Funding Source for Project Costs State %: 0.00 State %: 0.00 Non-State	Lifecycle in Yrs.	20		s (total of all costs ove		\$2,236,987.81						
Year Project Costs Operating Costs Operating Costs FY16 \$0.00 \$125,882.71 </th <th>ESTIM</th> <th>MATED 5 YEAR COSTS (</th> <th>FY16-20)</th> <th></th> <th></th> <th></th>	ESTIM	MATED 5 YEAR COSTS (FY16-20)									
Solid Soli		Project Costs	Project Costs	Operatir	g Costs	Operating Costs						
Non-State %: 0.00 State %: 0.00 State %: 20.00 Non-State %: 80.00 State %: 20.00 Non-State %: 80.00 State %: 20.00 Non-State %: 80.00 Non-	FY16	\$0.00	Non-State %: 0.00	\$125,8	82.71	Non-State %: 80.00						
Solution	FY17	\$0.00	Non-State %: 0.00	\$109,3	82.04	Non-State %: 80.00						
FY19 \$0.00 Non-State %: 0.00 \$109,382.04 Non-State %: 80.00 State %: 0.00 \$0.00 PROJECT PERFORMANCE TREND Percentage of Time the Project has been Green 100% Percentage of Time the Project has been Yellow 0% Percentage of Time the Project has been Red 0% Project Performance Indicator as of this report date Green Green	FY18	\$0.00	Non-State %: 0.00	\$109,3	82.04	Non-State %: 80.00						
FY20 \$0.00 Non-State %: 0.00 \$109,382.04 Non-State %: 80.00 PROJECT PERFORMANCE TREND Percentage of Time the Project has been Green 100% Percentage of Time the Project has been Yellow 0% Percentage of Time the Project has been Red 0% Project Performance Indicator as of this report date Green	FY19	\$0.00	\$0.00 \$109,382.04 Non-State %: 80.00									
Percentage of Time the Project has been Green100%Percentage of Time the Project has been Yellow0%Percentage of Time the Project has been Red0%Project Performance Indicator as of this report dateGreen	FY20	\$0.00		\$109,3	82.04							
Percentage of Time the Project has been Yellow Percentage of Time the Project has been Red O% Project Performance Indicator as of this report date Green												
Percentage of Time the Project has been Red O% Project Performance Indicator as of this report date Green												
Project Performance Indicator as of this report date Green		<u> </u>										
		<u> </u>		to.								
INDEPENDENT REVIEW REPORT ON EPMO WEBSITE? Yes			· · · · · · · · · · · · · · · · · · ·			Yes						

THE PROJECT											
Project Name	AOT Business Proce	AOT Business Process Management System (BPMS)									
Agency	Transportation	Department	Operations Division	Report Date	1/06/2	016					
			(AOT)								
Description	(SaaS) Business Pro	cess Managem	ncept, this project is to ent System (BPMS) for a portunities. The vendor	managing busine							
Project Phase	Project Phase Execution Number of Months Project has been in Progress 12										

LIFECYCLE INFORMATION

- ☑ **Cost Savings**: Over the lifecycle of the new solution, the total costs will be less than the current solution.
- ☑ **Customer Service Improvement**: Implementation of the new solution will result in a new or improved Customer service or services.
- ☑ **Risk Reduction**: Implementation of the new solution will reduce risk to the State (e.g., by replacing Outdated technology that is difficult to support, improving data or access security, etc.
- ☐ **Compliance**: The new solution meets a previously unmet State or Federal compliance requirement.

Solution	Lifecycle in Yrs.	20 Lifecy	cle Costs (total of all costs over lifecycl	e) \$1,912,025.00					
	ESTIMATED 5 YEAR COSTS (FY16-20)								
Fiscal Year	Project Costs	Funding So Project	(Inerating Costs	Funding Source for Operating Costs					
FY16	\$467,000.00	State %: 19.0 Non-State %:	S78.000.00	State %: 19.00 Non-State %: 81.00					
FY17	\$0.00	State %: 0.00 Non-State %:	S78.000.00	State %: 19.00 Non-State %: 81.00					
FY18	\$0.00	State %: Non-State %:	\$78,000.00	State %: 19.00 Non-State %: 81.00					
FY19	\$0.00	State %: 0.00 Non-State %:		State %: 19.00 Non-State %: 81.00					
FY20	\$0.00	State %: 0.00 Non-State %:	<u> </u>	State %: 19.00 Non-State %: 81.00					

PROJECT PERFORMANCE TREND	
Percentage of Time the Project has been Green	100%
Percentage of Time the Project has been Yellow	0%
Percentage of Time the Project has been Red	0%
Project Performance Indicator as of this report date	Green
INDEPENDENT REVIEW REPORT ON EPMO WEBSITE?	Yes

THE PROJ	IECT									
Project Name	AOT VTrans Crash Reporting Tool									
Agency	Transportation	Department	Policy &	Report Date	1/06/2016					
			Planning							
			(AOT)							
	•	•	•	•	enforcement (state, county,					
	and local agencies), the	•	, ,							
		•		•	/A and NHTSA requires that					
		•	, , ,	•	ne analysis. This project was					
		•			gress towards an improved					
Description			•	•	f this project has qualified					
	Vermont (all State agend	•		•						
	funding thru NHTSA, nar	mely Section 40	08. (Other agencies ben	efitting included	the Department of Public					
	Safety and the Vermont Department of Health.)									
Project Phase	Execution	Number	of Months Project has	been in	85					
		Progress	3							

- ☑ **Cost Savings**: Over the lifecycle of the new solution, the total costs will be less than the current solution.
- ☑ **Customer Service Improvement**: Implementation of the new solution will result in a new or improved Customer service or services.
- ☑ **Risk Reduction**: Implementation of the new solution will reduce risk to the State (e.g., by replacing Outdated technology that is difficult to support, improving data or access security, etc.


Outdated technology that is difficult to support, improving data or access security, etc.								
☑ Compliance: The new solution meets a previously unmet State or Federal compliance requirement.								
LIFECYCLE INFORMATION								
Solution Lifecycle in	olution ifecycle in Yrs. Lifecycle Costs (total of all costs over lifecycle) \$2				\$2,	282,657.00		
ESTI	MATED 5 YEAR COSTS	(FY16-20)						
Fiscal Year	Project Costs	Funding Source for Project Costs	Operating Co	osts		nding Source for Operating Costs		
FY16	\$0.00	State %: 0.00 Non-State %: 0.00	\$412,000.0	00		%: 10.00 ate %: 90.00		
FY17	\$0.00	State %: 0.00 Non-State %: 0.00	\$443,000.00		State %: 10.00 Non-State %: 90.00			
FY18	\$0.00	State %: Non-State %: 0.00	\$443,000.0	00	State %: 10.00 Non-State %: 90.00			
FY19	\$0.00	State %: 0.00 Non-State %: 0.00	\$443,000.0	00		%: 10.00 ate %: 90.00		
FY20	\$0.00	State %: 0.00 Non-State %: 0.00	\$443,000.0	00		%: 10.00 ate %: 90.00		
PRO	JECT PERFORMANCE 1	REND						
Perc	entage of Time the Pro	oject has been Green				100%		
	Percentage of Time the Project has been Yellow 0%							
	entage of Time the Pro	•				0%		
-	Project Performance Indicator as of this report date Green							
IN	INDEPENDENT REVIEW REPORT ON EPMO WEBSITE?							

THE PROJECT Project Name DMV Cashiering System Replacement										
Project Na	me DMV Cashieri	ng Syste	em Replacemei	nt						
Agency	Transportation	Transportation Department Department of Motor Vehicles 1/06/201								
Description	To replace the custom developed point of sale system with a Commercial Off-The-Shelf (COTS) cashiering system. Description									
Project Pha	ase Explora	ation	Number	of Months Project ha	s been in Progres	SS	Not Started			
BUSINESS V	VALUE TO BE ACHIE	VED								
☐ Cost Sav	vings: Over the lifed	ycle of t	he new solutio	n, the total costs will b	oe less than the c	urrent	solution.			
☑ Custom	er Service Improven	nent : Ir	nplementation	of the new solution w	ill result in a new	or imp	proved			
Custom	er service or service	s.								
☑ Risk Red	duction: Implement	ation of	the new soluti	on will reduce risk to t	he State (e.g., by	replac	ing			
Outdate	ed technology that is	difficul	t to support, in	proving data or acces	s security, etc.					
☐ Complia	nce: The new soluti	on mee	ts a previously	unmet State or Federa	al compliance req	uireme	ent.			
LIFECYCLE	INFORMATION									
Solution Li	fecycle in	_	Life and a Cost	· /total of all costs and	ou life avele)		¢2.750.000.00			
Yrs.		5	Litecycle Cost	s (total of all costs ove	er litecycle)		\$2,750,000.00			
ESTIMATE	D 5 YEAR COSTS (FY)	L6-20)								
Fiscal Year	Project Costs		nding Source fo Project Costs	or Operati	ng Costs	F	Funding Source for Operating Costs			
			%: 0.00	40		State	: %: 0.00			
FY16	\$0.00	Non-S	State %: 0.00	\$0	.00	Non-	State %: 0.00			
	64 750 000 00	State	%: 100.00	60		State	%: 0.00			
FY17	\$1,750,000.00	Non-S	State %: 0.00	\$0	.00	Non-	State %: 0.00			
	¢0.00	State	%:	6200	000 00	State	e %: 100.00			
FY18	\$0.00	Non-S	State %: 0.00	\$200,0	000.00	Non-	State %: 0.00			
	\$0.00	State	%: 0.00	\$200	000 00	State	e %: 100.00			
FY19	30.00	Non-9	State %: 0.00	\$200,0	000.00	Non-	State %: 0.00			
	¢0.00	State	%: 0.00	6200	000 00	State	e %: 0.00			
FY20	\$0.00 \$0.00 \$200,000.00 State %: 0.00 Non-State %: 0.00									
PROJECT PE	ERFORMANCE TREN	D								
Percentage of Time the Project has been Green N/A										
Percentage of Time the Project has been Yellow N/A										
Percentage	Percentage of Time the Project has been Red N/A									
Project Performance Indicator as of this report date N/A										
INDEPENDENT REVIEW REPORT ON EPMO WEBSITE? No										

	PROJECT						
Project Na	me DMV Credent	ialing Issuing Se	ervices Repla	acement			
Agency	Transportatio	n Depar		partment of tor Vehicles	Report Date	1	1/13/2016
Go out to bid for a system and the services related to the production and shipment of							f credentials.
Description	n						
Project Ph	ase Explor		Number of M Progress	Ionths Project has	been in		Not Started
BUS	INESS VALUE TO BE A						
	avings: Over the lifecy ner Service Improvemener service or services. Eduction: Implementat	ent : Implement	ation of the	new solution will r	esult in a new or	rimprov	
	ed technology that is o					. 0	
	ance: The new solution		•	_	•	ement.	
	CYCLE INFORMATION	•	<u>'</u>				
Solution		Lifecyc	cle Costs (to	tal of all costs ove	r	Ċ4.	200 000 00
ifecycle in	n Yrs.	lifecyc	:le)			\$1,0	000,000.00
ESTI	IMATED 5 YEAR COSTS	(FY16-20)					
Fiscal Year	Project Costs	Funding So		Operatin	og Costs	Fui	nding Source for
		Project	Costs	Operatii	ig Costs	0	perating Costs
	40.00	State %: 0.00				State %	perating Costs
Y16	\$0.00	State %: 0.00 Non-State %:	0.00	\$0.		State % Non-St	perating Costs 3: 0.00 ate %: 0.00
		State %: 0.00 Non-State %: State %: 0.00) : 0.00)	\$0.	00	State % Non-St State %	perating Costs 6: 0.00 ate %: 0.00
	\$0.00 \$500,000.00	State %: 0.00 Non-State %: State %: 0.00 Non-State %:) : 0.00) : 100.00		00	State % Non-St State % Non-St	perating Costs 6: 0.00 ate %: 0.00 6: 0.00 ate %: 0.00
-Y17		State %: 0.00 Non-State %: State %: 0.00 Non-State %: State %: 0.00	: 0.00 : 100.00	\$0.	00	State % Non-St State % Non-St State %	perating Costs 6: 0.00 ate %: 0.00 6: 0.00 ate %: 0.00
-Y17	\$500,000.00	State %: 0.00 Non-State %: 0.00 Non-State %: 0.00 Non-State %: 0.00 Non-State %: 0.00	0.00 0 : 100.00 0 : 100.00	\$0.0 \$0.0	00	State % Non-St State % Non-St State % Non-St	perating Costs 6: 0.00 ate %: 0.00 6: 0.00 ate %: 0.00 6: 0.00 ate %: 0.00
FY17 FY18	\$500,000.00	State %: 0.00 Non-State %: State %: 0.00 Non-State %: State %: 0.00 Non-State %: State %: 0.00	: 0.00 : 100.00 : 100.00 : 100.00	\$0.0 \$0.0	00	State % Non-St State % Non-St State % Non-St State %	perating Costs 6: 0.00 ate %: 0.00 6: 0.00 ate %: 0.00 6: 0.00 ate %: 0.00
FY16 FY17 FY18 FY19	\$500,000.00 \$500,000.00 \$0.00	State %: 0.00 Non-State %:	: 0.00 : 100.00 : 100.00 : 100.00	\$0.0 \$0.0 \$0.0 \$0.0	00 00 00 00	State % Non-St State % Non-St State % Non-St State % Non-St	perating Costs 6: 0.00 ate %: 0.00 6: 0.00 ate %: 0.00 ate %: 0.00 ate %: 0.00 ate %: 0.00
:Y17 :Y18 :Y19	\$500,000.00 \$500,000.00	State %: 0.00 Non-State %: State %: 0.00	: 0.00 : 100.00 : 100.00 : 100.00	\$0.0 \$0.0 \$0.0	00 00 00 00	State % Non-St State % Non-St State % Non-St State % Non-St State % State %	perating Costs 6: 0.00 ate %: 0.00 ate %: 0.00 6: 0.00 ate %: 0.00 6: 0.00 ate %: 0.00
:Y17 :Y18 :Y19 :Y20	\$500,000.00 \$500,000.00 \$0.00 \$0.00	State %: 0.00 Non-State %:	: 0.00 : 100.00 : 100.00 : 100.00	\$0.0 \$0.0 \$0.0 \$0.0	00 00 00 00	State % Non-St State % Non-St State % Non-St State % Non-St State % State %	perating Costs 6: 0.00 ate %: 0.00 6: 0.00 ate %: 0.00 ate %: 0.00 ate %: 0.00 ate %: 0.00
FY17 FY18 FY19 FY20 PRO	\$500,000.00 \$500,000.00 \$0.00 \$0.00	State %: 0.00 Non-State %: State %: 0.00	0 : 0.00 0 : 100.00 0 : 100.00 0 : 0.00 0 : 0.00	\$0.0 \$0.0 \$0.0 \$0.0	00 00 00 00	State % Non-St State % Non-St State % Non-St State % Non-St State % State %	perating Costs 6: 0.00 ate %: 0.00 ate %: 0.00 6: 0.00 ate %: 0.00
FY17 FY18 FY19 FY20 PRO	\$500,000.00 \$500,000.00 \$0.00 \$0.00 JECT PERFORMANCE centage of Time the Pro-	State %: 0.00 Non-State %:	0 : 0.00 1 : 100.00 1 : 100.00 1 : 100.00 1 : 0.00 1 : 0.00	\$0.0 \$0.0 \$0.0 \$0.0	00 00 00 00	State % Non-St State % Non-St State % Non-St State % Non-St State % State %	perating Costs 6: 0.00 ate %: 0.00 ate %: 0.00 6: 0.00 ate %: 0.00 ate %: 0.00 ate %: 0.00 ate %: 0.00
FY17 FY18 FY19 FY20 PRO Pero	\$500,000.00 \$500,000.00 \$0.00 \$0.00	State %: 0.00 Non-State %: State %: 0.00 Opject has been Goject has been Yellow	0 : 0.00 1 : 100.00 1 : 100.00 1 : 100.00 2 : 0.00 3 : 0.00	\$0.0 \$0.0 \$0.0 \$0.0	00 00 00 00	State % Non-St State % Non-St State % Non-St State % Non-St State % State %	perating Costs 6: 0.00 ate %: 0.00 ate %: 0.00 6: 0.00 ate %: 0.00
EY17 EY18 EY19 EY20 PRO Perc	\$500,000.00 \$500,000.00 \$0.00 \$0.00 SOLUTION OF THE PROPERTY	State %: 0.00 Non-State %: 5tate %: 0.00 Non-State %: 5tate %: 0.00 Non-State %: 0.00 Non-State %: 0.00 pject has been % oject has been % oject has been R	: 0.00 :: 100.00 :: 100.00 :: 100.00 :: 0.00 :: 0.00	\$0.0 \$0.0 \$0.0 \$0.0	00 00 00 00	State % Non-St State % Non-St State % Non-St State % Non-St State % State %	perating Costs 6: 0.00 ate %: 0.00 6: 0.00 ate %: 0.00 ate %: 0.00 ate %: 0.00 ate %: 0.00 ate %: 0.00

THE	PROJECT							
Project	DMV Electronic C	Oversize Perm	nitting Svs	tem				
Name								
Agency	Transportation	Depa	artment	Department of Motor Vehicles	Repo	ort Date	-	1/13/2016
	Purchase a system	n that allows	for the or	lline submission and	issuance	of oversi	ze vehicle	e permits.
Description	1							
Project	Exploration	า	Number	of Months Project h	as been	in		Not Started
Phase			Progress					
BUSI	INESS VALUE TO BE AC	HIEVED						
☐ Cost Sa	vings: Over the lifecyc	le of the new	solution,	the total costs will b	e less tha	an the cur	rent solu	tion.
	ner Service Improveme	e nt : Impleme	ntation of	the new solution wi	ill result i	n a new c	r improv	ed
Custom	er service or services.							
☐ Risk Red	duction: Implementati	ion of the nev	v solution	will reduce risk to the	ne State (e.g., by re	eplacing	
Outdate	ed technology that is di	ifficult to sup _l	port, impr	oving data or access	security	, etc.		
☐ Complia	nce: The new solution	meets a prev	iously un	met State or Federal	complia	nce requi	rement.	
LIFE	CYCLE INFORMATION							
Solution		Lifoc	vela Cost	s (total of all costs o	vor			
Lifecycle in	5	lifec	-	s (total of all costs o	vei		\$1,	780,000.00
Yrs.			yciej					
ESTI	MATED 5 YEAR COSTS	(FY16-20)						
Fiscal		Funding	Source fo	or _			Funding Source for	
Year	Project Costs	_	ct Costs	Opera	ting Cost	:S		perating Costs
		State %: 0.0	00				State %	6: 0.00
Y16	\$0.00	Non-State 9	%: 0.00	*	0.00		Non-St	ate %: 0.00
	\$0.00	State %: 0.0	00		0.00		State %	6: 0.00
Y17	ŞU.UU	Non-State S	%: 0.00	3	0.00		Non-St	ate %: 0.00
	\$1,500,000.00	State %: 40	.00		0.00		State %	6: 0.00
FY18	Ş1,300,000.00	Non-State 9	%: 60.00	7	0.00		Non-St	ate %: 0.00
F)/4 0	\$0.00	State %: 0.0	00	\$1.40	0,000.00		State %	6: 40.00
FY19	-	Non-State 9		714 (,,,,,,,,,,,,,,,,,,,,,,,,,,,,,,,,,,,,,,,		+	ate %: 60.00
FV20	\$0.00	State %: 0.0		\$1/1	0,000.00			6: 40.00
FY20	-	Non-State S	%: 0.00	Ţ14(Non-St	ate %: 60.00
	JECT PERFORMANCE T							
	entage of Time the Pro	•						N/A
	entage of Time the Pro	<u>, </u>						N/A
	entage of Time the Pro	•						N/A
	ect Performance Indica							N/A
INI	DEPENDENT REVIEW R	EPORT ON EF	MO WER	SITE?				No

Secretary of State's Office Reports



THE PROJECT									
Project Name	SOS Elections Administration								
Agency	Secretary of State	Department	Secretary of State	Report Date	1/06/2016				
Description	related software app and secure elections voter registration ch	olications. The posterior data for the cite data for the cite data for the cite data for the cite discosue. The cite discosue.	orimary purpose for the tizens of Vermont. The se ballot tracking; electi se new Campaign Finan	elections systen application syste ion management ce module went	live this summer.				
Project Phase	Execution	Number	of Months Project has	been in Progres	s 12				

- ☑ **Cost Savings**: Over the lifecycle of the new solution, the total costs will be less than the current solution.
- ☑ Customer Service Improvement: Implementation of the new solution will result in a new or improved Customer service or services.
- ☑ **Risk Reduction**: Implementation of the new solution will reduce risk to the State (e.g., by replacing Outdated technology that is difficult to support, improving data or access security, etc.
- ☑ **Compliance**: The new solution meets a previously unmet State or Federal compliance requirement.

Non-State %: 0.00

Non-State %: 0.00

State %: 0.00

LIFECYCLE INFORMATION						
Solution Lifecycle in Yrs.	10	Lifecycle Costs (total of all costs over lifecycle)	\$3,334,409.00			

ESTIMA	TED 5 YEAR COSTS (FY1	.6-20)		
Fiscal Year	Project Costs	Funding Source for Project Costs	Operating Costs	Funding Source for Operating Costs
		State %: 34.00	\$70,326.00	State %: 30.00
FY16 \$422,370.00	Non-State %: 66.00	\$70,326.00	Non-State %: 70.00	
	¢102.7F6.00	State %: 100.00	¢101 226 00	State %: 30.00
FY17	\$102,756.00	Non-State %: 0.00	\$101,326.00	Non-State %: 70.00
	State %:		\$99,683.00	State %: 30.00
FY18	\$0.00	Non-State %: 0.00	\$99,683.00	Non-State %: 70.00
	¢0.00	State %: 0.00	\$00,683,00	State %: 30.00
FY19 \$0.00	Non-State %: 0.00	\$99,683.00	Non-State %: 70.00	

Non-State %: 70.00

Non-State %: 70.00

State %: 30.00

PROJECT PERFORMANCE TREND	
Percentage of Time the Project has been Green	100%
Percentage of Time the Project has been Yellow	0%
Percentage of Time the Project has been Red	0%
Project Performance Indicator as of this report date	Green
INDEPENDENT REVIEW REPORT ON EPMO WEBSITE?	Yes

\$99,683.00

\$0.00

FY20

	JECT							
Project N	Name	SOS Next G	eneratio	n Licensing Pla	tform			
Agency		Secretary of	State	Department	Secretary of State	Report Date	1/06/	/2016
Descripti	ion	goals for this On-l On-l Prov info Prov	s new sy board ne board ne vide regu rmation vide prof	stem are: ew professions of ew professions of ulated professions; ;	easily and efficiently; with a high degree of conals with self-service access ns for licenses.	quality and consis	stency; ired	
Project P	hase	Plan	ning	Number	of Months Project ha	s been in Progre	SS	10
BUSINES	S VALUE	TO BE ACHIE	VED					
Custo Risk F Outda	omer ser Reductio ated tecl	vice or service n: Implemen nnology that i	es. tation o s difficu	f the new soluti It to support, in	of the new solution w ion will reduce risk to t nproving data or acces unmet State or Federa	the State (e.g., by s security, etc.	replac	ing
		MATION	ion mee	ets a previously	uninet State of Federa	ат сотпрпансе гео	ulreine	ent.
Solution Yrs.	Lifecycle	e in	10	Lifecycle Cost	s (total of all costs ove	er lifecycle)	(\$10,307,582.01
ESTIMAT	ED 5 YE	AR COSTS (FY	16-20)					
Fiscal Year	Pro	ject Costs		nding Source fo Project Costs	Operati	ng Costs		unding Source for Operating Costs
FY16	\$79	97,783.00		%: 100.00 State %: 0.00	\$0	0.00		%: 0.00 State %: 0.00
FY17	\$39	98,783.00		%: 100.00 State %: 0.00	\$601,	924.00		%: 100.00 State %: 0.00
FY18		\$0.00	State Non-	%: State %: 0.00	\$601,	924.00		%: 100.00 State %: 0.00
FY19		\$0.00		%: 0.00 State %: 0.00	\$601,	924.00		%: 100.00 State %: 0.00
FY20		\$0.00		%: 0.00 State %: 0.00	\$601,	924.00		%: 100.00 State %: 0.00
PROJECT	PERFOR	RMANCE TREI	_					
		ne the Projec		en Green				100%
D	ogo of Tir	ne the Projec	t has he	on Vallow				0%
Percenta	ige of th	ne the Projec	t Has be	en renow	<u></u>			070
		ne the Projec						0%

No

INDEPENDENT REVIEW REPORT ON EPMO WEBSITE?

Other Executive Branch Reports



THE	PROJECT						
Project Name	DLC Retail and PC	OS Project - I	Phase 2 (Imple	ementation)			
Agency	OTHER Executive Branch	Dep		quor Control epartment	Report Date	1	/06/2016
Description	functionality in D Enforcement sub	LC's obsolete system), as v	e COBOL-based well as all cash	l at DLC's central off d "Sequoia" system (registers. This prote vill involve significan	except for the Eects against cata	Education strophic	n, Licensing, and system failure,
Project Phase	Execution	on		Months Project has	been in		36
	INESS VALUE TO BE AC	HIEVED	Progress				
Custom Risk Re Outdate Complia	ner Service Improvement or services. duction: Implementated technology that is defined in the solution of the	ion of the ne	ew solution wil	II reduce risk to the : ng data or access se	State (e.g., by re curity, etc.	eplacing	eu
Solution Lifecycle in Yrs.	5	life	ecycle Costs (to cycle)	otal of all costs over		\$4,2	287,966.00
ESTI	MATED 5 YEAR COSTS	(FY16-20)					
Fiscal Year	Project Costs	1	g Source for ect Costs	Operating	g Costs		nding Source for perating Costs
FY16	\$0.00	State %: 0 Non-State		\$200,00	00.00		: 100.00 ate %: 0.00
FY17	\$0.00	State %: 0 Non-State		\$200,00	00.00	Non-Sta	: 100.00 ate %: 0.00
FY18	\$0.00	State %: Non-State		\$200,00	00.00	Non-Sta	: 100.00 ate %: 0.00
FY19	\$0.00	State %: 0 Non-State		\$200,00	00.00		: 100.00 ate %: 0.00
FY20	\$0.00	State %: 0 Non-State		\$200,00	00.00		: 100.00 ate %: 0.00
PRO	JECT PERFORMANCE T	REND					
	entage of Time the Pro	,					75%
	entage of Time the Pro						6%
	entage of Time the Pro						19%
Proje	ect Performance Indica	itor as of this	report date				Red

Yes

INDEPENDENT REVIEW REPORT ON EPMO WEBSITE?

THE PROJECT Project										
Project										
Name	DOL Worker Com	pensation Modernizat	tion							
Agency	OTHER Executive Branch	Department	Labor Department	Report Date	1/13/2016					
Description	Replace the current legacy system with a web based system that consolidates multiple data bases currently in use and allows the receipt and retainage of electronic data which the current system cannot handle. The claims management will allow individual claim detail entry and look-up, basic trend report production, and ad hoc queries. The information will be shared throughout our organization for insurance program cost allocation, loss prevention, and effective claim management. The State is looking for a "one-system" solution that encompasses claims management, incident reporting, medical bill review, medical case management, integrated document management and workflow, and loss prevention/risk management for Workers' Compensation, Automobile Liability, and General Liability Insurance.									
Project	Initiatin	g Number	of Months Project has	been in	8					
Phase		Progress	S							
BUSINESS VA	ALUE TO BE ACHIEVE	D								
Customer Risk Redu Outdated	service or services. uction: Implementatitechnology that is di	ion of the new solutior fficult to support, impl	f the new solution will not will reduce risk to the roving data or access seen met State or Federal co	State (e.g., by reecurity, etc.	placing					
LIFECYCLE IN	FORMATION									
Solution Lifecycle in Yrs.	20	Lifecycle Costs (total of all costs over								
	Yrs. lifecycle)									
	5 YEAR COSTS (FY16-				\$1,596,530.00					
Fiscal Year	FYEAR COSTS (FY16-		or Operatir	ng Costs	\$1,596,530.00 Funding Source for Operating Costs					
1 10 0011		20) Funding Source for	So.		Funding Source for Operating Costs State %: 0.00 Non-State %: 0.00					
Year	Project Costs	Funding Source for Project Costs State %: 0.00 Non-State %: 100.00 State %: 0.00 Non-State %: 0.00	So.	00	Funding Source for Operating Costs State %: 0.00 Non-State %: 0.00 State %: 0.00 Non-State %: 100.00					
Year FY16	Project Costs \$951,000.00	Funding Source for Project Costs State %: 0.00 Non-State %: 100.00 State %: 0.00 Non-State %: 0.00 State %: 0.00 Non-State %: 0.00	\$0.	00.00	Funding Source for Operating Costs State %: 0.00 Non-State %: 0.00 State %: 0.00 Non-State %: 100.00 State %: 0.00 Non-State %: 100.00					
Year FY16 FY17	\$951,000.00 \$0.00	Funding Source for Project Costs State %: 0.00 Non-State %: 100.00 State %: 0.00 Non-State %: 0.00 State %: 0.00	\$0. \$29,60	00.00	Funding Source for Operating Costs State %: 0.00 Non-State %: 0.00 State %: 0.00 Non-State %: 100.00 State %: 0.00					
Year FY16 FY17 FY18	\$951,000.00 \$0.00 \$0.00	Funding Source for Project Costs State %: 0.00 Non-State %: 100.00 State %: 0.00 Non-State %: 0.00 State %: 0.00 State %: 0.00 State %: 0.00 State %: 0.00	\$0. \$29,60 \$29,60	00.00	Funding Source for Operating Costs State %: 0.00 Non-State %: 0.00 State %: 0.00 Non-State %: 100.00 State %: 0.00 Non-State %: 100.00 State %: 0.00					
Year FY16 FY17 FY18 FY19 FY20	\$951,000.00 \$0.00 \$0.00 \$0.00	Funding Source for Project Costs State %: 0.00 Non-State %: 100.00 State %: 0.00 Non-State %: 0.00 State %: 0.00 Non-State %: 0.00 State %: 0.00	\$0. \$29,66 \$29,66 \$29,66	00.00	Funding Source for Operating Costs State %: 0.00 Non-State %: 0.00 State %: 0.00 Non-State %: 100.00 State %: 0.00					
FY16 FY17 FY18 FY19 FY20 PROJECT PER Percentage 0	\$951,000.00 \$0.00 \$0.00 \$0.00 \$0.00	Funding Source for Project Costs State %: 0.00 Non-State %: 100.00 State %: 0.00 Non-State %: 0.00 Non-State %: 0.00 State %: 0.00 Non-State %: 0.00 Non-State %: 0.00 Non-State %: 0.00 State %: 0.00 Non-State %: 0.00 State %: 0.00	\$0. \$29,66 \$29,66 \$29,66	00.00	Funding Source for Operating Costs State %: 0.00 Non-State %: 0.00 State %: 0.00 Non-State %: 100.00 State %: 0.00 Non-State %: 100.00 State %: 0.00 Non-State %: 100.00 State %: 100.00 State %: 0.00 Non-State %: 100.00					
FY16 FY17 FY18 FY19 FY20 PROJECT PER Percentage o	\$951,000.00 \$0.00 \$0.00 \$0.00 \$0.00 \$formance trend of Time the Project had filled the Proj	Funding Source for Project Costs State %: 0.00 Non-State %: 100.00 State %: 0.00 Non-State %: 0.00 Non-State %: 0.00 State %: 0.00 Non-State %: 0.00 Non-State %: 0.00 State %: 0.00 Non-State %: 0.00 State %: 0.00	\$0. \$29,66 \$29,66 \$29,66	00.00	Funding Source for Operating Costs State %: 0.00 Non-State %: 0.00 State %: 0.00 Non-State %: 100.00 State %: 0.00 State %: 0.00					
FY16 FY17 FY18 FY19 FY20 PROJECT PER Percentage of Percent	\$951,000.00 \$0.00 \$0.00 \$0.00 \$0.00	Funding Source for Project Costs State %: 0.00 Non-State %: 100.00 State %: 0.00 Non-State %: 0.00 State %: 0.00 Non-State %: 0.00 State %: 0.00 Non-State %: 0.00 Non-State %: 0.00 State %: 0.00 Non-State %: 0.00 State %: 0.00 Non-State %: 0.00	\$0. \$29,66 \$29,66 \$29,66	00.00	Funding Source for Operating Costs State %: 0.00 Non-State %: 0.00 State %: 0.00 Non-State %: 100.00 State %: 0.00 Non-State %: 100.00 State %: 0.00 Non-State %: 100.00 State %: 100.00 State %: 0.00 Non-State %: 100.00					

No

INDEPENDENT REVIEW REPORT ON EPMO WEBSITE?

THE PROJECT								
Project Name	DOL Unemployment Insurance Modernization Consortium							
Agency	OTHER Executive	Department	Labor Department	Report Date	1/06/2016			
	Branch							
Description	runs on legacy hardy by the technology of and state program re collaboration with M UI benefits/tax/appe Using the developed a UI Modernization s multi-tenant UI syste	vare and softwa that era relative equirements. In laryland and W eals system. Red requirements, system. The Ver em that utilizes	erre. The system was write to the demands place of the demands place of the development development was partnered mont/Idaho/Iowa constants.	itten in the 1980s ed on the system s issue VDOL soug velopment of req t completed in 20 d with Idaho and sortium approach sets, developmen	lowa on the development of is to develop of a flexible			
Project Phase	Planning	Number	of Months Project has	been in Progress	27			

- ☑ **Cost Savings**: Over the lifecycle of the new solution, the total costs will be less than the current solution.
- ☑ **Customer Service Improvement**: Implementation of the new solution will result in a new or improved Customer service or services.
- Risk Reduction: Implementation of the new solution will reduce risk to the State (e.g., by replacing Outdated technology that is difficult to support, improving data or access security, etc.
- ☑ **Compliance**: The new solution meets a previously unmet State or Federal compliance requirement.

Fiscal	Project Cost	s Fu	nding Source for	Operating Costs	Funding Source for
ESTIMAT	TED 5 YEAR COST	S (FY16-20)			
Solution Lifecycle in Yrs. 20 Lifecycle Costs (total of all costs				al of all costs over lifecycle)	\$29,464,199.00
LIFECYCI	LE INFORMATION				
	mance. The new	3010tion met	ets a previously utility	et State of Tederal compliance rec	full efficit.

Fiscal Year	Project Costs	Funding Source for Project Costs	Operating Costs	Funding Source for Operating Costs
	4	State %: 0.00	\$932,530.00	State %: 0.00
FY16	\$3,596,199.60	Non-State %: 100.00	\$952,550.00	Non-State %: 100.00
	\$3,596,199.60	State %: 0.00	\$932,530.00	State %: 0.00
FY17	\$3,330,133.00	Non-State %: 100.00	\$952,550.00	Non-State %: 100.00
	\$3,596,199.60	State %:	\$932,530.00	State %: 0.00
FY18	\$3,330,133.00	Non-State %: 100.00	\$952,550.00	Non-State %: 100.00
	\$0.00	State %: 0.00	\$932,530.00	State %: 0.00
FY19	ŞU.UU	Non-State %: 100.00	\$952,550.00	Non-State %: 100.00
	\$0.00	State %: 0.00	\$932,530.00	State %: 0.00
FY20	ŞU.UU	Non-State %: 0.00	3332,330.00	Non-State %: 100.00

PROJECT PERFORMANCE TREND	
Percentage of Time the Project has been Green	78%
Percentage of Time the Project has been Yellow	11%
Percentage of Time the Project has been Red	11%
Project Performance Indicator as of this report date	Yellow
INDEPENDENT REVIEW REPORT ON EPMO WEBSITE?	No

THE PROJECT							
Project Name	DPS e-Ticket project						
Agency	OTHER Executive Branch	Department	Public Safety	Report Date	1/06/2016		
	Vermont eTicket is a system and set of processes that designed to replace the current manual paper process of issuing citations. It is an automated citation process, producing the Vermont Civil Violation Complaint (VCVC) and warning citations in an electronic format that can then be transmitted electronically from the patrol car to the courts. A portable printer produces a copy of the citation for the defendant. After a traffic stop, the citation data is transmitted electronically through the VJISS broker to the VT Office of the Courts and can later be accessed by law enforcement and court users statewide.						
Description	The Vermont eTicket Project seeks to improve the efficiency and data quality of the traffic citation process. Capturing and transmitting citation data electronically and running reports real-time eliminates paper, greatly improves the accuracy of records and will lessen and eventually eliminate the need for duplicate entry into Police, Court and Department of Motor Vehicle computer systems. It also greatly enhances the safety of the Vermont officers and citizens. Vermont has chosen TraCS and Valcour as its software solution and TEG/Crosswind/SEARCH as its implementation partners.						
Project Phase	Planning	Number	of Months Project has	been in Progres	s 11		

LIFECYCLE INFORMATION

- ☐ **Cost Savings**: Over the lifecycle of the new solution, the total costs will be less than the current solution.
- ☑ **Customer Service Improvement**: Implementation of the new solution will result in a new or improved Customer service or services.
- **Risk Reduction**: Implementation of the new solution will reduce risk to the State (e.g., by replacing Outdated technology that is difficult to support, improving data or access security, etc.
- ☑ Compliance: The new solution meets a previously unmet State or Federal compliance requirement.

Solution Lifecycle in Yrs.		10 Lifecycle Costs (total of all costs over lifecycle		\$3,767,451.00				
ESTIMATED 5 YEAR COSTS (FY16-20)								
Fiscal Year	Project Costs	Funding Source for Project Costs	Operating Costs	Funding Source for Operating Costs				
		State %: 0.00	\$0.00	State %: 0.00				
FY16	\$437,561.00	00 Non-State %: 100.00 \$0.00		Non-State %: 0.00				
	\$562,647.00 State %: 0.00 \$0.00	¢0.00	State %: 0.00					
FY17		Non-State %: 100.00	\$0.00	Non-State %: 0.00				
	ć0.00	State %:	ć22 884 00	State %: 100.00				
FY18	\$0.00	Non-State %: 0.00	\$22,884.00	Non-State %: 0.00				
	ć0.00	State %: 0.00	Ć24 004 00	State %: 100.00				
FY19	\$0.00	Non-State %: 0.00 \$34,884.00		Non-State %: 0.00				
	State %: 0.00	A24.004.00	State %: 100.00					
FY20	\$0.00	Non-State %: 0.00	\$34,884.00	Non-State %: 0.00				

PROJECT PERFORMANCE TREND	
Percentage of Time the Project has been Green	82%
Percentage of Time the Project has been Yellow	18%
Percentage of Time the Project has been Red	0%
Project Performance Indicator as of this report date	Yellow
INDEPENDENT REVIEW REPORT ON EPMO WEBSITE?	Yes

THE PROJECT									
Project Name	e911 Replacement								
Agency	OTHER	OTHER Department Enhanced 911 Report Date 1/06/2016							
	Executive		Board						
	Branch								
Description	The existing e911 system contract is set to expired in the middle of 2015. They are going out to RFP as the existing vendor has not imlemented all of the functionality that the board would like.								
Project Phase	Closing	Number	of Months Project has	been in Progres	11				

- ☐ **Cost Savings**: Over the lifecycle of the new solution, the total costs will be less than the current solution.
- ☑ **Customer Service Improvement**: Implementation of the new solution will result in a new or improved Customer service or services.
- **Risk Reduction**: Implementation of the new solution will reduce risk to the State (e.g., by replacing Outdated technology that is difficult to support, improving data or access security, etc.
- ☑ **Compliance**: The new solution meets a previously unmet State or Federal compliance requirement.

LIFECYCLE INFORMATION					
Solution Lifecycle in Yrs.	5	Lifecycle Costs (total of all costs over lifecycle)	\$11,664,260.00		

ESTIMATED 5 YEAR COSTS (FY16-20)

Fiscal Year	Project Costs	Funding Source for Project Costs	Operating Costs	Funding Source for Operating Costs
		State %: 100.00	¢1.054.953.00	State %: 100.00
FY16	\$2,070,000.00	Non-State %: 0.00	\$1,954,852.00	Non-State %: 0.00
	ć0.00	State %: 0.00	Ć1 054 853 00	State %: 100.00
FY17 \$0.00	Non-State %: 0.00	\$1,954,852.00	Non-State %: 0.00	
	ć0.00	State %:	¢4 004 052 00	State %: 100.00
FY18	FY18 \$0.00	Non-State %: 0.00	\$1,894,852.00	Non-State %: 0.00
	State %: 0.00	State %: 0.00	¢1 904 953 00	State %: 100.00
FY19 \$0.00	Non-State %: 0.00	\$1,894,852.00	Non-State %: 0.00	
	40.00	State %: 0.00	¢4 004 053 00	State %: 100.00
FY20	\$0.00	Non-State %: 0.00	\$1,894,852.00	Non-State %: 0.00

PROJECT PERFORMANCE TREND	
Percentage of Time the Project has been Green	100%
Percentage of Time the Project has been Yellow	0%
Percentage of Time the Project has been Red	0%
Project Performance Indicator as of this report date	Green
INDEPENDENT REVIEW REPORT ON EPMO WEBSITE?	Yes

THE PRO	DIFCT								
Project N		PSB Case Ma	anager	ment (Sustain)					
Agency		OTHER Exec Branch		Department	Public Service Department	Report Date	1/06	/2016	
Descript	The Public Service Department (PSD) and Public Service Board (PSB) plan to implement an electronic case management system that integrates: (a) electronic filing of documents; (b) management of electronic documents; (c) automated workflows; and (d) electronic case management tools. PSB's system will also include public access to documents and case information via the PSB's website.								
Project F	Phase	Execu	tion	Number	of Months Project h	as been in Progres	SS	24	
Custo Risk I Outd	omer service Reduction: ated techno	e or services. Implementa plogy that is	tion of	the new soluti t to support, im	of the new solution on will reduce risk to	the State (e.g., by ss security, etc.	replac	cing	
	LE INFORM		n mee	is a previously	unmet State or Feder	al compliance req	uirem	ent.	
Solution Yrs.	Lifecycle ir		5 20)	Lifecycle Cost	s (total of all costs ov	ver lifecycle)		\$2,334,768.12	
Fiscal Year		ct Costs	Fur	nding Source fo Project Costs	Operation of the Control of the Cont	ting Costs		Funding Source for Operating Costs	
FY16	\$674,	263.79		%: 100.00 State %: 0.00	\$27,	413.00		e %: 100.00 -State %: 0.00	
FY17	\$0	0.00		%: 0.00 State %: 0.00	\$301	,775.14		e %: 100.00 -State %: 0.00	
FY18	\$0	0.00	State Non-S	%: State %: 0.00	\$306	,688.34		nte %: 100.00 n-State %: 0.00	
FY19	\$0	\$0.00 State %: 0.00 \$312 221.00						te %: 100.00 n-State %: 0.00	
FY20	\$0	\$0.00 State %: 0.00 Non-State %: 0.00			\$317	,978.63	State %: 100.00 Non-State %: 0.00		
PROJECT	Γ PERFORM	IANCE TRENE							
Percenta	age of Time	the Project l	nas bee	en Green				88%	
Percentage of Time the Project has been Yellow 12%									
		the Project h						0%	
				s report date				Green	
INDED	ENDENT RE	VIEW REPOR	RT ON I	EPMO WEBSITE	?			No	

The End

Contact Information:

Department of Information & Innovation Enterprise Project Management Office (EPMO) <u>DII.epmo@vermont.gov</u>

EPMO Director: Martha Haley Martha.haley@vermont.gov